DocumentReporting Format - IntroductionVersion1.14Year2024

### CONFIDENTIALITY CLAUSE

This document is the property of Financial Intelligence Unit - India under Project FINnet 2.0. All ideas and information contained within the document is the intellectual property of FIU-IND. These documents are not for general distribution and are meant for use solely by the person/persons to whom it is specifically issued to. Copying or unauthorized distribution of these documents, in any form or means including electronic, mechanical, photocopying or otherwise is illegal.

DOCUMENT CONTROL

Document Version Control Note			
Name of the Document	Reporting Formats - Introduction		
Document Version Number	1.14		
Effective Date	18-Jun-2024		
Approved By	FIU-IND		
This Revision Supersedes	1.13		
Document Classification	Restricted		
Distribution List	FIU-IND / Managed Service Provider for FINnet 2.0 / Reporting Entities as identified by FIU-IND		
Access Level	Read Only		

### Version Control Chart

Version	Date	Remarks
1.0	04-May-2021	Initial Version
1.1	10-Jun-2021	Updated reporting format for TS4, TS6, TS7, TS8, TS9, TS10, TS11, TS12
1.2	20-Sept-2021	<ol> <li>Mandate rules changed in all transaction formats.</li> <li>Bulk reporting formats added for MTSS and Depositories</li> <li>Removed the NTR Format (NT1) and replaced with Procedure points.</li> <li>GT1 format rewritten.</li> <li>GoS format – Definition of "Last 12 months" changed for cumulative transaction details.</li> <li>Changed Entity Profile and Identifier sections in KC2</li> </ol>
1.3	03-Dec-2021	Change in multiple sections
1.4	01-Jul-2022	Change in multiple sections
1.5	01-Sept-2022	Change in multiple sections
1.6	22-Nov-2022	Change in multiple sections
1.7	30-Nov-2022	Change in multiple sections
1.8	19-Dec-2022	<ol> <li>In TS11- Updated Merchant address, renamed TXN ID</li> <li>From Bank NTR- removed MTSS</li> <li>Added TS4 in DOP</li> <li>In TS4- renamed Date and Time</li> <li>In Account details- added Frozen and reason of frozen</li> <li>In CB1-Updated description of OBO ID and OBO Name.</li> </ol>
1.9	12-May-2023	Added Reporting Formats for Real Estate
1.10	25-May-2023	Added Reporting Formats for Dealer in Precious Metals and Stones, Virtual Digital Assets Service Provider
1.11	30-May-2023	Updated Reporting Formats for Dealer in Precious Metals and Stones, Updated Secondary address in KCS1 for all applicable RE
1.12	26-June-2023	Updated Reporting Formats for Virtual Digital Assets Service Provider
1.13	05-April-2024	Updated address field in KC5 and KC6. Updated Transaction type in TS11 Updated Transaction Type ID in TC4 Updated Transaction type in TS7
1.14	18-Jun-2024	New field added in GT1 – Transaction Type Two new fields to be added in KC1 and KC2 to handle legacy accounts opened prior to 2016 - Other Identifier Name, Other Identifier Number KC2 - SEBI ID added to list of Company identifiers TS11 – New field added for 'Other Transaction Type' TS10 – 'Customer Mobile Number' made non-mandatory

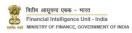


#### Contents

1	Ove	rview	11
	1.1	Introduction to FINnet 2.0	11
	1.2	Introduction to the new reporting mechanisms	11
	1.3	Objectives of the New Reporting Formats	12
	1.4	How to use the New Reporting Formats	13
2	Guio	le to the new Reporting Formats	14
	2.1	Navigating the new reporting formats	14
	2.2	Reporting Formats for Banks	22
	2.2.2	1 KYC Formats	22
	2.2.2	2 Transaction Formats	50
	2.2.3	3 Grounds of Suspicion (GS1)	75
	2.3	Reporting Formats for Insurance Companies	78
	2.3.2	1 KYC Formats	78
	2.3.2	2 Transaction Formats 1	.06
	2.3.3	3 Grounds of Suspicion (GS1) 1	.21
	2.4	Reporting Formats for Mutual Funds1	24
	2.4.2	1 KYC Formats 1	.24
	2.4.2	2 Transaction Formats 1	.52
	2.4.3	Grounds of Suspicion (GS1) 1	.63
	2.5	Reporting Formats for Brokerage Firms 1	66
	2.5.2	1 KYC formats 1	.66
	2.5.2	2 Transaction Formats 1	.95
	2.5.3	3 Grounds of Suspicion (GS1) 1	.97
	2.6	Reporting Formats for Exchange Houses	01
	2.6.2	1 KYC Formats	01
	2.6.2	2 Transaction Format (TS8) 2	28
	2.6.3	3 Grounds of Suspicion (GS1) 2	30
	2.7	Reporting Formats for Depositories 2	33
	2.7.2	1 KYC formats 2	33
	2.7.2	2 Transaction format (TS9) 2	61
	2.7.3	Bulk reporting format (TS9 – B) 2	62
	2.7.4	4 Grounds of Suspicion (GS1) 2	66
	2.8	Reporting Formats for Payment Aggregators and Payment Gateways 2	69



2.8.1	KYC Formats	269
2.8.2	Transaction Formats	297
2.8.3	Grounds of Suspicion (GS1)	
2.9 Re	porting Formats for Property Registrar	
2.9.1	Combined KYC and Transaction Profile (PT1)	
2.10 Re	porting Format for Money Transfer Services	
2.10.1	Combined KYC and Transaction profile (MT1)	
2.10.2	Combined KYC and Transaction Bulk Reporting Format (MT2)	
2.10.3	Grounds of Suspicion (GS1)	
2.11 Re	porting Format for Card Service Operators	
2.11.1	Combined KYC and Transaction Profile (TS11)	
2.11.2	Grounds of Suspicion (GS1)	
2.12 Re	porting Formats for Casinos	
2.12.1	KYC Formats	
2.12.2	Transaction Formats	
2.12.3	Grounds of Suspicion (GS1)	357
2.13 Re	porting Formats for FI/NBFC/Others	
2.13.1	KYC Formats	
2.13.2	Transaction Formats	
2.13.3	Grounds of Suspicion (GS1)	
2.14 Re	porting Formats for Department of Posts	
2.14.1	KYC Formats	
2.14.2	Transaction Formats	
2.14.3	Grounds of Suspicion (GS1)	475
2.15 Re	porting Formats for Real Estate	
2.15.1	KYC Formats	
2.15.2	Transaction Formats	500
Counterfe	it Instrument	502
2.15.3	Grounds of Suspicion (GS1)	503
2.16 Re	porting Formats for Dealer in Precious Metals and Stones	506
2.16.1	KYC Formats	506
2.16.2	Transaction Formats	515
2.16.3	Grounds of Suspicion (GS1)	516
2.17 Re	oorting Formats for Virtual Digital Assets Service Provider	



2.17.1	KYC Formats	518
2.17.2	Transaction Formats	534
2.17.3	Grounds of Suspicion (GS1)	536

# List of Tables

Table 1: Report Codification	14
Table 2: KYC profile - individuals (KC1)	22
Table 3: KYC Profile - Non-Individual (KC2)	34
Table 4: KYC Profile - Individual Non-customers	42
Table 5: KYC profile - Non-Individual Non-Customers	46
Table 6: Cash at ATM (TC1)	51
Table 7: Cash at Branch (TC2)	52
Table 8: NEFT/RTGS Payment (TS1)	53
Table 9: IMPS Payment (TS2)	54
Table 10: UPI payment (TS3)	56
Table 11: Cross Border Wire transfer (CB1)	58
Table 12: Counterfeit Currency Transaction (CC1)	66
Table 13: NTR reporting procedure	68
Table 14: General Transaction reporting format (GT1)	69
Table 15: Card service operators (TS11)	70
Table 16: Wallet Payment (TS6)	
Table 17: Transaction format – Brokerage Firms (TS7)	74
Table 18: Grounds of Suspicion - KYC (GS1)	75
Table 19: Grounds of Suspicion - Transactions (GS1)	76
Table 20: Grounds of Suspicion - Account Details (GS1)	
Table 21: Grounds of Suspicion - Fund Flow (GS1)	77
Table 22: Grounds of Suspicion - Tagging (GS1)	
Table 23: Grounds of Suspicion: Queries, Attachment and Narration (GS1)	
Table 24: KYC profile - individuals (KC3)	78
Table 25: KYC Profile - Entities (KC4)	89
Table 26: KYC profile - Individual Non-customers	97
Table 27: KYC profile - Non-individual Non-customers	. 102
Table 28: Transaction Formats – Insurance (TS4)	
Table 29: General Transaction Format (GT1)	
Table 30: Counterfeit Currency Transaction (CC1	. 109
Table 31: Cross Border Wire transfer (CB1)	. 111
Table 32: Cash at Branch (TC2)	. 120
Table 33: Grounds of Suspicion - KYC (GS1)	
Table 34: Grounds of Suspicion - Transactions (GS1)	. 122
Table 35: Grounds of Suspicion - Account Details (GS1)	. 122
Table 36: Grounds of Suspicion - Fund Flow (GS1)	
Table 37: Grounds of Suspicion - Tagging (GS1)	. 123



Table 20. Crown do of Swanioian, Owanica, Attackment and Narration (CC1)	124
Table 38: Grounds of Suspicion: Queries, Attachment and Narration (GS1)	
Table 39: KYC profile - individuals (KC3)         Table 40: KYC Profile - Entities (KC4)	
Table 40: KYC Profile - Entities (KC4)       Table 41: KYC profile - Individual Non-customers	
Table 41: KYC profile - Individual Non-customers	
Table 43: Transaction Formats - Mutual Funds (TS5)	
Table 44: General Transaction Formats - Mutual Funds (155)	
Table 45: Cross Border Wire transfer (CB1)	
Table 46: Grounds of Suspicion - KYC (GS1)	
Table 47: Grounds of Suspicion - Transactions (GS1)	
Table 48: Grounds of Suspicion - Account Details (GS1)	
Table 49: Grounds of Suspicion - Fund Flow (GS1)	
Table 50: Grounds of Suspicion - Tagging (GS1)	
Table 51: Grounds of Suspicion: Queries, Attachment and Narration (GS1)	
Table 52: KYC profile - individuals (KC1)	
Table 53: KYC Profile - Non-Individual (KC2)	
Table 54: KYC profile - Individual Non-customers	
Table 55: KYC profile - Non-individual Non-customers	
Table 56: Transaction format – Brokerage Firms (TS7	
Table 57: Transaction Formats - Brokerages (TS9	
Table 58: Grounds of Suspicion - KYC (GS1)	
Table 59: Grounds of Suspicion - Transactions (GS1)	
Table 60: Grounds of Suspicion - Account Details (GS1)	
Table 61: Grounds of Suspicion - Fund Flow (GS1)	
Table 62: Grounds of Suspicion - Tagging (GS1)	
Table 63: Grounds of Suspicion: Queries, Attachment and Narration (GS1)	
Table 64: KYC profile - individuals (KC1)	
Table 65: KYC Profile - Non-Individual (KC2)	
Table 66: KYC profile - Individual Non-customers	
Table 67: KYC profile - Non-individual Non-customers	
Table 68: Transaction formats - exchange houses (TS8)	
Table 69: Grounds of Suspicion - KYC (GS1)	
Table 70: Grounds of Suspicion - Transactions (GS1)	
Table 71: Grounds of Suspicion - Account Details (GS1)	
Table 72: Grounds of Suspicion - Fund Flow (GS1)	
Table 73: Grounds of Suspicion - Tagging (GS1)	
Table 74: Grounds of Suspicion: Queries, Attachment and Narration (GS1)	
Table 75: KYC profile - individuals (KC1)	
Table 76: KYC Profile - Non-Individual (KC2)	
Table 77: KYC profile - Individual Non-customers	
Table 78: KYC profile - Non-individual Non-customers	
Table 79: Transaction Formats - Depositories (TS9)	
Table 80: Depositories Bulk Reporting Format (TS9 - B)	
Table 81: Grounds of Suspicion - KYC (GS1)	
Table 82: Grounds of Suspicion - Transactions (GS1)	
Table 83: Grounds of Suspicion - Account Details (GS1)	



Table 84: Grounds of Suspicion - Fund Flow (GS1)	
Table 85: Grounds of Suspicion - Tagging (GS1)	. 268
Table 86: Grounds of Suspicion: Queries, Attachment and Narration (GS1)	. 268
Table 87: KYC profile - individuals (KC1)	. 269
Table 88: KYC Profile - Non-Individual (KC2)	. 281
Table 89: KYC profile - Individual Non-customers	. 289
Table 90: KYC profile - Non-individual Non-customers	. 293
Table 91: UPI Payment (TS3)	. 297
Table 92: Wallet Payment (TS6)	. 299
Table 93: Cross Border Wire transfer (CB1)	. 300
Table 94: General Transaction Format (GT1)	. 308
Table 95: Grounds of Suspicion - KYC (GS1)	. 310
Table 96: Grounds of Suspicion - Transactions (GS1)	. 310
Table 97: Grounds of Suspicion - Account Details (GS1)	. 311
Table 98: Grounds of Suspicion - Fund Flow (GS1)	. 312
Table 99: Grounds of Suspicion - Tagging (GS1)	. 312
Table 100: Grounds of Suspicion: Queries, Attachment and Narration (GS1)	. 312
Table 101: Property transaction reporting format (PT1)	. 313
Table 102: MTSS reporting formats (MT1)	. 321
Table 103: MTSS Bulk reporting Format (MT2)	. 332
Table 104: Grounds of Suspicion - KYC (GS1)	. 338
Table 105: Grounds of Suspicion - Transactions (GS1)	. 339
Table 106: Grounds of Suspicion - Fund Flow (GS1)	. 339
Table 107: Grounds of Suspicion - Tagging (GS1)	. 339
Table 108: Grounds of Suspicion: Queries, Attachment and Narration (GS1)	. 340
Table 109: Card service operators (TS11)	. 341
Table 110: Grounds of Suspicion - KYC (GS1)	. 344
Table 111: Grounds of Suspicion - Transactions (GS1)	. 344
Table 112: Grounds of Suspicion - Fund Flow (GS1)	. 345
Table 113: Grounds of Suspicion - Tagging (GS1)	. 345
Table 114: Grounds of Suspicion: Queries, Attachment and Narration (GS1)	. 346
Table 115: KYC profile - Individual Non-customers	. 346
Table 116: KYC profile - Non-individual Non-customers	. 351
Table 117: STR - Casinos (TS12)	. 355
Table 118: Combines KYC and Transaction Profile - CTR (TC3)	. 356
Table 119: Combined KYC and Transaction Profile - CBWTR (CB2)	. 356
Table 120: Grounds of Suspicion - KYC (GS1)	. 357
Table 121: Grounds of Suspicion - Transactions (GS1)	. 358
Table 122: Grounds of Suspicion - Fund Flow (GS1)	. 358
Table 123: Grounds of Suspicion - Tagging (GS1)	. 359
Table 124: Grounds of Suspicion: Queries, Attachment and Narration (GS1)	. 359
Table 125: KYC profile - individuals (KC1)	. 360
Table 126: KYC Profile - Non-Individual (KC2)	. 371
Table 127: KYC profile - Individual Non-customers	. 379
Table 128: KYC profile - Non-individual Non-customers	. 384
Table 129: Transaction Formats – NBFC (TS10)	. 388



Table 130: General Transaction Format (GT1)	. 389
Table 131: Cash at Branch (TC2)	. 391
Table 132: Grounds of Suspicion - KYC (GS1)	. 392
Table 133: Grounds of Suspicion - Transactions (GS1)	. 392
Table 134: Grounds of Suspicion - Transactions (GS1)	. 393
Table 135: Grounds of Suspicion - Fund Flow (GS1)	. 394
Table 136: Grounds of Suspicion - Tagging (GS1)	
Table 137: Grounds of Suspicion: Queries, Attachment and Narration (GS1)	. 394
Table 138: KYC profile - individuals (KC1)	. 395
Table 139: KYC Profile - Non-Individual (KC2)	. 407
Table 140: KYC profile - individuals (KC3)	. 415
Table 141: KYC Profile - Entities (KC4)	. 425
Table 142: KYC Profile - Individual Non-customers	. 433
Table 143: KYC profile - Non-Individual Non-Customers	. 438
Table 144: Cash at ATM (TC1)	. 442
Table 145: Cash at Branch (TC2)	. 443
Table 146: NEFT/RTGS Payment (TS1)	. 444
Table 147: IMPS Payment (TS2)	. 445
Table 148: UPI payment (TS3)	. 447
Table 149: Cross Border Wire transfer (CB1)	. 449
Table 150: Counterfeit Currency Transaction (CC1)	. 458
Table 151: Wallet Payment (TS6)	. 460
Table 152: NTR reporting procedure	. 460
Table 153: General Transaction reporting format (GT1)	. 461
Table 154: MTSS reporting formats (MT1)	. 462
Table 155: Transaction Formats – Insurance (TS4)	. 473
Table 156: Grounds of Suspicion - KYC (GS1)	. 475
Table 157: Grounds of Suspicion - Transactions (GS1)	. 476
Table 158: Grounds of Suspicion - Account Details (GS1)	. 476
Table 159: Grounds of Suspicion - Policy Profile (GS1)	. 477
Table 160: Grounds of Suspicion - Fund Flow (GS1)	. 478
Table 161: Grounds of Suspicion - Tagging (GS1)	. 478
Table 162: Grounds of Suspicion: Queries, Attachment and Narration (GS1)	. 478
Table 163: KYC Profile – Individuals (KC5)	. 479
Table 164: KYC Profile – Non-Individual (KC6)	. 486
Table 165: KYC Profile - Individual Non-customers (KCS1)	. 491
Table 166: KYC profile - Non-Individual Non-Customers (KCS2)	. 496
Table 167: Real Estate Cash Transaction (TC4)	. 501
Table 168: Real Estate Counterfeit Transaction (CC2)	. 501
Table 169: Grounds of Suspicion - KYC (GS1)	. 503
Table 170: Grounds of Suspicion - Transactions (GS1)	
Table 171: Property Profile	. 504
Table 172: Grounds of Suspicion - Fund Flow (GS1)	
Table 173: Grounds of Suspicion - Tagging (GS1)	
Table 174: Grounds of Suspicion: Queries, Attachment and Narration (GS1)	. 505
Table 175: KYC Profile - Individual Non-customers (KCS1)	. 506



Table 176: KYC profile - Non-Individual Non-Customers (KCS2)	. 511
Table 177: Suspicious Dealer in Precious Metals and Stones Transaction (TS15)	. 515
Table 178: Grounds of Suspicion - KYC (GS1)	. 516
Table 179: Grounds of Suspicion - Transactions (GS1)	. 517
Table 180: Grounds of Suspicion - Fund Flow (GS1)	. 517
Table 181: Grounds of Suspicion - Tagging (GS1)	. 517
Table 182: Grounds of Suspicion: Queries, Attachment and Narration (GS1)	. 518
Table 183: KYC Profile – Individuals (KC7)	. 518
Table 184: KYC Profile – Non-Individual (KC8)	. 521
Table 185: KYC Profile - Individual Non-customers (KCS1)	. 525
Table 186: KYC profile - Non-Individual Non-Customers (KCS2)	. 530
Table 187: Suspicious Virtual Digital Assets Service Provider Transaction (TS14)	. 534
Table 188: Grounds of Suspicion - KYC (GS1)	. 536
Table 189: Grounds of Suspicion - Transactions (GS1)	. 537
Table 190: Grounds of Suspicion - Account Details (GS1)	. 537
Table 191: Grounds of Suspicion - Fund Flow (GS1)	. 538
Table 192: Grounds of Suspicion - Tagging (GS1)	. 538
Table 193: Grounds of Suspicion: Queries, Attachment and Narration (GS1)	. 539



#### 1 Overview

This section provides an overview of the FINnet 2.0 system being designed and implemented by Financial Intelligence Unit, Government of India (FIU-IND). It also provides an overview of the new reporting formats for reporting entities being planned by FIU-IND.

### 1.1 Introduction to FINnet 2.0

Project FINnet 2.0 envisions to streamline and redefine the process of collection, processing, and dissemination of data for the purpose of effectively generating meaningful intelligence to curb money laundering and terrorist financing activities and enforce the provisions of PMLA in India. This is a project of national importance and aims to strengthen the financial security architecture of India. The mission statement of FINnet 2.0 is to provide quality financial intelligence for safeguarding the financial system from the abuses of money laundering, terrorism financing, and other economic offenses.

FINnet 2.0 is being implemented as a set of three systems to ensure that the data ingested and processed by the three is isolated and immune to security threats as much as possible and all data is secure. The systems are listed below -

- 1. FINGate Collection and pre-processing system
- 2. FINCore Processing and analysis system
- 3. FINex Dissemination system

All reporting entities (REs) are migrated to the FINGate 2.0 reporting formats which have been revamped to meet the evolving transaction types and to ease the load of compliance on the REs. FIU-IND has taken further measures such as provision of multiple mechanisms for submitting reports, mobile app for REs, learning management system, and a unified helpdesk to assist REs.

This document provides an overview of the new reporting formats for FINGate 2.0. Other areas shall be covered in the detailed user manual to be circulated to reporting entities (REs).

### 1.2 Introduction to the new reporting mechanisms

There are three reporting mechanisms planned in FINnet 2.0. These mechanisms are launched as part of the FINGate 2.0 portal. The detailed features and functionalities are documented separately in their respective user manuals. Their broad overview has been provided below for reference.

### Mechanism 1: Interactive web-based reporting

- This mechanism is recommended for Reporting Entities that have low volume reporting.
- This mechanism would consist of user friendly, context sensitive web-based forms.
- The forms would have built-in form and field level validations.

### Mechanism 2: Bulk report preparation app

- There would be a completely revamped application given to reporting entities to help them in preparing, validating, and submitting reports. This would be a replacement to the existing report generation and validation utility.
- The application would be modular that would allow for certain modules to be offline and not Internet facing. If the RE so wishes, modules where their customer data is being loaded can be stored in an offline mode.



- The application would have the ability to debug and validate reports at the form and field levels.
- The RE would have the ability to encrypt and digitally sign (using DSC or Aadhaar e-Sign) the report through the application itself.
- There would be an interactive interface to help correct / resubmit rejected transactions.
- RE system would generate multiple files (in CSV/JSON as per a predefined format) covering KYC, Transactions and GoS. The same will be uploaded in the RE app to generate and submit all necessary reports.
- The system will allow additional manual data entry/editing by the RE user.

### Mechanism 3: API based reporting.

- Those reporting entities that would prefer to use their own systems for reporting may use the API based reporting mechanism.
- In this mechanism, the reports would be transmitted to the FIU in near real-time and automated mode with minimal manual intervention.
- The APIs would be exposed by FINGate and would be configured in the Reporting Entity's systems.
- The form and field level validations are expected to be done by the RE's systems as these cannot be checked in real time in an API mode.
- All rules, including logical, business rules along with form and field level validations would be run at one go and the consolidated error report would be made available for the RE.
- 1.3 Objectives of the New Reporting Formats

Learning from the experience of stakeholders of FINnet 1.0 and the various interactions with Reporting Entities over the past many years, the following are the objectives that are identified to be achieved in FINnet 2.0.

**Ease of reporting** – Report Data has been segregated into Master data and Transaction data. Branch and ATM details are considered as master data and will be ingested in bulk or incremental mode prior to report submission. The format will also have an intuitive language-based interface instead of complicated codes.

**The new format is in three parts** – The new consolidated format will have three parts: (a) KYC profile (b) Transaction details and (c) Ground of suspicion. The 'Ground of Suspicion' is applicable only for STRs. The KYC profile will be different for customer-based reports and non-customer-based reports.

To facilitate the filling up of forms, REs will be able to extract their data in pre-defined bulk files (CSV, XLS or JSON formats). These pre-defined formats shall be designed to facilitate ease of data extraction, ease of filing and ease of information correction at a future date by REs.

The KYC and Transaction formats have been combined for certain RE types including MTSS, Card System Operators and for all property transactions.

**Account Details** – Along with a common KYC profile, there would also be Account Details that would capture details of different accounts held by the customer. This Account Details would differ based on the RE category. As an example, a banking Account Details would be different from an insurance policy account.

**Standardized Transaction formats** – FINnet 2.0 will have standardised transaction formats to get the same set of fields from every Reporting Entity that is reporting that transaction. The reporting formats allow for multiple transactions to be reported and multiple types of transactions. For each type of transaction, the format will be standardised. Such a format may differ across RE categories but will be the same within a RE

category. For example, an STR to be reported by a Bank may be in a different format than STR reported by an insurance company.

**Configurable mandatory and non-mandatory fields for reporting:** The new reporting paradigm will allow FIU to configure which form fields are mandatory or non-mandatory to be filled by a RE. This can be configured, based on the report quality history of a particular RE or a category of REs. Further, non-mandatory fields can be made mandatory in future, basis the quality of data reported by REs.

Threshold Based Mandatory Fields: Some of the form fields as defined as Threshold Based Mandatory. RE will be able to submit reports with such fields as non-mandatory up to a threshold. This threshold will be configured by FIU. Once the number of reports without data in these fields exceed the threshold, FIU will reject subsequent reports.

**Restructured 'Ground of Suspicion' format** – FINnet 2.0 will have a standardised format to report Ground of Suspicion. Like the KYC profile, the GoS format too will be standardised across all RE categories. The GoS is mandatory only for STRs. The GoS will comprise four parts:

- 1. GoS Tags A standardized dictionary of tags would be provided that would be available for selection by the RE user. Selecting at least one tag is mandatory. The REs would also be provided an option to add their own tags.
- 2. Short Query(ies) Based on the tags selected, there may be a few short queries that the RE would have to answer to help the FIU process the report more efficiently.
- 3. Narration The most important part of the GoS is the free text narration that would be filled by the PO to describe the entire case. The new format will increase the text limit of the narration to 20,000 characters to help the REs narrate the case better.
- 4. Attachments The RE would have the ability to include relevant attachments that would help the FIU process the case better.
- 5. Summary The GoS page would display a consolidated profile history of the entity being reported including their KYC details, the details of the transaction being reported, and their historical transaction trends.

## 1.4 How to use the New Reporting Formats

This section provides an overview of the steps to identify the relevant reporting format for filing a report by a RE under each scenario.

### Step 1: Selection of report to be filed.

- The system would then prompt the RE to select the report to be filed.
- In case of threshold-based reports, RE should select the month and year of the report.
- In case of RE with multiple lines of business, RE should select the line of business applicable for the report.
- The reports applicable for a customer or non-customer depends on the RE Type

### Step 2: Selection of customer or non-customer

- The system would allow the RE to select whether the report is being filed for a customer and / or a non-customer. RE will enter KYC details of Individuals / Non-Individuals for customers and Simplified KYC details of Individuals / Non-Individuals for non-customers. RE will enter account details and the relationship between accounts and persons.



### Step 3: Selection of transaction types and transaction formats

- The system would allow for multiple formats to be chosen to allow the RE to file transactions relevant to the report. For example, a CTR would allow cash-based transaction formats whereas an STR would allow for any transaction format to be filed.

**Note:** Multiple reports (of the same report type) can be filed in bulk in the reporting application (Reporting mechanism 2 described above) when loaded through a bulk (csv or JSON) file. Through this mechanism, all customers would be loaded through a set of bulk customer csv / json / xls, all transactions through bulk transaction files and all GoS (that would contain GoS details) through another bulk STR-GoS file. This would be covered in detail in the respective systems' user manuals.

2 Guide to the new Reporting Formats

This section of the document provides an overview of the reporting formats for different types of reporting entities under different scenarios.

2.1 Navigating the new reporting formats

The table below represents a navigation guide for all REs to identify the relevant reporting formats for their needs and scenario. The representation depicts which reports are expected to be filed by which type of RE, for different type of transactions in case of customer / non-customers.

RE Category	Type of report	Transactions	Format Code
	All Reports	KYC profile (Individual Customers)	KC1
		KYC profile (Non-Individual Customers)	KC2
		Simplified KYC profile (non- mandatory) – Individuals Non- Customers	KCS1
Banks		Simplified KYC profile (non- mandatory) - Non-Individuals Non- Customers	KCS2
		Cash transaction at ATM	TC1
	CTR (For TS11, KYC is not mandatory) CBWTR (For TS11, KYC is not mandatory)	Cash transaction at branch	TC2
		Card transaction	TS11
		Cross border wire transfer beyond specified threshold	CB1
		Card transaction	TS11
	CCR	Counterfeit currency deposited	CC1

Table 1: Report Codification



RE Category	Type of report	Transactions	Format Code
		NPO NEFT/RTGS Transaction	TS1
		NPO IMPS transaction	TS2
		NPO UPI Transaction	TS3
		Cash transaction at ATM	TC1
	NTR	Cash transaction at branch	TC2
		Cross border wire transfer beyond specified threshold	CB1
		Suspicious Wallet transaction	TS6
		General transaction format	GT1
		Suspicious NEFT/RTGS Transaction	TS1
		Suspicious IMPS transaction	TS2
	STR	Suspicious UPI Transaction	TS3
		Cash transaction at ATM	TC1
		Cash transaction at branch	TC2
		Cross border wire transfer beyond specified threshold	CB1
		Suspicious Wallet transaction	TS6
		Brokerage Firms Transaction	TS7
		Depositories Transaction	TS9
		Suspicious card transaction	TS11
		General transaction format	GT1
		GoS profile	GS1
		Insurance KYC Profile (Individuals)	KC3
Insurance	All Reports	Insurance KYC Profile (Non- Individuals)	KC4
insurance		Simplified KYC profile (non- mandatory) – Individuals Non- Customers	KCS1



Simplified XYC profile (non- mandatory) - Non-Individuals Non- CustomersKCS2 CustomersSTRSuspicious Insurance TransactionT54General transaction format GoS profileG51CCRCounterfeit currency depositedCC1CBWTRCross Border Wire Transfer beyond specified thresholdCB1CTRCash transaction at branchTC2Suspicious Insurance TransactionT54General transaction at branchTC2CTRCash transaction formatG11Cash transaction at branchTC2NTRGeneral transaction formatG11Cross Border Wire Transfer beyond specified thresholdCB1NTRCross Border Wire Transfer beyond specified thresholdCB1KYC profile (Individual Customers)KC3KYC profile (Individual Customers)KC3KYC profile (Non-Individual Customers)KC4All ReportsSimplified KYC profile (non- mandatory) - Individuals Non- CustomersKC52STRGeneral transaction formatG11GoS profileG51CB4CustomersSimplified KYC profile (non- mandatory) - Individuals Non- CustomersKC52STRGeneral transaction formatG11GoS profileG51G51CBWTRCross border wire transfer beyond specified thresholdG51CBWTRCross border wire transfer beyond specified thresholdG51CBWTRCross border wire transfer beyond specified thresholdG51CBWTRCross borde	RE Category	Type of report	Transactions	Format Code
Mutual FundsSTRGeneral transaction formatGT1GS profileGS1CCRCounterfeit currency depositedCC1CBWTRCross Border Wire Transfer beyond specified thresholdGB1CTRCash transaction at branchTC2ATRGeneral transaction of thresholdGT1Cash transaction at branchTC2Cross Border Wire Transfer beyond specified thresholdGT1ATRGeneral transaction formatGT1Cross Border Wire Transfer beyond specified thresholdCB1ATRKYC profile (Individual Customers)KC3ATRKYC profile (Individual Customers)KC3ATRSimplified KYC profile (non- 			mandatory) - Non-Individuals Non-	KCS2
Mutual FundsGoS profileGS1CCRCounterfeit currency depositedCC1CBWTRCross Border Wire Transfer beyond specified thresholdCB1CTRCash transaction at branchTC2ATRSuspicious Insurance TransactionTS4ATRGeneral transaction formatGT1Cross Border Wire Transfer beyond specified thresholdCB1ATRCross Border Wire Transfer beyond specified thresholdCB1ATRKYC profile (Individual Customers)KC3ATR PapertsSimplified KYC profile (non-Individual Customers)KC31ATR ReportsSimplified KYC profile (non-Individuals Non- Customers)KC32STRSuspicious Mutual Fund TransactionTS5General transaction formatGT1GOS profileGOS profileGOS profileGS1CBWTRCross border wire transfer beyond specified thresholdGS1			Suspicious Insurance Transaction	TS4
CCRCounterfeit currency depositedCC1CBWTRCross Border Wire Transfer beyond specified thresholdCB1CTRCash transaction at branchTC2ATRSuspicious Insurance TransactionTS4ATRGeneral transaction formatGT1Cross Border Wire Transfer beyond specified thresholdCB1NTRCash transaction at branchTC2Cross Border Wire Transfer beyond specified thresholdCB1ATRKYC profile (Individual Customers)KC3ATRSimplified KYC profile (non- mandatory) - Individuals Non- CustomersKC51ATRSimplified KYC profile (non- mandatory) - Non-Individuals Non- CustomersKC52STRSuspicious Mutual Fund TransactionTS5General transaction formatGT1GOS profileGS1CBWTRCross border wire transfer beyond specified thresholdCB1		STR	General transaction format	GT1
CBWTRCross Border Wire Transfer beyond specified thresholdCB1CTRCash transaction at branchTC2Suspicious Insurance TransactionTS4ATRGeneral transaction formatGT1Cash transaction at branchTC2Cross Border Wire Transfer beyond specified thresholdCB1ATRCash transaction at branchTC2Cross Border Wire Transfer beyond specified thresholdCB1ATRKYC profile (Individual Customers)KC3KYC profile (Non-Individual Customers)KC4All ReportsSimplified KYC profile (non- mandatory) - Individuals Non- CustomersKC51STRGeneral transaction formatGT1GoS profileGS1GS1CBWTRCross border wire transfer beyond specified thresholdCB1			GoS profile	GS1
CBW IRspecified thresholdCB1CTRCash transaction at branchTC2Suspicious Insurance TransactionT54ATRGeneral transaction formatGT1Cash transaction at branchTC2Cross Border Wire Transfer beyond specified thresholdCB1AII ReportsKYC profile (Individual Customers)KC3AII ReportsSimplified KYC profile (non- mandatory) - Individuals Non- CustomersKC51STRGeneral transaction formatGT1CBWTRCross border wire transfer beyond specified thresholdKC51CBWTRCross border wire transfer beyond customersKC51CBWTRCross border wire transfer beyond specified thresholdCB1		CCR	Counterfeit currency deposited	CC1
Mutual FundsSuspicious Insurance TransactionT54NTRGeneral transaction formatGT1Cash transaction at branchTC2Cross Border Wire Transfer beyond specified thresholdCB1KYC profile (Individual Customers)KC3KYC profile (Non-Individual Customers)KC4All ReportsSimplified KYC profile (non- mandatory) - Individuals Non- CustomersKC51STRSuspicious Mutual Fund TransactionT55General transaction formatGT1GOS profileGS1CBWTRCross border wire transfer beyond specified thresholdCB1		CBWTR		CB1
NTRGeneral transaction formatGT1NTRCash transaction at branchTC2Cross Border Wire Transfer beyond specified thresholdCB1NTRKYC profile (Individual Customers)KC3All ReportsSimplified KYC profile (non- mandatory) – Individuals Non- CustomersKC51Simplified KYC profile (non- mandatory) – Non-Individuals Non- CustomersKC52STRSuspicious Mutual Fund TransactionTS5General transaction formatGT1CBWTRCross border wire transfer beyond specified thresholdCB1		CTR	Cash transaction at branch	TC2
NTRCash transaction at branchTC2Cross Border Wire Transfer beyond specified thresholdCB1NRKYC profile (Individual Customers)KC3All ReportsSimplified KYC profile (non- mandatory) - Individuals Non- CustomersKC51Simplified KYC profile (non- mandatory) - Non-Individuals Non- CustomersKC52STRSupicious Mutual Fund TransactionTS5General transaction formatG11GS profileGS1CBWTRCross border wire transfer beyond specified thresholdCB1			Suspicious Insurance Transaction	TS4
Mutual FundsIC2Mutual FundsCross Border Wire Transfer beyond specified thresholdCB1All ReportsKYC profile (Individual Customers)KC3Simplified KYC profile (Non-Individual Customers)KC4Simplified KYC profile (non- mandatory) – Individuals Non- CustomersKC51Simplified KYC profile (non- mandatory) – Non-Individuals Non- CustomersKC52Simplified KYC profile (non- mandatory) – Non-Individuals Non- CustomersKC52CustomersSuspicious Mutual Fund TransactionTS5STRGeneral transaction formatGT1GoS profileGS1CBWTRCross border wire transfer beyond specified thresholdCB1			General transaction format	GT1
Mutual FundsCB1Rutual FundsKC3CB1KC4 profile (Individual Customers)All ReportsSimplified KYC profile (non- mandatory) - Individuals Non- CustomersCB1Simplified KYC profile (non- mandatory) - Individuals Non- CustomersFURDSimplified KYC profile (non- mandatory) - Non-Individuals Non- CustomersFURDSuspicious Mutual Fund TransactionFURDGeneral transaction formatGOS profileGS1CBWTRCross border wire transfer beyond specified threshold		NTR	Cash transaction at branch	TC2
Nutual FundsKC2 All ReportsSimplified KYC profile (non- mandatory) - Individuals Non- CustomersKC31Mutual FundsSimplified KYC profile (non- mandatory) - Non-Individuals Non- CustomersKC52STRSuspicious Mutual Fund TransactionTS5GoS profileGS1CBWTRCross border wire transfer beyond specified thresholdCB1				CB1
Mutual FundsCustomers)KC4Mutual FundsAll ReportsSimplified KYC profile (non- mandatory) - Individuals Non- CustomersKC51Simplified KYC profile (non- mandatory) - Non-Individuals Non- CustomersKC52Simplified KYC profile (non- mandatory) - Non-Individuals Non- CustomersKC51Simplified KYC profile (non- mandatory) - Non-Individuals Non- CustomersKC52Simplified KYC profile (non- mandatory) - Non-Individuals Non- CustomersKC52General transaction formatGT1GoS profileGS1CBWTRCross border wire transfer beyond specified thresholdCB1			KYC profile (Individual Customers)	KC3
All Reportsmandatory) - Individuals Non- CustomersKCS1Mutual FundsSimplified KYC profile (non- mandatory) - Non-Individuals Non- CustomersKCS2Suspicious Mutual Fund TransactionTS5STRGeneral transaction formatGT1GoS profileGS1CBWTRCross border wire transfer beyond specified thresholdCB1		All Reports		KC4
Mutual Fundsmandatory) - Non-Individuals Non- CustomersKCS2Suspicious Mutual Fund TransactionTS5STRGeneral transaction formatGT1GoS profileGS1CBWTRCross border wire transfer beyond specified thresholdCB1			mandatory) – Individuals Non-	KCS1
STR       General transaction format       GT1         GoS profile       GS1         CBWTR       Cross border wire transfer beyond specified threshold       CB1	Mutual Funds		mandatory) - Non-Individuals Non-	KCS2
GoS profile     GS1       CBWTR     Cross border wire transfer beyond specified threshold     CB1			Suspicious Mutual Fund Transaction	TS5
CBWTR CBWTR Cross border wire transfer beyond CB1		STR	General transaction format	GT1
CBWIR specified threshold CB1			GoS profile	GS1
NTR Suspicious Mutual Fund Transaction TS5		CBWTR	· · · · · · · · · · · · · · · · · · ·	CB1
		NTR	Suspicious Mutual Fund Transaction	TS5



RE Category	Type of report	Transactions	Format Code
		Cross Border Wire Transfer beyond specified threshold	CB1
		General transaction format	GT1
		KYC profile (Individual Customers)	KC1
		KYC profile (Non-Individual Customers)	KC2
	All Reports	Simplified KYC profile (non- mandatory) – Individuals Non- Customers	KCS1
Payment Aggregators and Payment Gateways		Simplified KYC profile (non- mandatory) - Non-Individuals Non- Customers	KCS2
, , ,		Suspicious UPI Transaction	TS3
	STR (KYC is non- mandatory)	Suspicious Wallet transaction (Both KYCs required)	TS6
		Cross border wire transfer beyond specified threshold	CB1
		General transaction format	GT1
		GoS profile	GS1
		KYC profile (Individual Customers)	KC1
		KYC profile (Non-Individual Customers)	KC2
	All Reports	Simplified KYC profile (non- mandatory) – Individuals Non- Customers	KCS1
Brokerage Firms		Simplified KYC profile (non- mandatory) - Non-Individuals Non- Customers	KCS2
	NTR	Brokerage Firms STR Format	TS7
	INT IX	Depositories STR Format	TS9
	STR	Brokerage Firms STR Format	TS7
		Depositories STR Format	TS9



RE Category	Type of report	Transactions	Format Code
		GoS profile	GS1
		KYC profile (Individual Customers)	KC1
		KYC profile (Non-Individual Customers)	KC2
Exchange Houses	All Reports	Simplified KYC profile (non- mandatory) – Individuals Non- Customers	KCS1
		Simplified KYC profile (non- mandatory) - Non-Individuals Non- Customers	KCS2
	STR	Exchange House STR Format	TS8
	511	GoS profile	GS1
	All Reports	KYC profile (Individual Customers)	KC1
		KYC profile (Non-Individual Customers)	KC2
		Simplified KYC profile (non- mandatory) – Individuals Non- Customers	KCS1
Depositories		Simplified KYC profile (non- mandatory) - Non-Individuals Non- Customers	KCS2
	STR	Depositories STR Format	TS9
	UTIN .	GoS profile	GS1
	Bulk Data Upload	Depositories Bulk reporting Format	TS9 - B
Property Registrar	PTR	Sale/Purchase of property beyond specified threshold	PT1
	CTR	Suspicious MTSS Transaction	MT1
MTSS	STR	Suspicious MTSS Transaction	MT1
		GoS profile	GS1



RE Category	Type of report	Transactions	Format Code
	Bulk Data Upload	MTSS Bulk reporting format	MT2
	CTR	Suspicious card transaction	TS11
	STR	Suspicious card transaction	TS11
Card System Operators		GoS profile	GS1
Card System Operators	CBWTR	Suspicious card transaction	TS11
	NTR	Suspicious card transaction	TS11
	Bulk Data Upload	Suspicious card transaction	TS11
	All Deviente	Simplified KYC profile (non- mandatory) – Individuals Non- Customers	KCS1
Casinos	All Reports	Simplified KYC profile (non- mandatory) - Non-Individuals Non- Customers	KCS2
	STR	Casino STR format	TS12
		GoS profile	GS1
	CTR	Casino cash transaction format	TC3
	CBWTR	Casino CBWTR Format	CB2
		KYC profile (Individual Customers)	KC1
		KYC profile (Non-Individual Customers)	KC2
	All Reports	Simplified KYC profile (non- mandatory) – Individuals Non- Customers	KCS1
FI/NBFC/Others		Simplified KYC profile (non- mandatory) - Non-Individuals Non- Customers	KCS2
		NBFC STR format	TS10
	STR	General transaction format	GT1
		GoS profile	GS1
	NTR	NBFC STR format	TS10
		Cash transaction at branch	TC2



RE Category	Type of report	Type of report Transactions	
		General transaction format	GT1
	CTR	Cash transaction at branch	TC2
		KYC profile (Individual Customers)	KC1
		KYC profile (Non-Individual Customers)	KC2
		Insurance KYC Profile (Individuals)	KC3
	All Reports	Insurance KYC Profile (Non- Individuals)	KC4
		Simplified KYC profile (non- mandatory) -– Individuals Non- Customers	KCS1
		Simplified KYC profile (non- mandatory) - Non-Individuals Non- Customers	KCS2
	CTR	Cash transaction at ATM	TC1
		Cash transaction at branch	TC2
Department of Posts	CBWTR	Cross border wire transfer beyond specified threshold	CB1
	CCR	Counterfeit currency deposited	CC1
		NPO NEFT/RTGS Transaction	TS1
		NPO IMPS transaction	TS2
		NPO UPI Transaction	TS3
		Cash transaction at ATM	TC1
	NTR	Cash transaction at branch	TC2
		Suspicious Wallet transaction	TS6
		Cross border wire transfer beyond specified threshold	CB1
		General transaction format	GT1
	STR (For MT1 - KC1 and	Suspicious NEFT/RTGS Transaction	TS1
	KC2 are not required)	Suspicious IMPS transaction	TS2



RE Category	Type of report Transactions		Format Code
		Suspicious UPI Transaction	TS3
		Cash transaction at ATM	TC1
		Cash transaction at branch	TC2
		General transaction format	GT1
		Cross border wire transfer beyond specified threshold	CB1
		Suspicious Insurance Transaction	TS4
		Suspicious Wallet transaction	TS6
		Suspicious MTSS Transaction	MT1
		GoS profile	GS1
		KYC profile (Individual Customers)	KC5
		KYC profile (Non-Individual Customers)	KC6
	All Reports	Simplified KYC profile (non- mandatory) — Individuals Non- Customers	KCS1
Real Estate		Simplified KYC profile (non- mandatory) - Non-Individuals Non- Customers	KCS2
	CTR	Real Estate Cash transaction	TC4
	CCR	Real Estate Counterfeit currency	CC2
	STR	Suspicious Real Estate Transaction	TS13
	511	GoS profile	GS1
	All Reports	Simplified KYC profile (non- mandatory) — Individuals Non- Customers	KCS1
Dealer in Precious Metals and Stones		Simplified KYC profile (non- mandatory) - Non-Individuals Non- Customers	KCS2
	STR	Suspicious Dealer in Precious Metals and Stones Transaction	TS15



RE Category	Type of report	Transactions	Format Code
		GoS profile	GS1
		KYC profile (Individual Customers)	KC7
		KYC profile (Non-Individual Customers)	KC8
	All Reports	Simplified KYC profile (non- mandatory) — Individuals Non- Customers	KCS1
Virtual Digital Assets Service Provider		Simplified KYC profile (non- mandatory) - Non-Individuals Non- Customers	KCS2
	NTR	Virtual Digital Assets Service Provider Transaction	TS14
	STR	Virtual Digital Assets Service Provider Transaction	TS14
		GoS profile	GS1

### 2.2 Reporting Formats for Banks

This section covers the reporting formats for banks. As per the codification provided in Table 1, this will be split into multiple formats covering KYC, transaction formats and GoS (for STR reporting).

### 2.2.1 KYC Formats

This section covers the KYC formats, for both customers and non-customers, to be reported by banks.

### 2.2.1.1 KYC Profile – Individuals (KC1)

This table provides the format for reporting the KYC profile of individual customers.

#### Table 2: KYC profile - individuals (KC1)

#	Column Name	Description	Mandatory
	Individual Details		

1.	First name	First name of the account holder	Yes
2.	Middle name	Middle name of the account holder	No



#	Column Name	Description	Mandatory
3.	Last name	Last name of the account holder	No, with declaration stating Last name does not exist
4.	Declaration (If Last name is not available)	Declaration to be provided by RE if Last Name of the account Holder is not available	Yes, if Last name is not available
5.	Gender	Gender of the account holder	Yes
6.	Nationality	Nationality of the account holder	Yes
7.	Name of Father	Account Holder's Father's Name	No
8.	Name of Mother	Account Holder's Mother's Name	No
9.	Spouse/Partner Name	Account Holder's Spouse's/Partner's Name	No
10.	Mobile Number	Mobile number of the account holder	Yes (Threshold)
11.	Alternate Mobile Number	Mobile number of the account holder	No
12.	Telephone Number	Landline Phone Number of the account holder	No
13.	Email ID	E-Mail ID of the account holder	No
14.	Date of Birth	Date of Birth of the account holder	Yes
15.	Primary Address 1	Primary Address 1 as part of primary address.	Yes
16.	Primary Address Locality	Primary Address Locality as part of primary address	Yes
17.	Primary Address Country	Primary Address Country as part of primary address	Yes
		Primary Address Pin Code as part of primary address.	
	Duine ann Aalalas as Dia	Please Note:	
18.	Primary Address Pin Code	Portal:	Yes
		Indian Addresses: The Pin-code will be validated against metadata maintained by FIU and will be available as dropdown.	




#	Column Name	Description	Mandatory
		<b>Non-Indian Addresses:</b> The Pin-code will be a free text field and mandatory field will become non-mandatory.	
		Bulk files:	
		Separate fields are provisioned for Indian and Non-Indian addresses.	
		Primary Address State as part of primary address.	
		Please Note:	
		Portal:	
19.	Primary Address State	Indian Addresses: The State will be validated against metadata maintained by FIU and will be available as dropdown.	Yes
		Non-Indian Addresses: The State will be a free text field and mandatory field will become non-mandatory.	
		Bulk files:	
		Separate fields are provisioned for Indian and Non-Indian addresses.	
		Primary Address District as part of primary address.	
		Please Note:	
		Portal:	
20.	Primary Address District	Indian Addresses: The district will be validated against metadata maintained by FIU and will be available as dropdown.	Yes
		<b>Non-Indian Addresses:</b> The district will be a free text field and mandatory field will become non-mandatory.	
		Bulk files:	
		Separate fields are provisioned for Indian and Non-Indian addresses.	
21.	Primary Address City / Village / Town	Primary Address City / Village / Town as part of primary address.	Yes



#	Column Name	Description	Mandatory
		Please Note:	
		Portal:	
		Indian Addresses: The City / Village / Town will be validated against metadata maintained by FIU and will be available as dropdown.	
		<b>Non-Indian Addresses:</b> The City / Village / Town will be a free text field and mandatory field will become non-mandatory.	
		Bulk files:	
		Separate fields are provisioned for Indian and Non-Indian addresses.	
22.	Secondary Address 1	Secondary Address 1 as part of Secondary address	No
23.	Secondary Address Locality	Secondary Address Locality as part of Secondary address	No
24.	Secondary Address Country	Secondary Address Country as part of Secondary address	No
		Secondary Address Pin Code as part of Secondary address.	
		Please Note:	
		Portal:	
25.	Secondary Address Pin Code	Indian Addresses: The Pin-code will be validated against metadata maintained by FIU and will be available as dropdown.	No
		Non-Indian Addresses: The Pin-code will be a free text field and mandatory field will become non-mandatory.	
		Bulk files:	
		Separate fields are provisioned for Indian and Non-Indian addresses.	
		Secondary Address State as part of	
26.	6. Secondary Address State	Secondary address.	No
		Please Note:	



#	Column Name	Description	Mandatory
		Portal:	
		Indian Addresses: The Pin-code will be validated against metadata maintained by FIU and will be available as dropdown.	
		Non-Indian Addresses: The Pin-code will be a free text field and mandatory field will become non-mandatory.	
		Bulk files:	
		Separate fields are provisioned for Indian and Non-Indian addresses.	
		Secondary Address District as part of Secondary address.	
		Please Note:	
	Secondary Address District	Portal:	
27.		Indian Addresses: The Pin-code will be validated against metadata maintained by FIU and will be available as dropdown.	No
		Non-Indian Addresses: The Pin-code will be a free text field and mandatory field will become non-mandatory.	
		Bulk files:	
		Separate fields are provisioned for Indian and Non-Indian addresses.	
		Secondary Address City / Village / Town as part of Secondary address.	
		Please Note:	
		Portal:	
28.	Secondary Address City / Village / Town	Indian Addresses: The Pin-code will be validated against metadata maintained by FIU and will be available as dropdown.	No
		Non-Indian Addresses: The Pin-code will be a free text field and mandatory field will become non-mandatory.	
		Bulk files:	



#	Column Name	Description	Mandatory
		Separate fields are provisioned for Indian and Non-Indian addresses.	
	Individual Identifiers		
29.	UCIC	Unique Customer Identification Code	Yes
30.	PAN	PAN of the account holder	Yes (Threshold)
31.	Declaration (If PAN is not available)	Declaration to be provided by RE if PAN of the account Holder is not available	Yes, If PAN is not available
32.	PEKRN	PAN Exempt Investor Category Number of the account holder	No
			Yes (Threshold) in case PAN doesn't exist for the customer.
33.	CKYC number	CKYC Number of the account holder	
			No, in case of legacy customers
34.	Declaration (If CKYC is not available)	Declaration to be provided by RE if CKYC Number of the account Holder is not available	Yes, If CKYC is not available
			Mandatory if the customer is NRE/NRO
35.	Passport Number	Passport Number of the account holder	One out of the 6 (Passport/ NREGA card/ Voter ID/ Driver's License/ NPR/ Identity verified using Aadhaar ID) is mandatory in case both PAN and CKYC are not available.
			OVD list is subject to the regulatory body of the concerned RE



#	Column Name	Description	Mandatory
36.	NREGA Card	NREGA Card number of the account holder	One out of the 6 (Passport/ NREGA card/ Voter ID/ Driver's License/ NPR/ Identity verified using Aadhaar ID) is mandatory in case both PAN and CKYC are not available.
			OVD list is subject to the regulatory body of the concerned RE
37.	Voter ID	Voter ID number of the account holder	One out of the 6 (Passport/ NREGA card/ Voter ID/ Driver's License/ NPR/ Identity verified using Aadhaar ID) is mandatory in case both PAN and CKYC are not available.
			OVD list is subject to the regulatory body of the concerned RE
38.	Driver's License Number	Driver's License ID of the account holder	One out of the 6 (Passport/ NREGA card/ Voter ID/ Driver's License/ NPR/ Identity verified using Aadhaar ID) is mandatory in case both PAN and CKYC are not available.
			OVD list is subject to the regulatory body of the concerned RE
39.	NPR	National Population Registry of the account holder	One out of the 6 (Passport/ NREGA card/ Voter ID/ Driver's



#	Column Name	Description	Mandatory
			License/ NPR/ Identity verified using Aadhaar ID) is mandatory in case both PAN and CKYC are not available.
			OVD list is subject to the regulatory body of the concerned RE
40.	Identity verified using Aadhaar ID	Identity verified using Aadhaar ID Flag	One out of the 6 (Passport/ NREGA card/ Voter ID/ Driver's License/ NPR/ Identity verified using Aadhaar ID) is mandatory in case both PAN and CKYC are not available. OVD list is subject to the regulatory body of the concerned RE
41.	Other Identifier Name	If identifier other than PAN / CKYC / Passport/ NREGA card/ Voter ID/ Driver's License/ NPR/ Identity verified using Aadhaar ID is used for KYC, specify the name of the identifier.	If identifier other than PAN / CKYC / Passport/ NREGA card/ Voter ID/ Driver's License/ NPR/ Identity verified using Aadhaar ID is used for KYC.
42.	Other Identifier Number	If identifier other than PAN / CKYC / Passport/ NREGA card/ Voter ID/ Driver's License/ NPR/ Identity verified using Aadhaar ID is used for KYC, specify the number of the identifier.	If identifier other than PAN / CKYC / Passport/ NREGA card/ Voter ID/ Driver's License/ NPR/ Identity verified using Aadhaar ID is used for KYC.
43.	DIN/DPIN	Director ID number in case the individual is a director	No



#	Column Name	Description	Mandatory
	Individual Profile		
44.	Customer Type	Type of individual is the customer. If the customer type is selected as 'Other', RE should provide the other customer type	Yes
45.	Other Customer Type	If the customer type is selected as 'Other', then RE needs to enter in this field.	Yes, If the customer type is selected as 'Other'
46.	Customer ID	Customer ID assigned to customer	Yes
47.	Employer Name	Name of the individual's employer	No
48.	Employer Address 1	Employer Address 1 as part of Address of the employer of the individual	No
49.	Employer Address Locality	Employer Address Locality as part of Address of the employer of the individual	No
50.	Employer Address Country	Employer Address Country as part of Address of the employer of the individual	No
51.	Employer Address Pin Code	Employer Address Pin Code as part of Address of the employer of the individual. Please Note: Portal: Indian Addresses: The Pin-code will be validated against metadata maintained by FIU and will be available as dropdown. Non-Indian Addresses: The Pin-code will be a free text field. Bulk files: Separate fields are provisioned for Indian and Non-Indian addresses.	No
52.	Employer Address State	Employer Address State as part of Address of the employer of the individual. <u>Please Note:</u> Portal:	No



#	Column Name	Description	Mandatory
		Indian Addresses: The State will be validated against metadata maintained by FIU and will be available as dropdown. Non-Indian Addresses: The State will be a	
		free text field. Bulk files:	
		Separate fields are provisioned for Indian and Non-Indian addresses. Employer Address District as part of	
		Address of the employer of the individual.	
		Portal:	
53.	Employer Address District	Indian Addresses: The district will be validated against metadata maintained by FIU and will be available as dropdown.	No
		<b>Non-Indian Addresses:</b> The district will be a free text field.	
		Bulk files:	
		Separate fields are provisioned for Indian and Non-Indian addresses.	
		Employer Address City / Village / Town.	
		Please Note:	
		Portal:	
54.	Employer Address City / Village / Town	Indian Addresses: The City / Village / Town will be validated against metadata maintained by FIU and will be available as dropdown.	No
		<b>Non-Indian Addresses:</b> The Pin-code will be a free text field.	
		Bulk files:	
		Separate fields are provisioned for Indian and Non-Indian addresses.	
55.	Occupation	Type of Business/Occupation	No



#	Column Name	Description	Mandatory
		Individual's business/Occupation (Private Sector, Self Employed, Government sector - Public, Government Sector - Central, Government sector - State Professional, Retired, Housewife, Student, Others (Along with a free text field).	
56.	Other Occupation	If Type of Business/Occupation is selected as 'Others', then RE needs to enter in this field.	Yes, If Occupation is selected as 'Others'
57.	Date of Customer On- boarding	Date on which the customer first opened an account with the RE	Yes
58.	Annual Income (INR)	Customer's annual income	No
59.	Customer Risk Level	Risk level assigned to the customer as per last risk assessment (Low/ Medium/ High)	Yes
60.	Date of last KYC / re-KYC	Most recent date on which the KYC of the customer was conducted	Yes
	Account Details	To be filled for every account held by the reported customer within the RE	
61.	Account Type	The type of the account needs to be selected	Yes
62.	Account Number	Account numbers of the account held by the customer.	Yes

62.	Account Number	Account numbers of the account held by the customer.	Yes
63.	Account Status	Status of the account (Active/ Dormant/ Closed/Inactive/Blocked/Frozen)	Yes
64.	Reason for Account Freeze	Specify the reason of Account Freeze	Yes, if Account Status=Frozen
65.	Date of Account Opening	Date of the opening of the account	Yes
66.	Date of Account Closing	Date of closing of the account	Yes, In case of Closed accounts
67.	Branch Code of Account	ID of the branch on which the account was opened	Yes
68.	No Of Debits (In last 12 months)	Number of Debit transactions in the 12 months preceding the first reported transaction	Yes



#	Column Name	Description	Mandatory
69.	Total Debit Amount (In last 12 months)	Total amount of debit transactions in the 12 months preceding the first reported transaction	Yes
70.	No Of Credits (In last 12 months)	Number of credit transactions in the 12 months preceding the first reported transaction	Yes
71.	Total Credit Amount (In last 12 months)	Total amount of credit transactions in the 12 months preceding the first reported transaction	Yes
72.	No Of Cash Transaction (In last 12 months)	Number of cash transactions in the 12 months preceding the first reported transaction	Yes
73.	Total Cash Deposit (In last 12 months)	Total credit amount in the 12 months preceding the first reported transaction	Yes
74.	Total Cash Withdrawal (In last 12 months)	Total debit amount in cash in the 12 months preceding the first reported transaction	Yes
75.	Reason for Account Freeze	Reason to entered if Account Status is 'Frozen'	Yes, If Account Status = Frozen

Account Person Relation

The customers and non-customers should be linked to the account

76.	Account Number	Will be dropdown of the already entered Account Number in the Account Details	Yes
77.	Relationship Type	How the customer / non-customer is related to the mentioned account number (Primary Account Holder, Secondary Account Holder, Authorised Signatory, Beneficiary, Nominee, Guarantor)	Yes
78.	Individual / Non- Individual	Specify if the KYC of the linked person is individual or non-individual	Yes
79.	Unique Reference Number	Specify the UCIC of the KYC of the linked person	Yes, if the linked person is a customer
80.	Name of non-customer	Specify the name of the non-customer, the details need to be provided as simplified KYC	Yes, if the linked person is a non-customer



### 2.2.1.2 KYC Profile – Non-Individual (KC2)

This table provides the format for reporting the KYC profile of Non-Individual customers.

Table 3: KYC Profile	Non-Individual (	KC2)
----------------------	------------------	------

#	Column Name	Description	Mandatory
	Entity profile		
1.	UCIC	Unique customer ID number	Yes
2.	Entity Name	Name of the Entity	Yes
3.	Mobile Number	Mobile number of the account holder	Yes (Threshold)
4.	Telephone Number	Landline phone number of the entity	No
5.	Email ID	Email ID of the customer	No
6.	Company website	Link to the official company website	No
7.	Address Line1	Address Line1 as part of Trading address of the entity.	Yes
8.	Locality	Locality as part of Trading address of the entity.	Yes
9.	Country	Country as part of Trading address of the entity.	Yes
10.	Pin Code	<ul> <li>Pin Code as part of Trading address of the entity.</li> <li><u>Please Note:</u></li> <li>Portal:</li> <li>Indian Addresses: The Pin-code will be validated against metadata maintained by FIU and will be available as dropdown.</li> <li>Non-Indian Addresses: The Pin-code will be a free text field.</li> <li>Bulk files:</li> <li>Separate fields are provisioned for Indian and Non-Indian addresses.</li> </ul>	Yes



#	Column Name	Description	Mandatory
11.	State	State as part of Trading address of the entity. Please Note:	Yes
		Portal:	
		Indian Addresses: The State will be validated against metadata maintained by FIU and will be available as dropdown.	
		Non-Indian Addresses: The State will be a free text field and mandatory field will become non-mandatory.	
		Bulk files:	
		Separate fields are provisioned for Indian and Non-Indian addresses.	
12.	District	District as part of Trading address of the entity.	Yes
		Please Note:	
		Portal:	
		Indian Addresses: The district will be validated against metadata maintained by FIU and will be available as dropdown.	
		Non-Indian Addresses: The district will be a free text field and mandatory field will become non-mandatory.	
		Bulk files:	
		Separate fields are provisioned for Indian and Non-Indian addresses.	
13.	City / Village / Town	City / Village / Town as part of Trading address of the entity.	Yes
		Please Note:	
		Portal:	
		Indian Addresses: The City / Village / Town will be validated against metadata	



#	Column Name	Description	Mandatory
		maintained by FIU and will be available as dropdown.	
		Non-Indian Addresses: The City / Village / Town will be a free text field and mandatory field will become non- mandatory.	
		Bulk files:	
		Separate fields are provisioned for Indian and Non-Indian addresses.	
14.	Customer Type	What type of entity is the customer (LLC/ Pvt. Limited/ HUF/ Partnership/Etc.) If the customer type is selected as 'Other', RE should provide the other	Yes
		customer type	
15.	Other Customer Type	If the customer type is selected as 'Other', RE should provide the other customer type	Yes, If the customer type is selected as 'Other'
16.	Customer Risk Level	Risk level assigned to the customer as per most recent risk assessment (Low/ Medium/ High)	Yes
17.	On-boarding Date	Date of the onboarding of the account holder	Yes
18.	Last KYC Date	Date of the most recent KYC assessment of the customer	Yes
19.	Date of Incorporation	Date of incorporation of the customer	No
20.	Registered Address Line1	Address Line1 as part of Registered Address of Entity	Yes (Threshold)
21.	Registered Locality	Locality as part of Registered Address of Entity	Yes (Threshold)
22.	Registered Country	Country as part of Registered Address of Entity	Yes (Threshold)



#	Column Name	Description	Mandatory
		Pin Code as part of Registered Address of Entity <u>Please Note:</u>	
		Portal:	
23.	Registered Pin Code	Indian Addresses: The Pin-code will be validated against metadata maintained by FIU and will be available as dropdown.	Yes (Threshold)
		Non-Indian Addresses: The Pin-code will be a free text field.	
		Bulk files:	
		Separate fields are provisioned for Indian and Non-Indian addresses.	
	Registered State	State as part of Registered Address of Entity	
		Please Note:	
		Portal:	
24.		Indian Addresses: The State will be validated against metadata maintained by FIU and will be available as dropdown.	Yes (Threshold)
		Non-Indian Addresses: The State will be a free text field.	
		Bulk files:	
		Separate fields are provisioned for Indian and Non-Indian addresses.	
		District as part of Registered Address of Entity	
		Please Note:	
25.	Registered District	Portal:	Yes (Threshold)
		Indian Addresses: The district will be validated against metadata maintained by FIU and will be available as dropdown.	



#	Column Name	Description	Mandatory
		<b>Non-Indian Addresses:</b> The district will be a free text field.	
		Bulk files:	
		Separate fields are provisioned for Indian and Non-Indian addresses.	
		City / Village / Town as part of Registered Address of Entity	
		Please Note:	
		Portal:	
26.	Registered City / Village / Town	Indian Addresses: The City / Village / Town will be validated against metadata maintained by FIU and will be available as dropdown.	Yes (Threshold)
		Non-Indian Addresses: The City / Village / Town will be a free text field	
		Bulk files:	
		Separate fields are provisioned for Indian and Non-Indian addresses.	
27.	FCRA Status	Whether the account held is registered with FCRA (Yes/ No/ Not Available)	Yes
28.	FCRA Registration Number	FCRA Registration number of the account	Yes, if FCRA status is 'Yes'
29.	FCRA Registration State	State of FCRA registration of the account	Yes, if FCRA status is 'Yes'
30.	Lines of Business	Customer's line of Business	Yes (Threshold)
31.	Declaration (If UBO is not available)	If UBO is available, KYC details should be provided and linked to the Account with Relationship Type as 'UBO' in Account Person Relation or Policy Person Relation	Yes (Threshold), when applicable
	Entity Identifiers	If the UBO (Ultimate Beneficiary owners) is not available, a declaration must be provided.	



#	Column Name	Description	Mandatory
32.	Company ID Type	Dropdown of the Company ID Type (CIN / FCRN / LLPIN / FLLPIN / SEBI ID)	Yes, If Company ID Number is entered
33.	Company ID Number	Unique ID Number assigned to the customer (CIN / FCRN / LLPIN / FLLPIN / SEBI ID)	One out of the 5 identifiers (Unique Identification number, GSTIN, PAN, TAN, No identifier available) is mandatory
34.	GSTIN	GST ID number of the entity	One out of the 5 identifiers (Unique Identification number, GSTIN, PAN, TAN, No identifier available) is mandatory
35.	PAN	PAN of the entity	One out of the 5 identifiers (Unique Identification number, GSTIN, PAN, TAN, No identifier available) is mandatory Declaration stating PAN does not exist
36.	Declaration (If PAN is not available)	Declaration to be provided by RE if PAN of the entity is not available	Yes, If PAN is not available
37.	PEKRN	PEKRN of the entity	No
38.	TAN	TAN of the entity	One out of the 5 identifiers (Unique Identification number, GSTIN, PAN, TAN, No identifier available) is mandatory
39.	No identifier available	No identifier available Flag to be checked if No identifier is available for the Entity	One out of the 5 identifiers (Unique Identification number, GSTIN, PAN, TAN, No identifier available) is mandatory



#	Column Name	Description	Mandatory
			Threshold Based mandatory
40.	Other Identifier Name	If identifier other than Unique Identification number, GSTIN, PAN, TAN is used for KYC, specify the name of the identifier.	If identifier other than Unique Identification number, GSTIN, PAN, TAN is used for KYC.
41.	Other Identifier Number	If identifier other than Unique Identification number, GSTIN, PAN, TAN is used for KYC, specify the number of the identifier.	If identifier other than Unique Identification number, GSTIN, PAN, TAN is used for KYC.
42.	IEC	Import export code of the account holder If IEC is not available, declaration should be provided that it is not available.	No
43.	Declaration (If IEC is not available)	Declaration to be provided by RE if IEC of the entity is not available	Yes, If IEC is not available
	Account Details	To be filled for every account held by the reported customer within the RE	
44.	Account Type	The type of the account needs to be selected	Yes
45.	Account Number	Account numbers of the account held by the customer.	Yes
46.	Account Status	Status of the account (Active/ Dormant/ Closed/Inactive/Blocked/Frozen)	Yes
47.	Reason for Account Freeze	Specify the reason of Account Freeze	Yes, if Account Status=Frozen
48.	Date of Account Opening	Date of the opening of the account	Yes
49.	Date of Account Closing	Date of closing of the account	Yes, In case of Closed accounts
50.	Branch Code of Account	ID of the branch on which the account was opened	Yes
51.	No Of Debits (In last 12 months)	Number of Debit transactions in the 12 months preceding the first reported transaction	Yes



#	Column Name	Description	Mandatory
52.	Total Debit Amount (In last 12 months)	Total amount of debit transactions in the 12 months preceding the first reported transaction	Yes
53.	No Of Credits (In last 12 months)	Number of credit transactions in the 12 months preceding the first reported transaction	Yes
54.	Total Credit Amount (In last 12 months)	Total amount of credit transactions in the 12 months preceding the first reported transaction	Yes
55.	No Of Cash Transaction (In last 12 months)	Number of cash transactions in the 12 months preceding the first reported transaction	Yes
56.	Total Cash Deposit (In last 12 months)	Total credit amount in the 12 months preceding the first reported transaction	Yes
57.	Total Cash Withdrawal (In last 12 months)	Total debit amount in cash in the 12 months preceding the first reported transaction	Yes
58.	Reason for Account Freeze	Reason to entered if Account Status is 'Frozen'	Yes, If Account Status = Frozen

## Account Person Relationship

The customers and non-customers should be linked to the account

59.	Account Number	Will be dropdown of the already entered Account Number in the Account Details	Yes
60.	Relationship Type	How the customer / non-customer is related to the mentioned account number (Primary Account Holder, Secondary Account Holder, Authorised Signatory, Beneficiary, Nominee, Guarantor)	Yes
61.	Individual / Non- Individual	Specify if the KYC of the linked person is individual or non-individual	Yes
62.	Unique Reference Number	Specify the UCIC of the KYC of the linked person	Yes, if the linked person is a customer



#	Column Name	Description	Mandatory
63.	Name of non- customer	Specify the name of the non-customer, the details need to be provided as simplified KYC	Yes, if the linked person is a non-customer

#### 2.2.1.3 KYC Profile – Individual Non-Customers (KCS1)

This table provides the format for reporting the KYC profile of individuals who are not the customers of the RE.

#	Column Name	Description	Mandatory
1.	First Name	First name of the individual	Yes
2.	Middle Name	Middle name of the individual	No
3.	Last Name	Last name of the individual	No
4.	Declaration (If Last name is not available)	Declaration to be provided by RE if Last Name of the individual is not available	Yes, if Last name is not available
5.	Date of Birth	Date of Birth of the individual	No
6.	PAN	PAN of the account	No
7.	Declaration (If PAN is not available)	Declaration to be provided by RE if PAN of the individual is not available	Yes, If PAN is not available
8.	PEKRN	PAN Exempt Investor Category Number of the individual	No
9.	CKYC Number	CKYC Number of the Individual	No Declaration stating CKYC Number does not exist
10.	Declaration (If CKYC is not available)	Declaration to be provided by RE if CKYC Number of the individual is not available	Yes, If CKYC is not available
11.	Passport Number	Passport Number of the individual	No
12.	NREGA Card	NREGA Card number of the individual	No
13.	Voter ID	Voter ID number of the individual	No
14.	Drivers License Number	Driver's License ID of the individual	No

#### Table 4: KYC Profile - Individual Non-customers



#	Column Name	Description	Mandatory
15.	NPR	National Population Registry of the individual	No
16.	Identity verified using Aadhaar ID	Identity verified using Aadhaar ID Flag	No
17.	DIN / DPIN	Director ID number in case the individual is a director	No
18.	Address Line1	Address Line1 as part of Individual's Address	No
19.	Locality	Locality as part of Individual's Address	No
20.	Country	Country as part of Individual's Address	No
21.	Pin Code	<ul> <li>Pin Code as part of Individual's Address</li> <li><u>Please Note:</u></li> <li>Portal:</li> <li>Indian Addresses: The Pin-code will be validated against metadata maintained by FIU and will be available as dropdown.</li> <li>Non-Indian Addresses: The Pin-code will be a free text field.</li> <li>Bulk files:</li> <li>Separate fields are provisioned for Indian and Non-Indian addresses.</li> </ul>	No
22.	State	State as part of Individual's Address Please Note: Portal: Indian Addresses: The State will be validated against metadata maintained by FIU and will be available as dropdown. Non-Indian Addresses: The State will be a free text field and mandatory field will become non-mandatory. Bulk files:	No



#	Column Name	Description	Mandatory
		Separate fields are provisioned for Indian and Non-Indian addresses.	
		District as part of Individual's Address Please Note:	
		Portal:	
23.	District	Indian Addresses: The district will be validated against metadata maintained by FIU and will be available as dropdown.	No
		Non-Indian Addresses: The district will be a free text field and mandatory field will become non-mandatory.	
		Bulk files:	
		Separate fields are provisioned for Indian and Non-Indian addresses.	
		City / Village / Town as part of Individual's Address	
		Please Note:	
		Portal:	
24.	City / Village / Town	Indian Addresses: The City / Village / Town will be validated against metadata maintained by FIU and will be available as dropdown.	No
		Non-Indian Addresses: The City / Village / Town will be a free text field and mandatory field will become non- mandatory.	
		Bulk files:	
		Separate fields are provisioned for Indian and Non-Indian addresses.	
25.	Secondary Address Line1	Address Line1 as part of Secondary Address of Individual	No
26.	Locality	Locality as part of Secondary Address of Individual	No



#	Column Name	Description	Mandatory
27.	Country	Country as part of Secondary Address of Individual	No
		Pin Code as part of Secondary Address of Individual	
		Please Note:	
		Portal:	
28.	Pin Code	Indian Addresses: The Pin-code will be validated against metadata maintained by FIU and will be available as dropdown.	No
		Non-Indian Addresses: The Pin-code will be a free text field.	
		Bulk files:	
		Separate fields are provisioned for Indian and Non-Indian addresses.	
		State as part of Secondary Address of Individual	
		Please Note:	
		Portal:	
29.	State	Indian Addresses: The State will be validated against metadata maintained by FIU and will be available as dropdown.	No
		Non-Indian Addresses: The State will be a free text field.	
		Bulk files:	
		Separate fields are provisioned for Indian and Non-Indian addresses.	
		District as part of Secondary Address of Individual	
30.	District	Please Note:	No
		Portal:	
		Indian Addresses: The district will be validated against metadata maintained	



#	Column Name	Description	Mandatory
		by FIU and will be available as dropdown.	
		Non-Indian Addresses: The district will be a free text field.	
		Bulk files:	
		Separate fields are provisioned for Indian and Non-Indian addresses.	
		City / Village / Town as part of Secondary Address of Individual	
		Please Note:	
		Portal:	
31.	City / Village / Town	Indian Addresses: The City / Village / Town will be validated against metadata maintained by FIU and will be available as dropdown.	No
		<b>Non-Indian Addresses:</b> The City / Village / Town will be a free text field	
		Bulk files:	
		Separate fields are provisioned for Indian and Non-Indian addresses.	
32.	Mobile Number	Mobile number of the individual	No

## 2.2.1.4 KYC Profile – Non-Individual Non-Customers (KCS2)

This table provides the format for reporting the KYC profile of non-individuals who are not the customers of the RE.

#	Column Name	Description	Mandatory
1.	Full Name	Full legal name of the Entity	Yes
2.	Company ID Type	Dropdown of Company ID Type (CIN/ FCRN/ LLPIN/ FLLPIN)	Yes, If Company ID Number is entered
3.	Company ID Number	Unique Company Identification number of the entity	No

Table 5: KYC profile -	Non-Individual	Non-Customers
· -···· = - · · · · =  - · - J ··· =		



#	Column Name	Description	Mandatory
4.	GSTIN	GSTIN of the entity	No
5.	PAN	PAN of the account holder	No
6.	Declaration (If PAN is not available)	Declaration to be provided by RE if PAN of the Entity is not available	Yes, If PAN is not available
7.	PEKRN	PAN Exempt Investor Category Number of the Entity	No
8.	Registered Address Line1	Address Line1 as part of Registered Address of Entity	No
9.	Locality	Locality as part of Registered Address of Entity	No
10.	Country	Country as part of Registered Address of Entity	No
11.	Pin Code	<ul> <li>Pin Code as part of Registered Address of Entity</li> <li>Please Note:</li> <li>Portal:</li> <li>Indian Addresses: The Pin-code will be validated against metadata maintained by FIU and will be available as dropdown.</li> <li>Non-Indian Addresses: The Pin-code will be a free text field.</li> <li>Bulk files:</li> <li>Separate fields are provisioned for Indian and Non-Indian addresses.</li> </ul>	No
12.	State	State as part of Registered Address of Entity Please Note: Portal: Indian Addresses: The State will be validated against metadata maintained by FIU and will be available as dropdown.	No



#	Column Name	Description	Mandatory
		Non-Indian Addresses: The State will be a free text field.	
		Bulk files:	
		Separate fields are provisioned for Indian and Non-Indian addresses.	
		District as part of Registered Address of Entity	
		Please Note:	
		Portal:	
13.	District	Indian Addresses: The district will be validated against metadata maintained by FIU and will be available as dropdown.	No
		Non-Indian Addresses: The district will be a free text field.	
		Bulk files:	
		Separate fields are provisioned for Indian and Non-Indian addresses.	
		City / Village / Town as part of Registered Address of Entity	
		Please Note:	
		Portal:	
14.	City / Village / Town	Indian Addresses: The City / Village / Town will be validated against metadata maintained by FIU and will be available as dropdown.	No
		<b>Non-Indian Addresses:</b> The City / Village / Town will be a free text field	
		Bulk files:	
		Separate fields are provisioned for Indian and Non-Indian addresses.	
15.	Secondary Address Line1	Address Line1 as part of Secondary Address of Entity	No



#	Column Name	Description	Mandatory
16.	Locality	Locality as part of Secondary Address of Entity	No
17.	Country	Country as part of Secondary Address of Entity	No
		Pin Code as part of Secondary Address of Entity	
		Please Note:	
		Portal:	
18.	Pin Code	Indian Addresses: The Pin-code will be validated against metadata maintained by FIU and will be available as dropdown.	No
		Non-Indian Addresses: The Pin-code will be a free text field.	
		Bulk files:	
		Separate fields are provisioned for Indian and Non-Indian addresses.	
		State as part of Secondary Address of Entity	
		Please Note:	
		Portal:	
19.	State	Indian Addresses: The State will be validated against metadata maintained by FIU and will be available as dropdown.	No
		Non-Indian Addresses: The State will be a free text field.	
	<b>Bulk files:</b> Separate fields are provisioned for Indian and Non-Indian addresses.		
20.	District	District as part of Secondary Address of Entity	No
		Please Note:	



#	Column Name	Description	Mandatory
		Portal:	
		Indian Addresses: The district will be validated against metadata maintained by FIU and will be available as dropdown.	
		Non-Indian Addresses: The district will be a free text field.	
		Bulk files:	
		Separate fields are provisioned for Indian and Non-Indian addresses.	
		City / Village / Town as part of Secondary Address of Entity	
		Please Note:	
		Portal:	
21.	City / Village / Town	Indian Addresses: The City / Village / Town will be validated against metadata maintained by FIU and will be available as dropdown.	No
		Non-Indian Addresses: The City / Village / Town will be a free text field	
		Bulk files:	
		Separate fields are provisioned for Indian and Non-Indian addresses.	
22.	Mobile Number	Mobile number of the account holder (Option available to add multiple values)	No

#### 2.2.2 Transaction Formats

## 2.2.2.1 Cash at ATM (TC1)

This transaction format / template will be filled in the scenario the RE wishes to report a cash transaction conducted at an ATM/CDM.



Table 6: Cash at ATM (TC1)

#	Column Name	Description	Mandatory
1.	Relationship Flag	Flag Indicating the relationship the entity in the report maintains with the RE (Customer/Non-Customer)	Yes
2.	ATM ID/ CAM ID	ID of the ATM from which cash was withdrawn	No
3.	Transaction ID	Unique Transaction ID	Yes
4.	Switch provider Transaction ID (If applicable)	Unique Transaction ID	No
5.	Transaction Amount	Amount Deposited / Withdrawn	Yes
6.	Deposit/Withdrawal	Whether the reported transaction was a deposit or a withdrawal	Yes
7.	Transaction Date	Date of the transaction	Yes
8.	Transaction Time	Time of the transaction	No
9.	Account Number	Account Number(s) on which the reported transaction(s) took place	Yes, only for customers
10.	Card Number	Card number of the card used to conduct transaction	Yes, only for customers
11.	Card Type	Type of card used to conduct transaction (Credit/Debit/Forex/Gift/Prepaid)	No
12.	Card Issuing Bank	Issuing Bank of the card used to conduct transaction	Yes (Threshold), only for non- customers
13.	Card Issuing Country	Country in which the card was issued	Yes (Threshold), only for non- customers
14.	Transaction Status	Whether the transaction was successful	Yes
15.	Branch Code of Account	Branch code of the account	Yes, only for customers

#### 2.2.2.2 Cash at Branch (TC2)

This transaction profile will be filled in the scenario the RE wishes to report a cash transaction conducted at a branch.

#	Column Name	Description	Mandatory
1.	Relationship Flag	Flag Indicating the relationship the entity in the report maintains with the RE (Customer/Non-Customer)	Yes
2.	Transaction ID	Unique Transaction ID	Yes
3.	Transaction Date	Date of the transaction	Yes
4.	Transaction Time	Time of the transaction	No
5.	Account Number	Account Number(s) on which the reported transaction(s) took place	Yes, for customers
6.	Transaction Amount	Amount Withdrawn/Deposited	Yes
7.	Deposit/Withdrawal	Whether the reported transaction was a deposit or a withdrawal	Yes
8.	Non-customer Reference Number	Identify the non-customer details	Yes, for Non- customers
9.	Instrument Type	What instrument was used to conduct the transaction (Cash, DD, Cheque, Card)	Yes
10.	Instrument ID	ID of the instrument used to conduct the transaction	Yes, if the instrument type is Card
11.	Transaction Branch Code	ID of the branch where the transaction was conducted	Yes
12.	Third party PAN (Non-Customer)	PAN of the entity conducting the transaction in the case where the entity is not a customer of the RE	Yes, for Non- customers
13.	Declaration (If Third party PAN is not available)	Declaration to be provided by RE if Third party PAN is not available	Yes, If PAN is not available
14.	Branch Code of Account	Branch code of the account	Yes, for customers

# 2.2.2.3 NEFT/RTGS payment (TS1)

This transaction profile will be filled in the scenario the RE wishes to report a NEFT/RTGS payment

#	Column Name	Description	Mandatory
1.	Relationship Flag	Flag Indicating the position of the customer in the reported transaction (Sender/Receiver)	Yes
2.	Transaction Date	Date of the transaction	Yes
3.	Transaction Time	Time of the transaction	No
4.	Transaction ID	Unique Transaction ID	Yes
5.	Sender Name	Name of the entity sending the reported funds. Non mandatory in case the transaction type is incoming.	Yes, for Outgoing / Sender Flag
6.	Beneficiary Name	Name of the entity receiving the reported funds	Yes
7.	Sender IFSC	IFSC Code of the sender of the reported funds. Non mandatory in case the transaction type is incoming.	Yes, for Outgoing / Sender Flag
8.	Sender Account Number	Account number of the entity sending the reported funds. Non mandatory in case the transaction type is incoming.	Yes, for Outgoing / Sender Flag
9.	Beneficiary IFSC	IFSC code of the receiver of the reported funds	Yes
10.	Beneficiary Account Number	Account number of the entity receiving the reported funds	Yes
11.	Transaction Type	Whether transaction was an incoming or an outgoing transaction.	Debit / Credit Automaticall y populated based on Relationship Flag. Debit for Relationship Flag = Sender and Credit for Relationship Flag = Receiver
12.	Transaction Amount	Amount of the transaction	Yes



#	Column Name	Description	Mandatory
13.	Narration	Purpose of the transaction	No

#### 2.2.2.4 IMPS payment (TS2)

This transaction profile will be filled in the scenario the RE wishes to report an IMPS payment

#	Column Name	Description	Mandatory
1.	Relationship Flag	Flag Indicating the position of the customer in the reported transaction (Sender/Receiver)	Yes
2.	Transaction ID	Unique Transaction ID	Yes
3.	Transaction Date	Date of the transaction	Yes
4.	Transaction Time	Time of the transaction	No
5.	Sender Name	Name of the entity sending the reported funds	No
6.	Beneficiary Name	Name of the entity receiving the reported funds	No
7.	Sender Mobile Number	Mobile number of the sender of the reported funds	OUTGOING – Either Sender Mobile Number or Sender account number is mandatory INCOMING – Neither Mobile Number nor Account number are mandatory
8.	Beneficiary Mobile Number	Mobile number of the beneficiary of the reported funds	One of the two, Beneficiary Mobile Number or Beneficiary Account number is mandatory

Table 9: IMPS Payment (TS2)



#	Column Name	Description	Mandatory
9.	Sender Account Number	Account number of the sender of the reported funds	OUTGOING – Either Sender Mobile Number or Sender account number is mandatory INCOMING – Neither Mobile Number nor Account number are mandatory
10.	Sender IFSC	Account IFSC Code of the sender of the reported funds	No
11.	Beneficiary Account Number	Account Number of the receiver of the reported funds	One of the two, Beneficiary Mobile Number or Beneficiary Account number is mandatory
12.	Beneficiary IFSC	Account IFSC code of the receiver of the reported funds	No
13.	Transaction Type	Whether transaction was an incoming (Credit) or an outgoing (Debit) transaction	Debit / Credit Automatically populated based on Relationship Flag. Debit for Relationship Flag = Sender and Credit for Relationship Flag = Receiver
14.	Transaction Amount	Amount of the transaction	Yes
15.	Narration	Purpose of the transaction	No



## 2.2.2.5 UPI Payment (TS3)

This transaction profile will be filled in the scenario the RE wishes to report a UPI payment

#	Column Name	Description	Mandatory
1.	Relationship Flag	Flag Indicating the position of the customer in the reported transaction (Sender/Receiver)	Yes
2.	Transaction Date	Date of the transaction	Yes
3.	Transaction Time	Time of the transaction	No
4.	Transaction ID	Unique Transaction ID	Yes
5.	Sender Name	Name of the entity sending the reported funds	No
6.	Beneficiary Name	Name of the entity receiving the reported funds	No
7.	Sender VPA	Unique VPA of the sender of the reported funds. Non-mandatory in case of incoming transactions	Yes, for Outgoing / Sender
8.	Declaration stating Sender VPA is not available	Declaration stating Sender VPA is not available	Yes, for Incoming / Receiver
9.	Sender Account number	Account Number of the sender of the reported funds	No
10.	Sender IFSC	Account IFSC Code of the sender of the reported funds	No
11.	Sender Mobile Number	Mobile number of the sender of the reported funds	No
12.	Beneficiary VPA	Unique VPA of the beneficiary of the reported funds	One of the two, Either Beneficiary Account Number or Beneficiary VPA is mandatory
13.	Beneficiary Account number	Account Number of the receiver of the reported funds	One of the two, Either Beneficiary Account

Table 10: UPI payment (TS3)



#	Column Name	Description	Mandatory
			Number or Beneficiary VPA is mandatory
14.	Beneficiary IFSC	Account IFSC code of the receiver of the reported funds	No
15.	Beneficiary Account branch code	Branch Code of the Account Number of the receiver of the reported funds	No
16.	Beneficiary Mobile Number	Mobile number of the beneficiary of the reported funds	No
17.	Transaction Type	Whether transaction was a debit or a credit transaction	Debit / Credit Automatically populated based on Relationship Flag. Debit for Relationship Flag = Sender and Credit for Relationship Flag = Receiver
18.	Transaction Amount	Amount of the transaction	Yes
19.	Narration	Purpose of the transaction	No
20.	Merchant Category Code	Merchant Category Code	No
21.	Beneficiary Account Type	Beneficiary Account Type (Consumer Account/Merchant Account/Pool Account/Virtual Account)	No

#### 2.2.2.6 Cross Border Wire Transfer (CB1)

This transaction profile will be filled in the scenario a bank wishes to report a cross-border wire transfer.

#	Column Name	Description	Mandatory
1.	Transaction Date	Date of the transaction	Yes
2.	Transaction Time	Time of the transaction	No
3.	Transaction ID	Unique Transaction ID	Yes
4.	Amount in Transaction Currency	Amount of the transaction in Foreign Currency	Yes
5.	Transaction currency	Foreign Currency Code	Yes
6.	Amount in INR	Amount of the transaction in Indian Rupee	Yes
7.	Sender Name	Name of the entity sending the reported funds	Yes
8.	Sender Account Number	Account number of the entity sending the reported funds	Yes, if the Sender Identifier Type is Account Number
9.	Sender Identifier Number	ID number of the entity sending the reported funds	Yes, if the Sender Identifier Type is Other ID
10.	Sender Identifier Type	Identity Type of the Sender (Account number/ Address / PAN / Passport/ Others)	Yes
11.	Sender's Other Identifier Type	If Sender Identifier Type is 'Others', provide the description of the identifier type	Yes, if the Sender Identifier Type is 'Others'
12.	Beneficiary Name	Name of the entity receiving the reported funds	Yes
13.	Beneficiary Account Number	Account number of the entity receiving the reported funds	Yes (Threshold)
14.	Beneficiary Identifier Type	Identity Type of the Beneficiary (Account number/ Address / PAN / Passport/Others)	Yes
15.	Beneficiary's Other Identifier Type	If Beneficiary Identifier Type is 'Others', provide the description of the identifier type	Yes, if the Beneficiary Identifier Type is 'Others'

Table 11: Cross	Border	Wire	transfer	(CB1)
-----------------	--------	------	----------	-------



#	Column Name	Description	Mandatory
16.	Beneficiary Identifier Number	ID number of the entity sending the reported funds	Yes, if the Beneficiary Identifier Type is PAN or Passport
17.	Sender Address 1	Sender Address 1 as part of address of the entity sending the reported funds.	Yes, if the Sender Identifier Type is Address
18.	Sender Address Locality	Sender Address Locality as part of address of the entity sending the reported funds	Yes, if the Sender Identifier Type is Address
19.	Sender Address Country	Sender Address Country as part of address of the entity sending the reported funds	Yes, if the Sender Identifier Type is Address
		Sender Address Pin Code as part of address of the entity sending the reported funds.	
		Please Note:	
	Sender Address Pin Code	Portal:	
20.		Indian Addresses: The Pin-code will be validated against metadata maintained by FIU and will be available as dropdown.	Yes, if the Sender Identifier Type
		Non-Indian Addresses: The Pin-code will be a free text field and mandatory field will become non-mandatory.	is Address
		Bulk files:	
		Separate fields are provisioned for Indian and Non-Indian addresses.	
	Sender Address	Sender Address State as part of address of the entity sending the reported funds.	Yes, if the Sender
21.	State	Please Note:	Identifier Type
		Portal:	is Address



#	Column Name	Description	Mandatory
		Indian Addresses: The State will be validated against metadata maintained by FIU and will be available as dropdown.	
		Non-Indian Addresses: The State will be a free text field and mandatory field will become non-mandatory.	
		Bulk files:	
		Separate fields are provisioned for Indian and Non-Indian addresses.	
		Sender Address District as part of address of the entity sending the reported funds.	
		Please Note:	
	Sender Address District	Portal:	
22.		Indian Addresses: The district will be validated against metadata maintained by FIU and will be available as dropdown.	Yes, if the Sender Identifier Type
		Non-Indian Addresses: The district will be a free text field and mandatory field will become non-mandatory.	is Address
		Bulk files:	
		Separate fields are provisioned for Indian and Non-Indian addresses.	
		Sender Address City / Village / Town as part of address of the entity sending the reported funds.	
		Please Note:	
		Portal:	Yes, if the
23.	Sender Address City / Village / Town	Indian Addresses: The City / Village / Town will be validated against metadata maintained by FIU and will be available as dropdown.	Sender Identifier Type is Address
		Non-Indian Addresses: The City / Village / Town will be a free text field and mandatory field will become non-mandatory.	
		Bulk files:	
·	1		



#	Column Name	Description	Mandatory
		Separate fields are provisioned for Indian and Non-Indian addresses.	
24.	Beneficiary Address 1	Beneficiary Address 1 as part of address of the entity receiving the reported funds.	Yes, if the Beneficiary Identifier Type is Address
25.	Beneficiary Address Locality	Beneficiary Address Locality as part of address of the entity receiving the reported funds	Yes, if the Beneficiary Identifier Type is Address
26.	Beneficiary Address Country	Beneficiary Address Country as part of address of the entity receiving the reported funds	Yes, if the Beneficiary Identifier Type is Address
27.	Beneficiary Address Pin Code	Beneficiary Address Pin Code as part of address of the entity receiving the reported funds. Please Note: Portal: Indian Addresses: The Pin-code will be validated against metadata maintained by FIU and will be available as dropdown. Non-Indian Addresses: The Pin-code will be a free text field and mandatory field will become non- mandatory. Bulk files: Separate fields are provisioned for Indian and Non-Indian addresses.	Yes, if the Beneficiary Identifier Type is Address
28.	Beneficiary Address State	Beneficiary Address State as part of address of the entity receiving the reported funds. Please Note: Portal: Indian Addresses: The State will be validated against metadata maintained by FIU and will be available as dropdown.	Yes, if the Beneficiary Identifier Type is Address



#	Column Name	Description	Mandatory
		Non-Indian Addresses: The State will be a free text field and mandatory field will become non-mandatory.	
		Bulk files:	
		Separate fields are provisioned for Indian and Non-Indian addresses.	
		Beneficiary Address District as part of address of the entity receiving the reported funds.	
		Please Note:	
		Portal:	
29.	Beneficiary Address District	Indian Addresses: The district will be validated against metadata maintained by FIU and will be available as dropdown.	Yes, if the Beneficiary Identifier Type
		Non-Indian Addresses: The district will be a free text field and mandatory field will become non-mandatory.	is Address
		Bulk files:	
		Separate fields are provisioned for Indian and Non-Indian addresses.	
	Beneficiary Address City / Village / Town	Beneficiary Address City / Village / Town as part of address of the entity receiving the reported funds.	
		Please Note:	
		Portal:	
30.		Indian Addresses: The City / Village / Town will be validated against metadata maintained by FIU and will be available as dropdown.	Yes, if the Beneficiary Identifier Type
		Non-Indian Addresses: The City / Village / Town will be a free text field and mandatory field will become non-mandatory.	is Address
		Bulk files:	
		Separate fields are provisioned for Indian and Non-Indian addresses.	
31.	OBO Name	Name of any involved third parties on behalf of whom the transfer is conducted.	No



#	Column Name	Description	Mandatory
		In CB1 bulk upload template, the field name in column header is 'Name'	
32.	Address Line 1	Address Line1 as part of Address of any involved OBO parties	No
33.	Country	Locality as part of Address of any involved OBO parties	No
34.	PIN Code	Country as part of Address of any involved OBO parties	No
35.	Locality	<ul> <li>Pin Code as part of Address of any involved OBO parties</li> <li>Please Note:</li> <li>Portal:</li> <li>Indian Addresses: The Pin-code will be validated against metadata maintained by FIU and will be available as dropdown.</li> <li>Non-Indian Addresses: The Pin-code will be a free text field.</li> <li>Bulk files:</li> <li>Separate fields are provisioned for Indian and Non-Indian addresses.</li> </ul>	No
36.	State	State as part of Address of any involved OBO parties Please Note: Portal: Indian Addresses: The State will be validated against metadata maintained by FIU and will be available as dropdown. Non-Indian Addresses: The State will be a free text field and mandatory field will become non- mandatory. Bulk files: Separate fields are provisioned for Indian and Non-Indian addresses.	No



#	Column Name	Description	Mandatory	
		District as part of Address of any involved OBO parties		
		Please Note:		
		Portal:		
37.	District	Indian Addresses: The district will be validated against metadata maintained by FIU and will be available as dropdown.	No	
		Non-Indian Addresses: The district will be a free text field and mandatory field will become non-mandatory.		
		Bulk files:		
		Separate fields are provisioned for Indian and Non-Indian addresses.		
	City / Village / Town	City / Village / Town as involved OBO parties	City / Village / Town as part of Address of any involved OBO parties	
		Please Note:		
		Portal:		
38.		Indian Addresses: The City / Village / Town will be validated against metadata maintained by FIU and will be available as dropdown.	No	
		<b>Non-Indian Addresses:</b> The City / Village / Town will be a free text field and mandatory field will become non-mandatory.		
		Bulk files:		
		Separate fields are provisioned for Indian and Non-Indian addresses.		
		ID of any involved OBO parties.		
39.	OBO ID	In CB1 bulk upload template, the field name in column header is 'ID'	No	
40.	Sender Bank BIC	BIC of the sender bank	BIC or Bank Name to be provided mandatorily	



#	Column Name	Description	Mandatory
			for Sender bank
41.	Sender Bank Name	Name of the sender bank	BIC or Bank Name to be provided mandatorily for Sender bank
42.	Beneficiary Bank BIC	BIC of the beneficiary bank	BIC or Bank Name to be provided mandatorily for Beneficiary bank
43.	Beneficiary Bank Name	Name of the beneficiary bank	BIC or Bank Name to be provided mandatorily for Beneficiary bank
44.	Sender Correspondent Bank BIC	BIC of the sender correspondent bank, if applicable	No
45.	Sender Correspondent Bank Name	Name of the sender correspondent bank, if applicable	No
46.	Beneficiary Correspondent Bank BIC	BIC of the beneficiary correspondent bank, if applicable	No
47.	Beneficiary Correspondent Bank Name	Name of the beneficiary correspondent bank, if applicable	No
48.	Third Reimbursement Institute Bank BIC	BIC of the third reimbursement institute bank, if applicable	No
49.	Third Reimbursement Institute Bank Name	Name of the third reimbursement institute bank, if applicable	No



#	Column Name	Description	Mandatory
50.	Intermediary Institute Bank BIC	BIC of the intermediary institute bank, if applicable	No
51.	Intermediary Institute Bank Name	Name of the intermediary institute bank, if applicable	No
52.	Transaction origin Country	Country of origin of the reported transaction	Yes
53.	Transaction Destination Country	Destination country of the reported transaction	Yes
54.	Transaction institution	Name of the Financial institution conducting the reported transaction	Yes
55.	Purpose Code (RBI Code) *	Code depicting the purpose of the reported transaction	Yes
56.	Swift Message Code	Code of the SWIFT message (MT103, MT202, MT202 COV etc.)	No
57.	Swift Message Text	Text of the SWIFT message	No

## 2.2.2.7 Counterfeit Currency Transaction (CC1)

This transaction profile will be filled in the scenario the RE wishes to report a counterfeit currency transaction.

#### Table 12: Counterfeit Currency Transaction (CC1)

#	Column Name	Description	Mandatory
	Counterfeit Transaction Details	This is used to capture the details of counterfeit transaction.	

1.	Transaction ID	Unique Transaction ID	Yes
2.	Date of Detection	Date of the transaction	Yes
3.	Detected At	Location of detection of counterfeit instrument	Yes
4.	Branch or CAM ID	ID of the branch where the transaction was conducted	Yes
5.	Total Amount of Transaction	The total amount of the transaction involved in detection of counterfeit currency	Yes



#	Column Name	Description	Mandatory
6.	Tendering Person Name	Name of the entity depositing the counterfeit instrument	No
7.	Tendering Person PAN Number (Non- customer)	Number of counterfeit instruments detected	Yes
8.	Declaration (If Tendering Person PAN Number is not available)	Declaration (If Tendering Person PAN Number is not available)	Declaration to be provided by RE if PAN of the Tendering Person PAN is not available
9.	FICN / Fake Foreign Currency Face Value	The fake Indian currency note, or fake foreign currency note value. This amount should reconcile with the sum of fake currency values provided in counterfeit details.	Yes
10.	Narration	Free text narration summarising the report	Yes
11.	Account Number	Account Number(s) on which the reported transaction(s) took place	No
12.	Account Holder	Name of the account holder in whose account the counterfeit funds were being deposited	No
13.	Police Informed	Whether the police were informed of the detection of counterfeit Instrument (Yes/ No/ N.A.)	Yes
14.	FIR Details	If the police department has been informed and FIR has been registered, provide details of the FIR filed	No
	Counterfeit	This is used to enter the details of the counterfeit	1

**Instruments Details** instruments involved in the transaction.

15.	Transaction ID	Unique Transaction ID	Yes
16.	Instrument Type	What instrument was detected to be counterfeit. Acceptable Values are Cash Cheque, DD, Others	Yes
17.	Instrument Serial Numbers	Serial number(s) of the counterfeit instrument(s) detected	No



#	Column Name	Description	Mandatory
18.	Instrument Denomination	What is the denomination of the counterfeit currency, in case the Counterfeit Instrument Type is Cash Multiple denominations are allowed. The sum of all such fake currency values should reconcile with the FICN / FCRN Face Value provided in transaction details.	Yes, if Counterfeit Instrument Type is Cash
19.	Instrument Count	Number of counterfeit instruments detected	Yes
20.	Currency Code	The currency code of the counterfeit instrument, if the 'Counterfeit Instrument Type' is 'Cash'	No
21.	Other Instrument Type	The instrument type, if the 'Counterfeit Instrument Type' is 'Other'	No
22.	Amount	The total amount of the transaction involved in detection of counterfeit currency	Yes

#### 2.2.2.8 Non-Profit Organization Reporting Procedure

The following procedure is to be followed by banks to report NTRs on incoming transactions to Non-profit organizations.

- 1. Identify transaction mode before filing of report. Acceptable values are:
  - a. RTGS/NEFT
  - b. IMPS
  - c. UPI
  - d. Cash
  - e. Cheque
  - f. DD
  - g. Cross Border Wire Transfer
  - h. Others
- 2. According to value entered in the above field the corresponding formats to be used for reporting.

#### Table 13: NTR reporting procedure

S. No	Mode of Transaction	Reporting Format to be Used
1	RTGS/NEFT	TS1
2	IMPS	TS2
3	UPI	TS3
4	Cash	TC2
6	Cheque	GT1
7	DD	GT1
8	Cross Border Wire Transfer	CB1
9	Others	GT1



### 2.2.2.9 General Transaction Format (GT1)

This format will be used in scenarios where the above-mentioned reporting formats do not apply.

#	Column Name	Description	Mandatory
1.	Relationship Flag	Flag indicating the relationship that the entity in the report maintains with the RE(Customer/Non-Customer)	Yes
2.	Transaction Date	Date of the transaction	Yes
3.	Transaction Time	Time of the transaction	No
4.	Transaction ID	Unique Transaction ID	Yes
5.	Sender Name	Name of the entity sending the reported funds (Not Available Flag)	Yes (Threshold)
6.	Sender Account Number	Account number of the entity sending the reported funds (Not Available Flag)	Yes (Threshold)
7.	Sender Mobile Number	Mobile number of the sender of the reported funds	Yes (Threshold)
8.	Sender IFSC	IFSC Code/ branch ID of the sender of the reported funds (Not Available Flag)	Yes (Threshold)
9.	Beneficiary Name	Name of the entity receiving the reported funds (Not Available Flag)	Yes (Threshold)
10.	Beneficiary Mobile Number	Mobile number of the beneficiary of the reported funds	Yes (Threshold)
11.	Beneficiary Account Number	Account number of the entity receiving the reported funds (Not Available Flag)	Yes (Threshold)
12.	Beneficiary IFSC	IFSC code/ Branch ID of the receiver of the reported funds (Not Available Flag)	Yes (Threshold)
13.	Instrument Type	What instrument/ channel was used to conduct the transaction (Cash / Cheque / DD / POS / Card/Internet Banking/Internal Transfer/Clearing Houser/E-Commerce)	Yes
14.	Instrument ID Number	ID of the instrument used to conduct the reported transaction	Yes, if the instrument type is / Cheque /

			c .	(
Table 14: General	Transaction	reporting	format	(GT1)



#	Column Name	Description	Mandatory
			DD / POS / Card
15.	Instrument Issuer Institute Name	Name of the Institute which issued the Instrument used to conduct the reported transaction	No
16.	Purpose of Transaction	Purpose of the transaction	No
17.	Amount (INR)	Amount of the transaction in Indian Rupee	Yes
18.	Amount (FC)	Amount of the transaction in FC (if applicable)	No
19.	FC Code	FC Code (if applicable)	No
20.	Transaction Type	Indicates if the transaction is credit or debit.	No

# 2.2.2.10 Combined KYC and Transaction Profile (TS11)

#### Table 15: Card service operators (TS11)

#	Column Name	Description	Mandatory
1.	Date	Date of the transaction	
2.	Time	Time of the transaction	No
3.	Transaction ID	Unique Transaction ID	Yes
4.	Name	Name of the Customer	No
5.	Card Number	Card number of the card used to conduct transaction	Yes
6.	Masked/Non- Masked	Whether the card number provided is complete or masked.	Yes
7.	Merchant Name	Name of the merchant through whom the reported transaction was conducted	Yes, for PoS transactions
8.	Merchant ID	ID of the merchant through whom the reported transaction was conducted	Yes, for PoS transactions
9.	Merchant PoS/ATM ID	PoS/ATM ID of the machine at which the reported transaction was conducted	No
10.	Merchant Country	Country of operation of the merchant through whom the reported transaction was conducted	No



#	Column Name	Description	Mandatory
11.	Merchant Category Code	Category code of the merchant through whom the reported transaction was conducted	No
12.	Address Line 1	Address Line1 as part of Address of the merchant through whom the reported transaction was conducted	No
13.	Locality	Locality as part of Address of the merchant through whom the reported transaction was conducted	No
14.	Country	Country as part of Address of the merchant through whom the reported transaction was conducted	No
		Pin Code as part of Address of the merchant through whom the reported transaction was conducted	No
		Please Note:	
		Portal:	
15.	PIN Code	Indian Addresses: The Pin-code will be validated against metadata maintained by FIU and will be available as dropdown.	
		Non-Indian Addresses: The Pin-code will be a free text field.	
		Bulk files:	
		Separate fields are provisioned for Indian and Non- Indian addresses.	
	State	State as part of Address of the merchant through whom the reported transaction was conducted	No
		Please Note:	
		Portal:	
16.		Indian Addresses: The State will be validated against metadata maintained by FIU and will be available as dropdown.	
		Non-Indian Addresses: The State will be a free text field and mandatory field will become non-mandatory.	
		Bulk files:	



#	Column Name	Description	Mandatory
		Separate fields are provisioned for Indian and Non- Indian addresses.	
17.		District as part of Address of the merchant through whom the reported transaction was conducted <u>Please Note:</u>	No
	District	Portal: Indian Addresses: The district will be validated against metadata maintained by FIU and will be available as dropdown.	
		Non-Indian Addresses: The district will be a free text field and mandatory field will become non-mandatory.	
		Bulk files:	
		Separate fields are provisioned for Indian and Non- Indian addresses.	
18.		City / Village / Town as part of Address of the merchant through whom the reported transaction was conducted	No
		Please Note:	
		Portal:	
	City / Village / Town	Indian Addresses: The City / Village / Town will be validated against metadata maintained by FIU and will be available as dropdown.	
		<b>Non-Indian Addresses:</b> The City / Village / Town will be a free text field and mandatory field will become non-mandatory.	
		Bulk files:	
		Separate fields are provisioned for Indian and Non- Indian addresses.	
19.	Acquiring Bank	Name of the acquiring bank	Yes
20.	Issuing Country	The country where the card was issued	No
21.	Issuing Bank	Name of the bank that issued the card	No
22.	Transaction Type	Whether the transaction was a Reversal / Charge / ATM Cash Withdrawal / Cash Deposit at ATM / POS	Yes



#	Column Name	Description	Mandatory
		/ Merchant Payment – Online / Cash repayment / Non-cash repayment / Others	
23.	Other Transaction Type	If 'Transaction type' is selected as 'Others'.	Yes, if 'Transaction type' is selected as 'Others'
24.	Amount in FC	Amount of the transaction in Foreign Currency	No
25.	Transaction Currency Code	Currency Code of the FC in which transaction was done.	Yes
26.	Amount in INR	Amount of the transaction in Indian Rupee	Yes

# 2.2.2.11 Wallet Payment (TS6)

This transaction profile will be filled in the scenario the RE wishes to report a Wallet payment

#### Table 16: Wallet Payment (TS6)

#	Column Name	Description	Mandatory
1.	Transaction Date	Date of the transaction	Yes
2.	Transaction Time	Time of the transaction	No
3.	Transaction ID	Unique Transaction ID	Yes
4.	Sender Name	Name of the entity sending the reported funds	Yes
5.	Sender Mobile Number	Mobile number of the entity sending the reported funds	Yes
6.	Beneficiary Name	Name of the entity receiving the reported funds	Yes
7.	Beneficiary Mobile Number	Mobile number of the entity receiving the reported funds	Yes
8.	Transaction Amount	Amount of the transaction	Yes
9.	Narration	Purpose of the transaction	Yes



# 2.2.2.12 Brokerage Transaction Format (TS7)

#	Column Name	Description	Mandatory
1.	Relationship Flag	Flag Indicating the relationship the entity in the report maintains with the RE (Customer/Non-Customer)	Yes
2.	Trade Date	Date of the transaction	Yes
3.	Trade Time	Time of the transaction	No
4.	Transaction ID	Unique Transaction ID	Yes
5.	DP ID	Unique ID of the Depository participant	No
6.	Declaration (If DP ID is not available)	Declaration to be provided by RE if DP ID is not available	Yes, if DP ID is not available
7.	Client ID/Customer ID/UCIC	Unique Customer Identification Code	Yes, for customers
8.	Related Bank Account Number	Account Number connected to the DP ID	Yes, if DP ID available
9.	Related Account IFSC	Account IFSC connected to the DP ID	Yes, if DP ID available
10.	Trade Type	Whether the traded products were Equities, Futures, Options, Future (Commodities) or Options (Commodities)	Yes
11.	Transaction Type	Whether transaction was buy or sell	Yes
12.	ISIN/ Product Code	International Securities Identification Number/Unique ID code of the product	No
13.	Commodity exchange code	Commodity exchange code of the product	No
14.	Security Code	Security Code of the product	No
15.	Number of Units/Lots	Number or Units/Lots which were sold/purchased	Yes
16.	Rate per Units/Lots	Rate at which the above-mentioned units were sold/purchased	Yes



#	Column Name	Description	Mandatory
17.	Call/Put	What type of transaction was reported in case Trade Type is Futures or Options	Yes, in case Trade Type is Futures or Options
18.	Strike Price	Strike price of Futures or Options traded	Yes, in case Trade Type is Futures or Options
19.	Expiry Date	Expiry date of Futures or options traded	Yes, in case Trade Type is Futures or Options
20.	Amount	Amount of the transaction	Yes

## 2.2.3 Grounds of Suspicion (GS1)

Initial Display will show the KYC Profile. All but the last field will be Auto Populated by the system and will be non-editable in the GoS format.

#	Column Name	Description	Mandatory
1.	Name	Name of the entity to be reported	Auto Populated
2.	Address		Auto Populated
3.	PAN (mandatory) PAN to be provided or bank to attest 'not available'	PAN of the entity to be reported.	Auto Populated
4.	Unique ID (CKYC/GSTN/CIN)		Auto Populated
5.	Risk		Auto Populated
6.	Profession/LOB		Auto Populated
7.	Income (per year)		Auto Populated
8.	Role (Main / associate)	If there are multiple entities mentioned in the STR the PO would identify the main person and the associated persons	To be filled by PO



The second part will display the transactions which were reported. These transactions will be Auto Populated by the system and will be non-editable in the GoS format.

Type of Transaction	Total Debit	Total Credit	Total Transaction Count	Amount (in INR)
Cash				
Card				
IMPS				
UPI				
NEFT/RTGS				
CBWT				
General Transaction				

Table 19: Grounds of Suspicion - Transactions (GS1)

The third part will display the Account Details of all reported accounts in the following format. These fields will be Auto Populated by the system based on the details entered in Account Details and will be non-editable in the GoS format.

Table 20: Grour	ds of Suspicion -	- Account Details	(GS1)

Field		Description	Mandatory
Account number		Reported account Number	Auto Populated
Total debit in last 12	Number of transactions	Number of Debit transactions in the 12 months preceding the first reported transaction	Auto Populated
months	Amount (in INR)	Total amount of debit transactions in the 12 months preceding the first reported transaction	Auto Populated
Total credit in last 12	Number of transactions	Number of credit transactions in the 12 months preceding the first reported transaction	Auto Populated
months	Amount (in INR)	Total amount of credit transactions in the 12 months preceding the first reported transaction	Auto Populated
Total cash transactions	Number of transactions	Number of cash transactions in the 12 months preceding the first reported transaction	Auto Populated



Field		Description	Mandatory
in last 12 months	Deposit Amount (in INR)	Total credit amount in the 12 months preceding the first reported transaction	Auto Populated
	Withdrawal Amount (in INR)	Total debit amount in cash in the 12 months preceding the first reported transaction	Auto Populated

# RE will be required to mention the below details of the fund flow on the reported transactions

#### Table 21: Grounds of Suspicion - Fund Flow (GS1)

Field	Description	Mandatory
Source of Funds	Free text field detailing from whom did the concerned entity receive the funds which were reported	Yes
Destination of funds	Free text field detailing to whom did the concerned entity send the funds which were reported	Yes

# RE will then be required to add tags to the report depending on suspicions

### Table 22: Grounds of Suspicion - Tagging (GS1)

Field	Description	Mandatory
Suspicion due to	<ul> <li>A choice will need to be made from the 4 main sources of suspicion</li> <li>Proceeds of crime</li> <li>Unusual or complex transactions</li> <li>No economic rationale or Bonafide purposes</li> <li>(Suspicion of) financing of terrorism</li> </ul>	Yes
Source of alert	A choice will need to be made from the 10 main sources of STR trigger	Yes
Red Flag IndicatorA choice will need to be made from a list which will be available as a drop down based on source selected above, as per applicable RE category		Yes
Type of Suspicion	A choice will need to be made from a high-level dictionary which will be provided, with an option to add a new tag.	Yes



RE will then respond to queries that would be system generated based on the alerts selected above. RE will also add the detailed narration and if available, attachments.

Table 23: Grounds of Suspic	cion: Queries, Attachm	ent and Narration (GS1)

Field	Description	Mandatory
Queries (One or more)	Based on the tags submitted under "Type of Suspicion" by the RE, the system would prompt a set of relevant queries for the RE to answer. These queries would help the FIU understand the case better and support the respective LEA.	No
Narration	RE will be required to enter a narration, explaining the RE's point of view, explaining the reasons leading to the suspicion on the entity. This free text will be limited to 20,000 characters and will be expected to have the details of the entity, his suspicious activities and any information which might be relevant to the report	Yes
Attachments	RE will have an option to attach any documents to the report which may help the FIU or the relevant LEA in processing the report. Up to 5 attachments will be allowed to be attached, size of each not exceeding 5MB	Yes

### 2.3 Reporting Formats for Insurance Companies

# 2.3.1 KYC Formats

This section covers the KYC formats, for both customers and non-customers, to be reported by Insurance Companies.

## 2.3.1.1 KYC Profile – Individuals (KC3)

This table provides the format for reporting the KYC profile of individual customers.

#### Table 24: KYC profile - individuals (KC3)

#	Column Name	Description	Mandatory
	Individual Details		
1.	First name	First name of the account holder	Yes
2.	Middle name	Middle name of the account holder	No



#	Column Name	Description	Mandatory
3.	Last name	Last name of the account holder	No, with declaration stating Last name does not exist
4.	Declaration (If Last name is not available)	Declaration to be provided by RE if Last Name of the account Holder is not available	Yes, if Last name is not available
5.	Gender	Gender of the account holder	Yes
6.	Nationality	Nationality of the account holder	Yes
7.	Name of Father	Account Holder's Father's Name	No
8.	Name of Mother	Account Holder's Mother's Name	No
9.	Spouse/Partner Name	Account Holder's Spouse's/Partner's Name	No
10.	Mobile Number	Mobile number of the account holder	Yes (Threshold)
11.	Alternate Mobile Number	Mobile number of the account holder	No
12.	Telephone Number	Landline Phone Number of the account holder	No
13.	Email ID	E-Mail ID of the account holder	No
14.	Date of Birth	Date of Birth of the account holder	Yes
15.	Primary Address 1	Primary Address 1 as part of primary address.	Yes
16.	Primary Address Locality	Primary Address Locality as part of primary address	Yes
17.	Primary Address Country	Primary Address Country as part of primary address	Yes
		Primary Address Pin Code as part of primary address.	
	Duine and Adduce a Div	Please Note:	
18.	Primary Address Pin Code	Portal:	Yes
		Indian Addresses: The Pin-code will be validated against metadata maintained by FIU and will be available as dropdown.	



#	Column Name	Description	Mandatory
		Non-Indian Addresses: The Pin-code will be a free text field and mandatory field will become non-mandatory. Bulk files:	
		Separate fields are provisioned for Indian and Non-Indian addresses.	
		Primary Address State as part of primary address.	
		Please Note:	
		Portal:	
19.	Primary Address State	Indian Addresses: The State will be validated against metadata maintained by FIU and will be available as dropdown.	Yes
		Non-Indian Addresses: The State will be a free text field and mandatory field will become non-mandatory.	
		Bulk files:	
		Separate fields are provisioned for Indian and Non-Indian addresses.	
		Primary Address District as part of primary address.	
		Please Note:	
		Portal:	
20.	Primary Address District	Indian Addresses: The district will be validated against metadata maintained by FIU and will be available as dropdown.	naintained by
	District	Non-Indian Addresses: The district will be a free text field and mandatory field will become non-mandatory.	
		Bulk files:	
		Separate fields are provisioned for Indian and Non-Indian addresses.	
21.	Primary Address City / Village / Town	Primary Address City / Village / Town as part of primary address.	Yes



#	Column Name	Description	Mandatory
		Please Note:	
		Portal:	
		Indian Addresses: The City / Village / Town will be validated against metadata maintained by FIU and will be available as dropdown.	
		<b>Non-Indian Addresses:</b> The City / Village / Town will be a free text field and mandatory field will become non-mandatory.	
		Bulk files:	
		Separate fields are provisioned for Indian and Non-Indian addresses.	
22.	Secondary Address 1	Secondary Address 1 as part of Secondary address	No
23.	Secondary Address Locality	Secondary Address Locality as part of Secondary address	No
24.	Secondary Address Country	Secondary Address Country as part of Secondary address	No
		Secondary Address Pin Code as part of Secondary address. Please Note:	
		Portal:	
25.	Secondary Address Pin Code	Indian Addresses: The Pin-code will be validated against metadata maintained by FIU and will be available as dropdown.	No
		<b>Non-Indian Addresses:</b> The Pin-code will be a free text field and mandatory field will become non-mandatory.	
		Bulk files:	
		Separate fields are provisioned for Indian and Non-Indian addresses.	
26.	Secondary Address State	Secondary Address State as part of Secondary address.	No
		Please Note:	



#	Column Name	Description	Mandatory
		Portal: Indian Addresses: The Pin-code will be validated against metadata maintained by FIU and will be available as dropdown. Non-Indian Addresses: The Pin-code will be a free text field and mandatory field will become non-mandatory. Bulk files:	
		Separate fields are provisioned for Indian and Non-Indian addresses.	
		Secondary Address District as part of Secondary address.	
		Please Note:	
		Portal:	
27.	Secondary Address District	Indian Addresses: The Pin-code will be validated against metadata maintained by FIU and will be available as dropdown.	No
		<b>Non-Indian Addresses:</b> The Pin-code will be a free text field and mandatory field will become non-mandatory.	
		Bulk files:	
		Separate fields are provisioned for Indian and Non-Indian addresses.	
		Secondary Address City / Village / Town as part of Secondary address.	
		Please Note:	
		Portal:	
28.	Secondary Address City / Village / Town	Indian Addresses: The Pin-code will be validated against metadata maintained by FIU and will be available as dropdown.	No
		<b>Non-Indian Addresses:</b> The Pin-code will be a free text field and mandatory field will become non-mandatory.	
		Bulk files:	
L	1		I



#	Column Name	Description	Mandatory
		Separate fields are provisioned for Indian and Non-Indian addresses.	
	Individual Identifiers		1
29.	UCIC	Unique Customer Identification Code	Yes
30.	PAN	PAN of the account holder	Yes (Threshold)
31.	Declaration (If PAN is not available)	Declaration to be provided by RE if PAN of the account Holder is not available	Yes, If PAN is not available
32.	PEKRN	PAN Exempt Investor Category Number of the account holder	No
33.	CKYC number	CKYC Number of the account holder	Yes (Threshold) in case PAN doesn't exist for the customer. No, in case of legacy customers
34.	Declaration (If CKYC is not available)	Declaration to be provided by RE if CKYC Number of the account Holder is not available	Yes, lf CKYC is not available
35.	Passport Number	Passport Number of the account holder	Mandatory if the customer is NRE/NRO One out of the 6 (Passport/ NREGA card/ Voter ID/ Driver's License/ NPR/ Identity verified using Aadhaar ID) is mandatory in case both PAN and CKYC are not available. OVD list is subject to the regulatory body of the concerned RE
36.	NREGA Card	NREGA Card number of the account holder	One out of the 6 (Passport/ NREGA card/ Voter ID/ Driver's License/ NPR/ Identity verified using Aadhaar ID) is mandatory in case



#	Column Name	Description	Mandatory
			both PAN and CKYC are not available. OVD list is subject to the regulatory body of
37.	Voter ID	Voter ID number of the account holder	the concerned RE One out of the 6 (Passport/ NREGA card/ Voter ID/ Driver's License/ NPR/ Identity verified using Aadhaar ID) is mandatory in case both PAN and CKYC are not available. OVD list is subject to
			the regulatory body of the concerned RE
38.	Drivers License Number	Driver's License ID of the account holder	One out of the 6 (Passport/ NREGA card/ Voter ID/ Driver's License/ NPR/ Identity verified using Aadhaar ID) is mandatory in case both PAN and CKYC are not available.
			OVD list is subject to the regulatory body of the concerned RE
39.	NPR	National Population Registry of the account holder	One out of the 6 (Passport/ NREGA card/ Voter ID/ Driver's License/ NPR/ Identity verified using Aadhaar ID) is mandatory in case both PAN and CKYC are not available.
			OVD list is subject to the regulatory body of the concerned RE




#	Column Name	Description	Mandatory
40.	Identity verified using Aadhaar ID	Identity verified using Aadhaar ID Flag	One out of the 6 (Passport/ NREGA card/ Voter ID/ Driver's License/ NPR/ Identity verified using Aadhaar ID) is mandatory in case both PAN and CKYC are not available. OVD list is subject to the regulatory body of the concerned RE
41.	DIN/DPIN	Director ID number in case the individual is a director	No

# Individual Profile

42.	Customer Type	Type of individual is the customer. If the customer type is selected as 'Other', RE should provide the other customer type	Yes
43.	Other Customer Type	If the customer type is selected as 'Other', then RE needs to enter in this field.	Yes, If the customer type is selected as 'Other'
44.	Customer ID	Customer ID assigned to customer	Yes
45.	Employer Name	Name of the individual's employer	No
46.	Employer Address 1	Employer Address 1 as part of Address of the employer of the individual	No
47.	Employer Address Locality	Employer Address Locality as part of Address of the employer of the individual	No
48.	Employer Address Country	Employer Address Country as part of Address of the employer of the individual	No
49.	Employer Address Pin Code	Employer Address Pin Code as part of Address of the employer of the individual. <u>Please Note:</u> Portal:	No



#	Column Name	Description	Mandatory
		Indian Addresses: The Pin-code will be validated against metadata maintained by FIU and will be available as dropdown.	
		Non-Indian Addresses: The Pin-code will be a free text field.	
		Bulk files:	
		Separate fields are provisioned for Indian and Non-Indian addresses.	
		Employer Address State as part of Address of the employer of the individual.	
		Please Note:	
		Portal:	
50.	Employer Address State	Indian Addresses: The State will be validated against metadata maintained by FIU and will be available as dropdown.	No
		Non-Indian Addresses: The State will be a free text field.	
		Bulk files:	
		Separate fields are provisioned for Indian and Non-Indian addresses.	
		Employer Address District as part of Address of the employer of the individual.	
		Please Note:	
		Portal:	
51.	Employer Address District	Indian Addresses: The district will be validated against metadata maintained by FIU and will be available as dropdown.	No
		<b>Non-Indian Addresses:</b> The district will be a free text field.	
		Bulk files:	
		Separate fields are provisioned for Indian and Non-Indian addresses.	



#	Column Name	Description	Mandatory
		Employer Address City / Village / Town. <u>Please Note:</u>	
		Portal:	
52.	Employer Address City / Village / Town	Indian Addresses: The City / Village / Town will be validated against metadata maintained by FIU and will be available as dropdown.	No
		Non-Indian Addresses: The Pin-code will be a free text field.	
		Bulk files:	
		Separate fields are provisioned for Indian and Non-Indian addresses.	
		Type of Business/Occupation	
53.	Occupation	Individual's business/Occupation (Private Sector, Self Employed, Government sector - Public, Government Sector - Central, Government sector - State Professional, Retired, Housewife, Student, Others (Along with a free text field).	No
54.	Other Occupation	If Type of Business/Occupation is selected as 'Others', then RE needs to enter in this field.	Yes, If Occupation is selected as 'Others'
55.	Date of Customer On- boarding	Date on which the customer first opened an account with the RE	Yes
56.	Annual Income (INR)	Customer's annual income	No
57.	Customer Risk Level	Risk level assigned to the customer as per last risk assessment (Low/ Medium/ High)	Yes
58.	Date of last KYC / re- KYC	Most recent date on which the KYC of the customer was conducted	Yes
L	Policy Profile	To be filled for every Policy held by the reported customer within the RE	

59.	Policy Type	Type of policy of all the policies held by the customer	Yes
60.	Policy Number	Policy Numbers of all the policies held by the customer	Yes



#	Column Name	Description	Mandatory
61.	Policy Status	Status of the policy (Active, Dormant, Closed)	Yes
62.	Date of policy opening	Starting date of the policy	Yes
63.	Date of policy closing	Closing date of the policy	Yes, In case of closed accounts
64.	Branch code of policy	Branch ID where policy was started	Yes
65.	Mandate Account Number	Account number related to the policy, which pays the premium	Yes
66.	Mandate Account IFSC	Account IFSC of the account related to the policy, which pays the premium	Yes
67.	Mandate Account Number Name	Account Name related to the policy, which pays the premium	Yes
68.	No Of Debits (In last 12 months)	Number of Debit transactions in the 12 months preceding the first reported transaction	Yes
69.	Total Debit Amount (In last 12 months)	Total amount of debit transactions in the 12 months preceding the first reported transaction	Yes
70.	No Of Credits (In last 12 months)	Number of credit transactions in the 12 months preceding the first reported transaction	Yes
71.	Total Credit Amount (In last 12 months)	Total amount of credit transactions in the 12 months preceding the first reported transaction	Yes
72.	No Of Cash Transaction (In last 12 months)	Number of cash transactions in the 12 months preceding the first reported transaction	Yes
73.	Total Cash Deposit (In last 12 months)	Total credit amount in the 12 months preceding the first reported transaction	Yes
74.	Total Cash Withdrawal (In last 12 months)	Total debit amount in cash in the 12 months preceding the first reported transaction	Yes

Policy PersonThe customers and non-customers should beRelationshiplinked to the policy





#	Column Name	Description	Mandatory
75.	Policy Number	Policy Numbers of all the policies held by the customer	Yes
76.	Relationship Type	How the customer / non-customer is related to the mentioned Policy number (Primary Account Holder, Secondary Account Holder, Authorised Signatory, Beneficiary, Nominee, Guarantor)	Yes
77.	Individual / Non- Individual	Specify if the KYC of the linked person is individual or non-individual	Yes
78.	Unique Reference Number	Specify the UCIC of the KYC of the linked person	Yes, if the linked person is a customer
79.	Name of non-customer	Specify the name of the non-customer, the details need to be provided as simplified KYC	Yes, if the linked person is a non-customer

## 2.3.1.2 KYC Profile – Entities (KC4)

This table provides the format for reporting the KYC profile of entities customers.

#### Table 25: KYC Profile - Entities (KC4)

#	Column Name	Description	Mandatory
	Entity profile		
1.	UCIC	Unique customer ID number	Yes
2.	Entity Name	Name of the Entity	Yes
3.	Mobile Number	Mobile number of the account holder	Yes (Threshold)
4.	Telephone Number	Landline phone number of the entity	No
5.	Email ID	Email ID of the customer	No
6.	Company website	Link to the official company website	No
7.	Address Line1	Address Line1 as part of Trading address of the entity.	Yes
8.	Locality	Locality as part of Trading address of the entity.	Yes
9.	Country	Country as part of Trading address of the entity.	Yes



#	Column Name	Description	Mandatory
		Pin Code as part of Trading address of the entity.	
1		Please Note:	
		Portal:	
10.	Pin Code	Indian Addresses: The Pin-code will be validated against metadata maintained by FIU and will be available as dropdown.	Yes
		Non-Indian Addresses: The Pin-code will be a free text field.	
		Bulk files:	
		Separate fields are provisioned for Indian and Non-Indian addresses.	
		State as part of Trading address of the entity.	
	State	Please Note:	
		Portal:	
11.		Indian Addresses: The State will be validated against metadata maintained by FIU and will be available as dropdown.	Yes
		Non-Indian Addresses: The State will be a free text field and mandatory field will become non-mandatory.	
		Bulk files:	
		Separate fields are provisioned for Indian and Non-Indian addresses.	
	District	District as part of Trading address of the entity.	
12.		Please Note:	Yes
		Portal:	
		Indian Addresses: The district will be validated against metadata maintained	



#	Column Name	Description	Mandatory
		by FIU and will be available as dropdown.	
		Non-Indian Addresses: The district will be a free text field and mandatory field will become non-mandatory.	
		Bulk files:	
		Separate fields are provisioned for Indian and Non-Indian addresses.	
		City / Village / Town as part of Trading address of the entity.	
		Please Note:	
		Portal:	
13.	City / Village / Town	Indian Addresses: The City / Village / Town will be validated against metadata maintained by FIU and will be available as dropdown.	Yes
		Non-Indian Addresses: The City / Village / Town will be a free text field and mandatory field will become non- mandatory.	
		Bulk files:	
		Separate fields are provisioned for Indian and Non-Indian addresses.	
	Curtanian Tana	What type of entity is the customer (LLC/ Pvt. Limited/ HUF/ Partnership/Etc.)	No.
14.	Customer Type	If the customer type is selected as 'Other', RE should provide the other customer type	Yes
15.	Other Customer Type	If the customer type is selected as 'Other', RE should provide the other customer type	Yes, If the customer type is selected as 'Other'
16.	Customer Risk Level	Risk level assigned to the customer as per most recent risk assessment (Low/ Medium/ High)	Yes



#	Column Name	Description	Mandatory
17.	On-boarding Date	Date of the onboarding of the account holder	Yes
18.	Last KYC Date	Date of the most recent KYC assessment of the customer	Yes
19.	Date of Incorporation	Date of incorporation of the customer	No
20.	Registered Address Line1	Address Line1 as part of Registered Address of Entity	Yes (Threshold)
21.	Registered Locality	Locality as part of Registered Address of Entity	Yes (Threshold)
22.	Registered Country	Country as part of Registered Address of Entity	Yes (Threshold)
23.	Registered Pin Code	<ul> <li>Pin Code as part of Registered Address of Entity</li> <li><u>Please Note:</u></li> <li>Portal:</li> <li>Indian Addresses: The Pin-code will be validated against metadata maintained by FIU and will be available as dropdown.</li> <li>Non-Indian Addresses: The Pin-code will be a free text field.</li> <li>Bulk files:</li> <li>Separate fields are provisioned for Indian and Non-Indian addresses.</li> </ul>	Yes (Threshold)
24.	Registered State	State as part of Registered Address of Entity Please Note: Portal: Indian Addresses: The State will be validated against metadata maintained by FIU and will be available as dropdown.	Yes (Threshold)



#	Column Name	Description	Mandatory
		Non-Indian Addresses: The State will be a free text field.	
		Bulk files:	
		Separate fields are provisioned for Indian and Non-Indian addresses.	
		District as part of Registered Address of Entity	
		Please Note:	
		Portal:	
25.	Registered District	Indian Addresses: The district will be validated against metadata maintained by FIU and will be available as dropdown.	Yes (Threshold)
		Non-Indian Addresses: The district will be a free text field.	
		Bulk files:	
		Separate fields are provisioned for Indian and Non-Indian addresses.	
		City / Village / Town as part of Registered Address of Entity	
		Please Note:	
		Portal:	
26.	Registered City / Village / Town	Indian Addresses: The City / Village / Town will be validated against metadata maintained by FIU and will be available as dropdown.	Yes (Threshold)
		Non-Indian Addresses: The City / Village / Town will be a free text field	
		Bulk files:	
		Separate fields are provisioned for Indian and Non-Indian addresses.	
27.	FCRA Status	Whether the account held is registered with FCRA (Yes/ No/ Not Available)	Yes



#	Column Name	Description	Mandatory
28.	FCRA Registration Number	FCRA Registration number of the account	Yes, if FCRA status is 'Yes'
29.	FCRA Registration State	State of FCRA registration of the account	Yes, if FCRA status is 'Yes'
30.	Lines of Business	Customer's line of Business	Yes (Threshold)
31.	Declaration (If UBO is not available)	If UBO is available, KYC details should be provided and linked to the Account with Relationship Type as 'UBO' in Account Person Relation or Policy Person Relation If the UBO (Ultimate Beneficiary owners) is not available, a declaration must be provided.	Yes (Threshold), when applicable

# **Entity Identifiers**

32.	Company ID Type	Dropdown of the Unique ID (CIN / FCRN / LLPIN / FLLPIN)	Yes, If Company ID Number is entered
33.	Company ID Number	Unique ID Number assigned to the customer (CIN / FCRN / LLPIN / FLLPIN / SEBI ID)	One out of the 5 identifiers (Unique Identification number, GSTIN, PAN, TAN, No identifier available) is mandatory
34.	GSTIN	GST ID number of the entity	One out of the 5 identifiers (Unique Identification number, GSTIN, PAN, TAN, No identifier available) is mandatory
35.	PAN	PAN of the entity	One out of the 5 identifiers (Unique Identification number, GSTIN, PAN, TAN, No identifier available) is mandatory Declaration stating PAN does not exist



#	Column Name	Description	Mandatory
36.	Declaration (If PAN is not available)	Declaration to be provided by RE if PAN of the entity is not available	Yes, If PAN is not available
37.	PEKRN	PEKRN of the entity	No
38.	TAN	, TAN of the entity	One out of the 5 identifiers (Unique Identification number, GSTIN, PAN, TAN, No identifier available) is mandatory
39.	No identifier available	No identifier available Flag to be checked if No identifier is available for the Entity	One out of the 5 identifiers (Unique Identification number, GSTIN, PAN, TAN, No identifier available) is mandatory Threshold Based mandatory
40.	IEC	Import export code of the account holder If IEC is not available, declaration should be provided that it is not available.	No
41.	Declaration (If IEC is not available)	Declaration to be provided by RE if IEC of the entity is not available	Yes, If IEC is not available
	Policy Profile	To be filled for every Policy held by the reported customer within the RE	
42.	Policy Type	Type of policy of all the policies held by the customer	Yes
43.	Policy Number	Policy Numbers of all the policies held by the customer	Yes
44.	Policy Status	Status of the policy (Active, Dormant, Closed)	Yes
45.	Date of policy opening	Starting date of the policy	Yes
46.	Date of policy closing	Closing date of the policy	Yes, In case of closed accounts
			l



#	Column Name	Description	Mandatory
47.	Branch code of policy	Branch ID where policy was started	Yes
48.	Mandate Account Number	Account number related to the policy, which pays the premium	Yes
49.	Mandate Account IFSC	Account IFSC of the account related to the policy, which pays the premium	Yes
50.	Mandate Account Holder Name	Account Name related to the policy, which pays the premium	Yes
51.	No Of Debits (In last 12 months)	Number of Debit transactions in the 12 months preceding the first reported transaction	Yes
52.	Total Debit Amount (In last 12 months)	Total amount of debit transactions in the 12 months preceding the first reported transaction	Yes
53.	No Of Credits (In last 12 months)	Number of credit transactions in the 12 months preceding the first reported transaction	Yes
54.	Total Credit Amount (In last 12 months)	Total amount of credit transactions in the 12 months preceding the first reported transaction	Yes
55.	No Of Cash Transaction (In last 12 months)	Number of cash transactions in the 12 months preceding the first reported transaction	Yes
56.	Total Cash Deposit (In last 12 months)	Total credit amount in the 12 months preceding the first reported transaction	Yes
57.	Total Cash Withdrawal (In last 12 months)	Total debit amount in cash in the 12 months preceding the first reported transaction	Yes
	Policy Person Relationship	The customers and non-customers should be linked to the policy	
58.	Policy Number	Policy Numbers of all the policies held by the customer	Yes
59.	Relationship Type	How the customer / non-customer is related to the mentioned policy number	Yes



#	Column Name	Description	Mandatory
		(Life Assured / Proposer / Beneficiary / Assignee)	
60.	Individual / Non- Individual	Specify if the KYC of the linked person is individual or non-individual	Yes
61.	Unique Reference Number	Specify the UCIC of the KYC of the linked person	Yes, if the linked person is a customer
62.	Name of non- customer	Specify the name of the non-customer, the details need to be provided as simplified KYC	Yes, if the linked person is a non-customer

# 2.3.1.3 KYC Profile – Individual Non-Customers (KCS1)

This table provides the format for reporting the KYC profile of individuals who are not the customers of the RE.

#	Column Name	Description	Mandatory
1.	First Name	First name of the individual	Yes
2.	Middle Name	Middle name of the individual	No
3.	Last Name	Last name of the individual	No
4.	Declaration (If Last name is not available)	Declaration to be provided by RE if Last Name of the individual is not available	Yes, if Last name is not available
5.	Date of Birth	Date of Birth of the individual	No
6.	PAN	PAN of the account	No
7.	Declaration (If PAN is not available)	Declaration to be provided by RE if PAN of the individual is not available	Yes, If PAN is not available
8.	PEKRN	PAN Exempt Investor Category Number of the individual	No
9.	CKYC Number	CKYC Number of the Individual	No Declaration stating CKYC Number does not exist
10.	Declaration (If CKYC is not available)	Declaration to be provided by RE if CKYC Number of the individual is not available	Yes, If CKYC is not available

#### Table 26: KYC profile - Individual Non-customers



#	Column Name	Description	Mandatory
11.	Passport Number	Passport Number of the individual	No
12.	NREGA Card	NREGA Card number of the individual	No
13.	Voter ID	Voter ID number of the individual	No
14.	Drivers License Number	Driver's License ID of the individual	No
15.	NPR	National Population Registry of the individual	No
16.	Identity verified using Aadhaar ID	Identity verified using Aadhaar ID Flag	No
17.	DIN / DPIN	Director ID number in case the individual is a director	No
18.	Address Line1	Address Line1 as part of Individual's Address	No
19.	Locality	Locality as part of Individual's Address	No
20.	Country	Country as part of Individual's Address	No
21.	Pin Code	<ul> <li>Pin Code as part of Individual's Address</li> <li>Please Note:</li> <li>Portal:</li> <li>Indian Addresses: The Pin-code will be validated against metadata maintained by FIU and will be available as dropdown.</li> <li>Non-Indian Addresses: The Pin-code will be a free text field.</li> <li>Bulk files:</li> <li>Separate fields are provisioned for</li> </ul>	No
22.	State	Indian and Non-Indian addresses.         State as part of Individual's Address         Please Note:         Portal:         Indian Addresses: The State will be validated against metadata maintained	No



#	Column Name	Description	Mandatory
		by FIU and will be available as dropdown.	
		<b>Non-Indian Addresses:</b> The State will be a free text field and mandatory field will become non-mandatory.	
		Bulk files:	
		Separate fields are provisioned for Indian and Non-Indian addresses.	
		District as part of Individual's Address	
		Please Note:	
		Portal:	
23.	District	Indian Addresses: The district will be validated against metadata maintained by FIU and will be available as dropdown.	No
		Non-Indian Addresses: The district will be a free text field and mandatory field will become non-mandatory.	
		Bulk files:	
		Separate fields are provisioned for Indian and Non-Indian addresses.	
		City / Village / Town as part of Individual's Address	
		Please Note:	
		Portal:	
24.	City / Village / Town	Indian Addresses: The City / Village / Town will be validated against metadata maintained by FIU and will be available as dropdown.	No
		<b>Non-Indian Addresses:</b> The City / Village / Town will be a free text field and mandatory field will become non- mandatory.	
		Bulk files:	



#	Column Name	Description	Mandatory
		Separate fields are provisioned for Indian and Non-Indian addresses.	
25.	Secondary Address Line1	Address Line1 as part of Secondary Address of Entity	No
26.	Locality	Locality as part of Secondary Address of Entity	No
27.	Country	Country as part of Secondary Address of Entity	No
28.	Pin Code	<ul> <li>Pin Code as part of Secondary Address of Entity</li> <li>Please Note:</li> <li>Portal:</li> <li>Indian Addresses: The Pin-code will be validated against metadata maintained by FIU and will be available as dropdown.</li> <li>Non-Indian Addresses: The Pin-code will be a free text field.</li> <li>Bulk files:</li> <li>Separate fields are provisioned for Indian and Non-Indian addresses.</li> </ul>	No
29.	State	State as part of Secondary Address of Entity Please Note: Portal: Indian Addresses: The State will be validated against metadata maintained by FIU and will be available as dropdown. Non-Indian Addresses: The State will be a free text field. Bulk files: Separate fields are provisioned for Indian and Non-Indian addresses.	No



#	Column Name	Description	Mandatory
		District as part of Secondary Address of Entity	
		Please Note:	
		Portal:	
30.	District	Indian Addresses: The district will be validated against metadata maintained by FIU and will be available as dropdown.	No
		Non-Indian Addresses: The district will be a free text field.	
		Bulk files:	
		Separate fields are provisioned for Indian and Non-Indian addresses.	
		City / Village / Town as part of Individual's Address	
		Please Note:	
		Portal:	
31.	City / Village / Town	Indian Addresses: The City / Village / Town will be validated against metadata maintained by FIU and will be available as dropdown.	No
		<b>Non-Indian Addresses:</b> The City / Village / Town will be a free text field	
		Bulk files:	
		Separate fields are provisioned for Indian and Non-Indian addresses.	
32.	Mobile Number	Mobile number of the individual	No

# 2.3.1.4 KYC Profile – Non-Individual Non-Customers (KCS2)

This table provides the format for reporting the KYC profile of non-individuals who are not the customers of the RE.

#	Column Name	Description	Mandatory
1.	Full Name	Full legal name of the Entity	Yes
2.	Company ID Type	Dropdown of Company ID Type (CIN/ FCRN/ LLPIN/ FLLPIN)	Yes, If Company ID Number is entered
3.	Company ID Number	Unique Company Identification number of the entity	No
4.	GSTIN	GSTIN of the entity	No
5.	PAN	PAN of the account holder	No
6.	Declaration (If PAN is not available)	Declaration to be provided by RE if PAN of the Entity is not available	Yes, If PAN is not available
7.	PEKRN	PAN Exempt Investor Category Number of the Entity	No
8.	Registered Address Line1	Address Line1 as part of Registered Address of Entity	No
9.	Locality	Locality as part of Registered Address of Entity	No
10.	Country	Country as part of Registered Address of Entity	No
		Pin Code as part of Registered Address of Entity	
		Please Note:	
		Portal:	
11.	Pin Code	Indian Addresses: The Pin-code will be validated against metadata maintained by FIU and will be available as dropdown.	No
		Non-Indian Addresses: The Pin-code will be a free text field.	
		Bulk files:	
		Separate fields are provisioned for Indian and Non-Indian addresses.	
12.	State	State as part of Registered Address of Entity	No

#### Table 27: KYC profile - Non-individual Non-customers



#	Column Name	Description	Mandatory
		Please Note:	
		Portal:	
		Indian Addresses: The State will be validated against metadata maintained by FIU and will be available as dropdown.	
		Non-Indian Addresses: The State will be a free text field.	
		Bulk files:	
		Separate fields are provisioned for Indian and Non-Indian addresses.	
		District as part of Registered Address of Entity	
		Please Note:	
		Portal:	
13.	District	Indian Addresses: The district will be validated against metadata maintained by FIU and will be available as dropdown.	No
		Non-Indian Addresses: The district will be a free text field.	
		Bulk files:	
		Separate fields are provisioned for Indian and Non-Indian addresses.	
		City / Village / Town as part of Registered Address of Entity	
		Please Note:	
		Portal:	
14.	City / Village / Town	Indian Addresses: The City / Village / Town will be validated against metadata maintained by FIU and will be available as dropdown.	No
		Non-Indian Addresses: The City / Village / Town will be a free text field	



#	Column Name	Description	Mandatory
		Bulk files:	
		Separate fields are provisioned for Indian and Non-Indian addresses.	
15.	Secondary Address Line1	Address Line1 as part of Secondary Address of Entity	No
16.	Locality	Locality as part of Secondary Address of Entity	No
17.	Country	Country as part of Secondary Address of Entity	No
		Pin Code as part of Secondary Address of Entity	
		Please Note:	
		Portal:	
18.	Pin Code	Indian Addresses: The Pin-code will be validated against metadata maintained by FIU and will be available as dropdown.	No
		Non-Indian Addresses: The Pin-code will be a free text field.	
		Bulk files:	
		Separate fields are provisioned for Indian and Non-Indian addresses.	
		State as part of Secondary Address of Entity	
		Please Note:	
		Portal:	
19.	State	Indian Addresses: The State will be validated against metadata maintained by FIU and will be available as dropdown.	No
		Non-Indian Addresses: The State will be a free text field.	
		Bulk files:	



#	Column Name	Description	Mandatory
		Separate fields are provisioned for Indian and Non-Indian addresses.	
		District as part of Secondary Address of Entity	
		Please Note:	
		Portal:	
20.	District	Indian Addresses: The district will be validated against metadata maintained by FIU and will be available as dropdown.	No
		Non-Indian Addresses: The district will be a free text field.	
		Bulk files:	
		Separate fields are provisioned for Indian and Non-Indian addresses.	
		City / Village / Town as part of Entity Address	
		Please Note:	
		Portal:	
21.	City / Village / Town	Indian Addresses: The City / Village / Town will be validated against metadata maintained by FIU and will be available as dropdown.	No
		<b>Non-Indian Addresses:</b> The City / Village / Town will be a free text field	
		Bulk files:	
		Separate fields are provisioned for Indian and Non-Indian addresses.	
22.	Mobile Number	Mobile number of the account holder (Option available to add multiple values)	No



### 2.3.2 Transaction Formats

## 2.3.2.1 STR Transaction Format (TS4)

This format is to be used by insurance companies to report suspicious transactions.

Table 28: Transaction Formats – Insurance (TS4)

#	Column Name	Description	Mandatory	
1.	Relationship Flag	Flag Indicating the relationship the entity in the report maintains with the RE (Customer/Non-Customer)	Yes	
2.	Transaction Date	Date of the transaction	Yes	
3.	Transaction Time	Time of the transaction	No	
4.	Transaction ID	Unique Transaction ID	Yes	
5.	Customer Name	Name of the Customer	Yes	
6.	Policy Number	Policy Number(s) on which the reported transaction(s) took place	Yes	
7.	EIA Number	Electronic Insurance Number related to the transaction	No	
8.	Transaction Amount	Amount of the transaction	Yes	
9.	Transaction Type	Whether transaction was a debit or a credit transaction	Yes	
10.	Mandate Account Number	Account number which is connected to the folio (Option available to add multiple values)	Yes	
11.	Mandate Account IFSC	IFSC of the Account which is connected to the folio (Option available to add multiple values)	Yes	
12.	Payment Mode	What instrument/ channel was used to conduct the transaction (Cash/ Cheque/DD/Card/POS/ NEFT/ RTGS/ UPI/ IMPS/ Wallet)	Yes	



#	Column Name	Description	Mandatory	
13.	Transaction Branch ID	ID of the branch at which transaction was conducted in the case where Payment Mode is <b>Cash</b>	Yes, if Payment Mode is cash	
14.	Instrument ID	ID of the instrument used to conduct transaction in the case where payment mode is <b>Cash/Cheque/DD</b>	Yes, if Payment mode is cash/cheque/DD	
15.	Issuing Bank Name	Name of the bank which issued the card used to conduct the reported transaction in the case where payment mode is <b>Card/POS</b>	No	
16.	Issuing Bank Country	Country of the bank which issued the card used to conduct the reported transaction in the case where payment mode is <b>Card/POS</b>	No	
17.	Card Number	Card number of the card used to conduct transaction in the case where payment mode is <b>Card/POS</b>	No	
18.	IFSC	IFSC Number(s) on which the reported transaction(s) took place in case payment mode is <b>NEFT/RTGS</b>	No	
19.	Account Number	Account Number(s) on which the reported transaction(s) took place in case payment mode is <b>NEFT/RTGS</b>	No	
20.	VPA	Unique VPA of the entity conducting the reported transaction in case payment mode is UPI	No	
21.	Mobile Number	Mobile number of the entity conducting the reported transaction in case payment mode is IMPS	No	
22.	Wallet Name	Name of the wallet used for the transaction in case payment mode is Wallet	Yes (Threshold)	
23.	Premium Type	Is the premium type Pay-in/ Pay-out	Yes	
24.	Pay-in Type	Is the transaction regular or advance	Yes, if Premium Type is Pay-in	



#	Column Name	Description	Mandatory	
25.	Pay-out Type	Is the transaction upon maturity or pre-mature	Yes, if Premium Type is Pay-out	

## 2.3.2.2 General Transaction Format (GT1)

This format will be used in scenarios where the above-mentioned reporting formats do not apply.

#	Column Name	Description	Mandatory
1.	Relationship Flag	Flag indicating the relationship that the entity in the report maintains with the RE(Customer/Non-Customer)	Yes
2.	Transaction Date	Date of the transaction	Yes
3.	Transaction Time	Time of the transaction	No
4.	Transaction ID	Unique Transaction ID	Yes
5.	Sender Name	Name of the entity sending the reported funds (Not Available Flag)	Yes (Threshold)
6.	Sender Account Number	Account number of the entity sending the reported funds (Not Available Flag)	Yes (Threshold)
7.	Sender Mobile Number	Mobile number of the sender of the reported funds	Yes (Threshold)
8.	Sender IFSC	IFSC Code/ branch ID of the sender of the reported funds (Not Available Flag)	Yes (Threshold)
9.	Beneficiary Name	Name of the entity receiving the reported funds (Not Available Flag)	Yes (Threshold)
10.	Beneficiary Mobile Number	Mobile number of the beneficiary of the reported funds	Yes (Threshold)
11.	Beneficiary Account Number	Account number of the entity receiving the reported funds (Not Available Flag)	Yes (Threshold)
12.	Beneficiary IFSC	IFSC code/ Branch ID of the receiver of the reported funds (Not Available Flag)	Yes (Threshold)
13.	Instrument Type	What instrument/ channel was used to conduct the transaction (Cash / Cheque / DD / POS /	Yes

## Table 29: General Transaction Format (GT1)



#	Column Name	Description	Mandatory
		Card/Internet Banking/Internal Transfer/Clearing Houser/E-Commerce)	
14.	Instrument ID Number	ID of the instrument used to conduct the reported transaction	Yes, if the instrument type is / Cheque / DD / POS / Card
15.	Instrument Issuer Institute Name	Name of the Institute which issued the Instrument used to conduct the reported transaction	No
16.	Purpose of Transaction	Purpose of the transaction	No
17.	Amount (INR)	Amount of the transaction in Indian Rupee	Yes
18.	Amount (FC)	Amount of the transaction in FC (if applicable)	No
19.	FC Code	FC Code (if applicable)	No
20.	Transaction Type	Indicates if the transaction is credit or debit.	No

## 2.3.2.3 Counterfeit Currency Transaction (CC1)

This transaction profile will be filled in the scenario the RE wishes to report a counterfeit currency transaction.

#### Table 30: Counterfeit Currency Transaction (CC1

#	Column Name	Description	Mandatory
	Counterfeit Transaction Details	This is used to capture the details of counterfeit transaction.	

1.	Transaction ID	Unique Transaction ID	Yes
2.	Date of Detection	Date of the transaction	Yes
3.	Detected At	Location of detection of counterfeit instrument	Yes
4.	Branch or CAM ID	ID of the branch where the transaction was conducted	Yes
5.	Total Amount of Transaction	The total amount of the transaction involved in detection of counterfeit currency	Yes



#	Column Name	Description	Mandatory
6.	Tendering Person Name	Name of the entity depositing the counterfeit instrument	No
7.	Tendering Person PAN Number (Non- customer)	Number of counterfeit instruments detected	Yes
8.	Declaration (If Tendering Person PAN Number is not available)	Declaration (If Tendering Person PAN Number is not available)	Declaration to be provided by RE if PAN of the Tendering Person PAN is not available
9.	FICN / Fake Foreign Currency Face Value	The fake Indian currency note, or fake foreign currency note value. This amount should reconcile with the sum of fake currency values provided in counterfeit details.	Yes
10.	Narration	Free text narration summarising the report	Yes
11.	Account Number	Account Number(s) on which the reported transaction(s) took place	No
12.	Account Holder	Name of the account holder in whose account the counterfeit funds were being deposited	No
13.	Police Informed	Whether the police were informed of the detection of counterfeit Instrument (Yes/ No/ N.A.)	Yes
14.	FIR Details	If the police department has been informed and FIR has been registered, provide details of the FIR filed	No
	Counterfeit	This is used to enter the details of the counterfeit	1

**Instruments Details** instruments involved in the transaction.

15.	Transaction ID	Unique Transaction ID	Yes
16.	Instrument Type	What instrument was detected to be counterfeit. Acceptable Values are Cash Cheque, DD, Others	Yes
17.	Instrument Serial Numbers	Serial number(s) of the counterfeit instrument(s) detected	No



#	Column Name	Description	Mandatory
18.	Instrument Denomination	What is the denomination of the counterfeit currency, in case the Counterfeit Instrument Type is Cash Multiple denominations are allowed. The sum of all such fake currency values should reconcile with the FICN / FCRN Face Value provided in transaction details.	Yes, if Counterfeit Instrument Type is Cash
19.	Instrument Count	Number of counterfeit instruments detected	Yes
20.	Currency Code	The currency code of the counterfeit instrument, if the 'Counterfeit Instrument Type' is 'Cash'	No
21.	Other Instrument Type	The instrument type, if the 'Counterfeit Instrument Type' is 'Other'	No
22.	Amount	The total amount of the transaction involved in detection of counterfeit currency	Yes

## 2.3.2.4 Cross Border Wire Transfer (CB1)

This transaction profile will be filled in the scenario a bank wishes to report a cross-border wire transfer.

#	Column Name	Description	Mandatory
1.	Transaction Date	Date of the transaction	Yes
2.	Transaction Time	Time of the transaction	No
3.	Transaction ID	Unique Transaction ID	Yes
4.	Amount in Transaction Currency	Amount of the transaction in Foreign Currency	Yes
5.	Transaction currency	Foreign Currency Code	Yes
6.	Amount in INR	Amount of the transaction in Indian Rupee	Yes
7.	Sender Name	Name of the entity sending the reported funds	Yes
8.	Sender Account Number	Account number of the entity sending the reported funds	Yes, if the Sender Identifier Type


Table 31: Cross Border Wire transfer (CB1)



#	Column Name	Description	Mandatory
			is Account Number
9.	Sender Identifier Number	ID number of the entity sending the reported funds	Yes, if the Sender Identifier Type is Other ID
10.	Sender Identifier Type	Identity Type of the Sender (Account number/ Address / PAN / Passport/ Others)	Yes
11.	Sender's Other Identifier Type	If Sender Identifier Type is 'Others', provide the description of the identifier type	Yes, if the Sender Identifier Type is 'Others'
12.	Beneficiary Name	Name of the entity receiving the reported funds	Yes
13.	Beneficiary Account Number	Account number of the entity receiving the reported funds	Yes (Threshold)
14.	Beneficiary Identifier Type	Identity Type of the Beneficiary (Account number/ Address / PAN / Passport/Others)	Yes
15.	Beneficiary's Other Identifier Type	If Beneficiary Identifier Type is 'Others', provide the description of the identifier type	Yes, if the Beneficiary Identifier Type is 'Others'
16.	Beneficiary Identifier Number	ID number of the entity sending the reported funds	Yes, if the Beneficiary Identifier Type is PAN or Passport
17.	Sender Address 1	Sender Address 1 as part of address of the entity sending the reported funds.	Yes, if the Sender Identifier Type is Address
18.	Sender Address Locality	Sender Address Locality as part of address of the entity sending the reported funds	Yes, if the Sender Identifier Type is Address
19.	Sender Address Country	Sender Address Country as part of address of the entity sending the reported funds	Yes, if the Sender



#	Column Name	Description	Mandatory
			Identifier Type is Address
		Sender Address Pin Code as part of address of the entity sending the reported funds.	
		Please Note:	
		Portal:	
20.	Sender Address Pin Code	Indian Addresses: The Pin-code will be validated against metadata maintained by FIU and will be available as dropdown.	Yes, if the Sender Identifier Type
		Non-Indian Addresses: The Pin-code will be a free text field and mandatory field will become non-mandatory.	is Address
		Bulk files:	
		Separate fields are provisioned for Indian and Non-Indian addresses.	
	Sender Address State	Sender Address State as part of address of the entity sending the reported funds.	
		Please Note:	
		Portal:	
21.		Indian Addresses: The State will be validated against metadata maintained by FIU and will be available as dropdown.	Yes, if the Sender Identifier Type
		Non-Indian Addresses: The State will be a free text field and mandatory field will become non-mandatory.	is Address
		Bulk files:	
		Separate fields are provisioned for Indian and Non-Indian addresses.	
22.	Sender Address	Sender Address District as part of address of the entity sending the reported funds.	Yes, if the Sender
	District	Please Note:	Identifier Type
		Portal:	is Address



#	Column Name	Description	Mandatory
		Indian Addresses: The district will be validated against metadata maintained by FIU and will be available as dropdown.	
		Non-Indian Addresses: The district will be a free text field and mandatory field will become non-mandatory.	
		Bulk files:	
		Separate fields are provisioned for Indian and Non-Indian addresses.	
		Sender Address City / Village / Town as part of address of the entity sending the reported funds.	
		Please Note:	
		Portal:	
23.	Sender Address City / Village / Town	Indian Addresses: The City / Village / Town will be validated against metadata maintained by FIU and will be available as dropdown.	Yes, if the Sender Identifier Type
		<b>Non-Indian Addresses:</b> The City / Village / Town will be a free text field and mandatory field will become non-mandatory.	is Address
		Bulk files:	
		Separate fields are provisioned for Indian and Non-Indian addresses.	
24.	Beneficiary Address 1	Beneficiary Address 1 as part of address of the entity receiving the reported funds.	Yes, if the Beneficiary Identifier Type is Address
25.	Beneficiary Address Locality	Beneficiary Address Locality as part of address of the entity receiving the reported funds	Yes, if the Beneficiary Identifier Type is Address
26.	Beneficiary Address Country	Beneficiary Address Country as part of address of the entity receiving the reported funds	Yes, if the Beneficiary Identifier Type is Address
27.	Beneficiary Address Pin Code	Beneficiary Address Pin Code as part of address of the entity receiving the reported funds.	Yes, if the Beneficiary



#	Column Name	Description	Mandatory
		Please Note: Portal:	Identifier Type is Address
		Indian Addresses: The Pin-code will be validated against metadata maintained by FIU and will be available as dropdown.	
		Non-Indian Addresses: The Pin-code will be a free text field and mandatory field will become non-mandatory.	
		Bulk files:	
		Separate fields are provisioned for Indian and Non-Indian addresses.	
		Beneficiary Address State as part of address of the entity receiving the reported funds.	
		Please Note:	
	Beneficiary Address State	Portal:	
28.		Indian Addresses: The State will be validated against metadata maintained by FIU and will be available as dropdown.	Yes, if the Beneficiary Identifier Type
		Non-Indian Addresses: The State will be a free text field and mandatory field will become non-mandatory.	is Address
		Bulk files:	
		Separate fields are provisioned for Indian and Non-Indian addresses.	
		Beneficiary Address District as part of address of the entity receiving the reported funds.	
		Please Note:	
29.	Beneficiary Address District	Portal:	Yes, if the
		Indian Addresses: The district will be validated against metadata maintained by FIU and will be available as dropdown.	Beneficiary Identifier Type is Address
		Non-Indian Addresses: The district will be a free text field and mandatory field will become non-mandatory.	



#	Column Name	Description	Mandatory
		Bulk files: Separate fields are provisioned for Indian and Non-Indian addresses.	
		Beneficiary Address City / Village / Town as part of address of the entity receiving the reported funds.	
		Please Note:	
		Portal:	
30.	Beneficiary Address City / Village / Town	Indian Addresses: The City / Village / Town will be validated against metadata maintained by FIU and will be available as dropdown.	Yes, if the Beneficiary Identifier Type
	City / Village / Town	<b>Non-Indian Addresses:</b> The City / Village / Town will be a free text field and mandatory field will become non-mandatory.	is Address
		Bulk files:	
		Separate fields are provisioned for Indian and Non-Indian addresses.	
31.	OBO Name	Name of any involved third parties on behalf of whom the transfer is conducted.	No
51.		In CB1 bulk upload template, the field name in column header is 'Name'	NO
32.	Address Line 1	Address Line1 as part of Address of any involved OBO parties	No
33.	Country	Locality as part of Address of any involved OBO parties	No
34.	PIN Code	Country as part of Address of any involved OBO parties	No
		Pin Code as part of Address of any involved OBO parties	
		Please Note:	
35.	Locality	Portal:	No
		Indian Addresses: The Pin-code will be validated against metadata maintained by FIU and will be available as dropdown.	




#	Column Name	Description	Mandatory
		Non-Indian Addresses: The Pin-code will be a free text field.	
		Bulk files:	
		Separate fields are provisioned for Indian and Non-Indian addresses.	
		State as part of Address of any involved OBO parties	
		Please Note:	
		Portal:	
36.	State	Indian Addresses: The State will be validated against metadata maintained by FIU and will be available as dropdown.	No
		Non-Indian Addresses: The State will be a free text field and mandatory field will become non-mandatory.	
		Bulk files:	
		Separate fields are provisioned for Indian and Non-Indian addresses.	
		District as part of Address of any involved OBO parties	
		Please Note:	
		Portal:	
37.	District	Indian Addresses: The district will be validated against metadata maintained by FIU and will be available as dropdown.	No
		Non-Indian Addresses: The district will be a free text field and mandatory field will become non-mandatory.	
		Bulk files:	
		Separate fields are provisioned for Indian and Non-Indian addresses.	
38.	City / Village / Town	City / Village / Town as part of Address of any involved OBO parties	No



#	Column Name	Description	Mandatory		
		Please Note:			
	Portal:				
		Indian Addresses: The City / Village / Town will be validated against metadata maintained by FIU and will be available as dropdown.			
		<b>Non-Indian Addresses:</b> The City / Village / Town will be a free text field and mandatory field will become non-mandatory.			
		Bulk files:			
		Separate fields are provisioned for Indian and Non-Indian addresses.			
		ID of any involved OBO parties.			
39.	OBO ID	In CB1 bulk upload template, the field name in column header is 'ID'	No		
40.	Sender Bank BIC	BIC of the sender bank	BIC or Bank Name to be provided mandatorily for Sender bank		
41.	Sender Bank Name	Name of the sender bank	BIC or Bank Name to be provided mandatorily for Sender bank		
42.	Beneficiary Bank BIC	BIC of the beneficiary bank	BIC or Bank Name to be provided mandatorily for Beneficiary bank		
43.	Beneficiary Bank Name	Name of the beneficiary bank	BIC or Bank Name to be provided mandatorily		



#	Column Name	Description	Mandatory
			for Beneficiary bank
44.	Sender Correspondent Bank BIC	BIC of the sender correspondent bank, if applicable	No
45.	Sender Correspondent Bank Name	Name of the sender correspondent bank, if applicable	No
46.	Beneficiary Correspondent Bank BIC	BIC of the beneficiary correspondent bank, if applicable	No
47.	Beneficiary Correspondent Bank Name	Name of the beneficiary correspondent bank, if applicable	No
48.	Third Reimbursement Institute Bank BIC	BIC of the third reimbursement institute bank, if applicable	No
49.	Third Reimbursement Institute Bank Name	Name of the third reimbursement institute bank, if applicable	No
50.	Intermediary Institute Bank BIC	BIC of the intermediary institute bank, if applicable	No
51.	Intermediary Institute Bank Name	Name of the intermediary institute bank, if applicable	No
52.	Transaction origin Country	Country of origin of the reported transaction	Yes
53.	Transaction Destination Country	Destination country of the reported transaction	Yes
54.	Transaction institution	Name of the Financial institution conducting the reported transaction	Yes
55.	Purpose Code (RBI Code) *	Code depicting the purpose of the reported transaction	Yes
56.	Swift Message Code	Code of the SWIFT message (MT103, MT202, MT202 COV etc.)	No
57.	Swift Message Text	Text of the SWIFT message	No



# 2.3.2.5 Cash at Branch (TC2)

This transaction profile will be filled in the scenario the RE wishes to report a cash transaction conducted at a branch.

#	Column Name	Description	Mandatory
1.	Relationship Flag	Flag Indicating the relationship the entity in the report maintains with the RE (Customer/Non-Customer)	Yes
2.	Transaction ID	Unique Transaction ID (It is inferred same as Receipt No. in case of Insurance RE)	Yes
3.	Transaction Date	Date of the transaction	Yes
4.	Transaction Time	Time of the transaction	No
5.	Account Number	Account Number(s) on which the reported transaction(s) took place. (Policy No. will be use in the case of Insurance RE)	Yes, for customers
6.	Transaction Amount	Amount Withdrawn/Deposited	Yes
7.	Deposit/Withdrawal	Whether the reported transaction was a deposit         or a withdrawal.         For Insurance RE- Deposit and Withdrawal can be         inferred for the following:         Yes         Deposit: Premium Payment, Repayment of Loan.         Withdrawal: Disbursement of Loan / all Claims /         Survival Benefits/Surrender.	
8.	Non-customer Reference Number	Identify the non-customer details	Yes, for Non- customers
9.	Instrument Type	What instrument Channel or Mode of Payment was used to conduct the transaction (Cash, DD, Cheque, Card)	Yes
10.	Instrument ID	ID of the instrument used to conduct the transaction	Yes, if the instrument type is Card
11.	Transaction Branch Code	ID of the branch where the transaction was conducted	Yes

Table 32: Cash at Branch (TC2)

#	Column Name	Description	Mandatory
12.	Third party PAN (Non-Customer)	PAN of the entity conducting the transaction in the case where the entity is not a customer of the RE	Yes, for Non- customers
13.	Declaration (If Third party PAN is not available)	Declaration to be provided by RE if Third party PAN is not available	Yes, If PAN is not available
14.	Branch Code of Account	Branch code of the account	Yes, for customers

## 2.3.3 Grounds of Suspicion (GS1)

Initial Display will show the KYC Profile. All but the last field will be Auto Populated by the system and will be non-editable in the GoS format.

#	Column Name	Description	Mandatory
1.	Name	Name of the entity to be reported	Auto Populated
2.	Address		Auto Populated
3.	PAN (mandatory) PAN to be provided or bank to attest 'not available'	PAN of the entity to be reported.	Auto Populated
4.	Unique ID (CKYC/GSTN/CIN)		Auto Populated
5.	Risk		Auto Populated
6.	Profession/ LOB		Auto Populated
7.	Income (per year)		Auto Populated
8.	Role (Main / associate)	If there are multiple entities mentioned in the STR the PO would identify the main person and the associated persons	To be filled by PO

Table 33: Grounds of Suspicion - KYC (GS1)

The second part will display the transactions which were reported. These transactions will be Auto Populated by the system and will be non-editable in the GoS format.

Table 34: Grounds of S	uspicion - Transactions (GS1)
------------------------	-------------------------------

Type of Transaction	Debit	Credit	Accounts	Amount (in INR)
Cash				
Card				
IMPS				
UPI				
NEFT/RTGS				
CBWT				
General Transaction				

The third part will display the policy profile of all reported policies in the following format. These fields will be Auto Populated by the system and will be non-editable in the GoS format.

Field		Description	Mandatory
Policy number		Reported policy Number	Auto Populated
Total debit in last 12	Number of transactions	Number of Debit transactions in the 12 months preceding the first reported transaction	Auto Populated
months	Amount (in INR)	Total amount of debit transactions in the 12 months preceding the first reported transaction	Auto Populated
Total credit in last 12	Number of transactions	Number of credit transactions in the 12 months preceding the first reported transaction	Auto Populated
months	Amount (in INR)	Total amount of credit transactions in the 12 months preceding the first reported transaction	Auto Populated
Total cash transactions	Number of transactions	Number of cash transactions in the 12 months preceding the first reported transaction	Auto Populated
in last 12 months	Deposit Amount (in INR)	Total credit amount in the 12 months preceding the first reported transaction	Auto Populated

Table 35: Grounds of Suspicion - Account Details (GS1)



F	Field	Description	Mandatory
	Withdrawal Amount (in INR)	Total debit amount in cash in the 12 months preceding the first reported transaction	Auto Populated

#### RE will be required to mention the below details of the fund flow on the reported transactions.

Field	Field Description	
Source of Funds	From whom did the concerned entity receive the funds which were reported	Yes
Destination of funds	To whom did the concerned entity send the funds which were reported	Yes

### RE will then be required to add tags to the report depending on suspicions

#### Table 37: Grounds of Suspicion - Tagging (GS1)

Field	Description	Mandatory
Suspicion due to	<ul> <li>A choice will need to be made from the 4 main sources of suspicion</li> <li>Proceeds of crime</li> <li>Unusual or complex transactions</li> <li>No economic rationale or bonafide purposes</li> <li>(Suspicion of) financing of terrorism</li> </ul>	Yes
Source of alert	A choice will need to be made from the 10 main sources of STR trigger	Yes
Red Flag Indicator	A choice will need to be made from a list which will be available as a drop down based on source selected above, as per applicable RE category	Yes
Type of suspicion	A choice will need to be made from a high-level dictionary which will be provided, with an option to add a new tag with approval of FIU	Yes

RE will then respond to queries that would be system generated based on the alerts selected above. RE will also add the detailed narration and if available, attachments.

Field	Description	Mandatory
Queries (One or more)	Based on the tags submitted under "Type of suspicion" by the RE, the system would prompt a set of relevant queries for the RE to answer. These queries would help the FIU understand the case better and support the respective LEA.	Yes
Narration	RE will be required to enter a narration, explaining the RE's point of view, explaining the reasons leading to the suspicion on the entity. This free text will be limited to 20,000 characters and will be expected to have the details of the entity, his suspicious activities and any information which might be relevant to the report	Yes
Attachments	RE will have an option to attach any documents to the report which may help the FIU or the relevant LEA in processing the report. Up to 5 attachments will be allowed to be attached, size of each not exceeding 5MB	Yes

Table 38: Grounds of Suspicion: Queries, Attachment and Narration (GS1)

## 2.4 Reporting Formats for Mutual Funds

#### 2.4.1 KYC Formats

This section covers the KYC formats, for both customers and non-customers, to be reported by Mutual Funds.

2.4.1.1 KYC Profile – Individuals (KC3)

This table provides the format for reporting the KYC profile of individual customers.

#### Table 39: KYC profile - individuals (KC3)

#	Column Name	Description	Mandatory
	Individual Details		

1.	First name	First name of the account holder	Yes
2.	Middle name	Middle name of the account holder	No
3.	Last name	Last name of the account holder	No, with declaration stating Last name does not exist



#	Column Name	Description	Mandatory
4.	Declaration (If Last name is not available)	Declaration to be provided by RE if Last Name of the account Holder is not available	Yes, if Last name is not available
5.	Gender	Gender of the account holder	Yes
6.	Nationality	Nationality of the account holder	Yes
7.	Name of Father	Account Holder's Father's Name	No
8.	Name of Mother	Account Holder's Mother's Name	No
9.	Spouse/Partner Name	Account Holder's Spouse's/Partner's Name	No
10.	Mobile Number	Mobile number of the account holder	Yes (Threshold)
11.	Alternate Mobile Number	Mobile number of the account holder	No
12.	Telephone Number	Landline Phone Number of the account holder	No
13.	Email ID	E-Mail ID of the account holder	No
14.	Date of Birth	Date of Birth of the account holder	Yes
15.	Primary Address 1	Primary Address 1 as part of primary address.	Yes
16.	Primary Address Locality	Primary Address Locality as part of primary address	Yes
17.	Primary Address Country	Primary Address Country as part of primary address	Yes
18.	Primary Address Pin Code	<ul> <li>Primary Address Pin Code as part of primary address.</li> <li><u>Please Note:</u></li> <li>Portal:</li> <li>Indian Addresses: The Pin-code will be validated against metadata maintained by FIU and will be available as dropdown.</li> <li>Non-Indian Addresses: The Pin-code will be a free text field and mandatory field will become non-mandatory.</li> </ul>	Yes



#	Column Name	Description	Mandatory
		Bulk files: Separate fields are provisioned for Indian and Non-Indian addresses.	
		Primary Address State as part of primary address.	Yes
		Please Note:	
		Portal:	
19.	Primary Address State	Indian Addresses: The State will be validated against metadata maintained by FIU and will be available as dropdown.	
		Non-Indian Addresses: The State will be a free text field and mandatory field will become non-mandatory.	
		Bulk files:	
		Separate fields are provisioned for Indian and Non-Indian addresses.	
		Primary Address District as part of primary address.	Yes
		Please Note:	
		Portal:	
20.	Primary Address District	Indian Addresses: The district will be validated against metadata maintained by FIU and will be available as dropdown.	
		Non-Indian Addresses: The district will be a free text field and mandatory field will become non-mandatory.	
		Bulk files:	
		Separate fields are provisioned for Indian and Non-Indian addresses.	
	Primary Address City /	Primary Address City / Village / Town	Yes
21.	Village / Town	as part of primary address. <u>Please Note:</u>	



#	Column Name	Description	Mandatory
		Portal: Indian Addresses: The City / Village / Town will be validated against metadata maintained by FIU and will be available as dropdown.	
		Non-Indian Addresses: The City / Village / Town will be a free text field and mandatory field will become non- mandatory.	
		Bulk files:	
		Separate fields are provisioned for Indian and Non-Indian addresses.	
22.	Secondary Address 1	Secondary Address 1 as part of Secondary address	No
23.	Secondary Address Locality	Secondary Address Locality as part of Secondary address	No
24.	Secondary Address Country	Secondary Address Country as part of Secondary address	No
25.	Secondary Address Pin Code	Secondary Address Pin Code as part of Secondary address. Please Note: Portal: Indian Addresses: The Pin-code will be validated against metadata maintained by FIU and will be available as dropdown. Non-Indian Addresses: The Pin-code will be a free text field and mandatory field will become non-mandatory. Bulk files: Separate fields are provisioned for Indian and Non-Indian addresses.	No
26.	Secondary Address State	Secondary Address State as part of Secondary address.	No



#	Column Name	Description	Mandatory
		<u>Please Note:</u> Portal:	
		Indian Addresses: The Pin-code will be validated against metadata maintained by FIU and will be available as dropdown.	
		Non-Indian Addresses: The Pin-code will be a free text field and mandatory field will become non-mandatory.	
		Bulk files:	
		Separate fields are provisioned for Indian and Non-Indian addresses.	
		Secondary Address District as part of Secondary address.	No
	Secondary Address District	Please Note:	
		Portal:	
27.		Indian Addresses: The Pin-code will be validated against metadata maintained by FIU and will be available as dropdown.	
		Non-Indian Addresses: The Pin-code will be a free text field and mandatory field will become non-mandatory.	
		Bulk files:	
		Separate fields are provisioned for Indian and Non-Indian addresses.	
		Secondary Address City / Village / Town as part of Secondary address.	No
28.	Secondary Address City / Village / Town	Please Note:	
		Portal:	
		Indian Addresses: The Pin-code will be validated against metadata maintained by FIU and will be available as dropdown.	



#	Column Name	Description	Mandatory
		Non-Indian Addresses: The Pin-code will be a free text field and mandatory field will become non-mandatory.	
		Bulk files:	
		Separate fields are provisioned for Indian and Non-Indian addresses.	

## Individual Identifiers

29.	UCIC	Unique Customer Identification Code	Yes
30.	PAN	PAN of the account holder	Yes (Threshold)
31.	Declaration (If PAN is not available)	Declaration to be provided by RE if PAN of the account Holder is not available	Yes, If PAN is not available
32.	PEKRN	PAN Exempt Investor Category Number of the account holder	No
33.	CKYC number	CKYC Number of the account holder	Yes (Threshold) in case PAN doesn't exist for the customer. No, in case of legacy customers
34.	Declaration (If CKYC is not available)	Declaration to be provided by RE if CKYC Number of the account Holder is not available	Yes, If CKYC is not available
35.	Passport Number	Passport Number of the account holder	Mandatory if the customer is NRE/NRO One out of the 6 (Passport/ NREGA card/ Voter ID/ Driver's License/ NPR/ Identity verified using Aadhaar ID) is mandatory in case both PAN and CKYC are not available. OVD list is subject to the regulatory body of the concerned RE



#	Column Name	Description	Mandatory
36.	NREGA Card	NREGA Card number of the account holder	One out of the 6 (Passport/ NREGA card/ Voter ID/ Driver's License/ NPR/ Identity verified using Aadhaar ID) is mandatory in case both PAN and CKYC are not available.
			OVD list is subject to the regulatory body of the concerned RE
37.	Voter ID	Voter ID number of the account holder	One out of the 6 (Passport/ NREGA card/ Voter ID/ Driver's License/ NPR/ Identity verified using Aadhaar ID) is mandatory in case both PAN and CKYC are not available. OVD list is subject to the regulatory body of
			the concerned RE
38.	Drivers License Number	Driver's License ID of the account holder	One out of the 6 (Passport/ NREGA card/ Voter ID/ Driver's License/ NPR/ Identity verified using Aadhaar ID) is mandatory in case both PAN and CKYC are not available.
			OVD list is subject to the regulatory body of the concerned RE
39.	NPR	National Population Registry of the account holder	One out of the 6 (Passport/ NREGA card/ Voter ID/ Driver's License/ NPR/ Identity verified using Aadhaar ID) is mandatory in case



#	Column Name	Description	Mandatory
			both PAN and CKYC are not available. OVD list is subject to the regulatory body of the concerned RE
40.	Identity verified using Aadhaar ID	Identity verified using Aadhaar ID Flag	One out of the 6 (Passport/ NREGA card/ Voter ID/ Driver's License/ NPR/ Identity verified using Aadhaar ID) is mandatory in case both PAN and CKYC are not available. OVD list is subject to the regulatory body of the concerned RE
41.	DIN/DPIN	Director ID number in case the individual is a director	No

## Individual Profile

42.	Customer Type	Type of individual is the customer. If the customer type is selected as 'Other', RE should provide the other customer type	Yes
43.	Other Customer Type	If the customer type is selected as 'Other', then RE needs to enter in this field.	Yes, If the customer type is selected as 'Other'
44.	Customer ID	Customer ID assigned to customer	Yes
45.	Employer Name	Name of the individual's employer	No
46.	Employer Address 1	Employer Address 1 as part of Address of the employer of the individual	No
47.	Employer Address Locality	Employer Address Locality as part of Address of the employer of the individual	No
48.	Employer Address Country	Employer Address Country as part of Address of the employer of the individual	No



#	Column Name	Description	Mandatory
		Employer Address Pin Code as part of Address of the employer of the individual.	No
		Please Note:	
		Portal:	
49.	Employer Address Pin Code	Indian Addresses: The Pin-code will be validated against metadata maintained by FIU and will be available as dropdown.	
		Non-Indian Addresses: The Pin-code will be a free text field.	
		Bulk files:	
		Separate fields are provisioned for Indian and Non-Indian addresses.	
		Employer Address State as part of Address of the employer of the individual.	No
		Please Note:	
		Portal:	
50.	Employer Address State	Indian Addresses: The State will be validated against metadata maintained by FIU and will be available as dropdown.	
		Non-Indian Addresses: The State will be a free text field.	
		Bulk files:	
		Separate fields are provisioned for Indian and Non-Indian addresses.	
		Employer Address District as part of Address of the employer of the individual.	No
51.	Employer Address District	Please Note:	
		Portal:	
		Indian Addresses: The district will be validated against metadata maintained	



#	Column Name	Description	Mandatory
		by FIU and will be available as dropdown.	
		Non-Indian Addresses: The district will be a free text field.	
		Bulk files:	
		Separate fields are provisioned for Indian and Non-Indian addresses.	
		Employer Address City / Village / Town.	No
		Please Note:	
		Portal:	
52.	Employer Address City / Village / Town	Indian Addresses: The City / Village / Town will be validated against metadata maintained by FIU and will be available as dropdown.	
		Non-Indian Addresses: The Pin-code will be a free text field.	
		Bulk files:	
		Separate fields are provisioned for Indian and Non-Indian addresses.	
		Type of Business/Occupation	
53.	Occupation	Individual's business/Occupation (Private Sector, Self Employed, Government sector - Public, Government Sector - Central, Government sector - State Professional, Retired, Housewife, Student, Others (Along with a free text field).	No
54.	Other Occupation	If Type of Business/Occupation is selected as 'Others', then RE needs to enter in this field.	Yes, If Occupation is selected as 'Others'
55.	Date of Customer On- boarding	Date on which the customer first opened an account with the RE	Yes
56.	Annual Income (INR)	Customer's annual income	No



#	Column Name	Description	Mandatory
57.	Customer Risk Level	Risk level assigned to the customer as per last risk assessment (Low/ Medium/ High)	Yes
58.	Date of last KYC / re-KYC	Most recent date on which the KYC of the customer was conducted	Yes
	Policy Profile	To be filled for every Policy held by the reported customer within the RE	
59.	Policy Type	Type of policy of all the policies held by the customer	Yes
60.	Policy Number	Policy Numbers of all the policies held by the customer	Yes
61.	Policy Status	Status of the policy (Active, Dormant, Closed)	Yes
62.	Date of policy opening	Starting date of the policy	Yes
63.	Date of policy closing	Closing date of the policy	Yes, In case of closed accounts
64.	Branch code of policy	Branch ID where policy was started	Yes
65.	Mandate Account Number	Account number related to the policy, which pays the premium	Yes
66.	Mandate Account IFSC	Account IFSC of the account related to the policy, which pays the premium	Yes
67.	Mandate Account Number Name	Account Name related to the policy, which pays the premium	Yes
68.	No Of Debits (In last 12 months)	Number of Debit transactions in the 12 months preceding the first reported transaction	Yes
69.	Total Debit Amount (In last 12 months)	Total amount of debit transactions in the 12 months preceding the first reported transaction	Yes
70.	No Of Credits (In last 12 months)	Number of credit transactions in the 12 months preceding the first reported transaction	Yes



#	Column Name	Description	Mandatory
71.	Total Credit Amount (In last 12 months)	Total amount of credit transactions in the 12 months preceding the first reported transaction	Yes
72.	No Of Cash Transaction (In last 12 months)	Number of cash transactions in the 12 months preceding the first reported transaction	Yes
73.	Total Cash Deposit (In last 12 months)	Total credit amount in the 12 months preceding the first reported transaction	Yes
74.	Total Cash Withdrawal (In last 12 months)	Total debit amount in cash in the 12 months preceding the first reported transaction	Yes

## Policy Person Relationship

The customers and non-customers should be linked to the policy

75.	Policy Number	Policy Numbers of all the policies held by the customer	Yes
76.	Relationship Type	How the customer / non-customer is related to the mentioned Policy number (Primary Account Holder, Secondary Account Holder, Authorised Signatory, Beneficiary, Nominee, Guarantor)	Yes
77.	Individual / Non-Individual	Specify if the KYC of the linked person is individual or non-individual	Yes
78.	Unique Reference Number	Specify the UCIC of the KYC of the linked person	Yes, if the linked person is a customer
79.	Name of non-customer	Specify the name of the non-customer, the details need to be provided as simplified KYC	Yes, if the linked person is a non-customer

## 2.4.1.2 KYC Profile – Entities (KC4)

This table provides the format for reporting the KYC profile of entities customers.



Table 40: KYC Profile - Entities (KC4)

#	Column Name	Description	Mandatory
	Entity profile		
1.	UCIC	Unique customer ID number	Yes
2.	Entity Name	Name of the Entity	Yes
3.	Mobile Number	Mobile number of the account holder	Yes (Threshold)
4.	Telephone Number	Landline phone number of the entity	No
5.	Email ID	Email ID of the customer	No
6.	Company website	Link to the official company website	No
7.	Address Line1	Address Line1 as part of Trading address of the entity.	Yes
8.	Locality	Locality as part of Trading address of the entity.	Yes
9.	Country	Country as part of Trading address of the entity.	Yes
10.	Pin Code	Pin Code as part of Trading address of the entity.Please Note:Portal:Indian Addresses: The Pin-code will be validated against metadata maintained by FIU and will be available as dropdown.Non-Indian Addresses: The Pin-code will be a free text field.Bulk files:Separate fields are provisioned for Indian and Non-Indian addresses.	Yes
11.	State	State as part of Trading address of the entity. <u>Please Note:</u> Portal:	Yes



#	Column Name	Description	Mandatory
		Indian Addresses: The State will be validated against metadata maintained by FIU and will be available as dropdown.	
		Non-Indian Addresses: The State will be a free text field and mandatory field will become non-mandatory.	
		Bulk files:	
		Separate fields are provisioned for Indian and Non-Indian addresses.	
		District as part of Trading address of the entity.	
		Please Note:	
	District	Portal:	
12.		Indian Addresses: The district will be validated against metadata maintained by FIU and will be available as dropdown.	Yes
		Non-Indian Addresses: The district will be a free text field and mandatory field will become non-mandatory.	
		Bulk files:	
		Separate fields are provisioned for Indian and Non-Indian addresses.	
		City / Village / Town as part of Trading address of the entity.	
		Please Note:	
		Portal:	
13.	City / Village / Town	Indian Addresses: The City / Village / Town will be validated against metadata maintained by FIU and will be available as dropdown.	Yes
		Non-Indian Addresses: The City / Village / Town will be a free text field and	



#	Column Name	Description	Mandatory
		mandatory field will become non- mandatory.	
		Bulk files:	
		Separate fields are provisioned for Indian and Non-Indian addresses.	
14.	Customer Type	What type of entity is the customer (LLC/ Pvt. Limited/ HUF/ Partnership/Etc.) If the customer type is selected as 'Other', RE should provide the other customer type	Yes
15.	Other Customer Type	If the customer type is selected as 'Other', RE should provide the other customer type	Yes, If the customer type is selected as 'Other'
16.	Customer Risk Level	Risk level assigned to the customer as per most recent risk assessment (Low/ Medium/ High)	Yes
17.	On-boarding Date	Date of the onboarding of the account holder	Yes
18.	Last KYC Date	Date of the most recent KYC assessment of the customer	Yes
19.	Date of Incorporation	Date of incorporation of the customer	No
20.	Registered Address Line1	Address Line1 as part of Registered Address of Entity	Yes (Threshold)
21.	Registered Locality	Locality as part of Registered Address of Entity	Yes (Threshold)
22.	Registered Country	Country as part of Registered Address of Entity	Yes (Threshold)
		Pin Code as part of Registered Address of Entity	
23.	Registered Pin Code	Please Note:	Yes (Threshold)
		Portal:	. ,
		Indian Addresses: The Pin-code will be validated against metadata maintained	



#	Column Name	Description	Mandatory
		by FIU and will be available as dropdown.	
		Non-Indian Addresses: The Pin-code will be a free text field.	
		Bulk files:	
		Separate fields are provisioned for Indian and Non-Indian addresses.	
		State as part of Registered Address of Entity	
		Please Note:	
		Portal:	
24.	Registered State	Indian Addresses: The State will be validated against metadata maintained by FIU and will be available as dropdown.	Yes (Threshold)
		Non-Indian Addresses: The State will be a free text field.	
		Bulk files:	
		Separate fields are provisioned for Indian and Non-Indian addresses.	
		District as part of Registered Address of Entity	
		Please Note:	
		Portal:	
25.	Registered District	Indian Addresses: The district will be validated against metadata maintained by FIU and will be available as dropdown.	Yes (Threshold)
		Non-Indian Addresses: The district will be a free text field.	
		Bulk files:	
		Separate fields are provisioned for Indian and Non-Indian addresses.	



#	Column Name	Description	Mandatory
		City / Village / Town as part of Registered Address of Entity	
		Please Note:	
		Portal:	
26.	Registered City / Village / Town	Indian Addresses: The City / Village / Town will be validated against metadata maintained by FIU and will be available as dropdown.	Yes (Threshold)
		Non-Indian Addresses: The City / Village / Town will be a free text field	
		Bulk files:	
		Separate fields are provisioned for Indian and Non-Indian addresses.	
27.	FCRA Status	Whether the account held is registered with FCRA (Yes/ No/ Not Available)	Yes
28.	FCRA Registration Number	FCRA Registration number of the account	Yes, if FCRA status is 'Yes'
29.	FCRA Registration State	State of FCRA registration of the account	Yes, if FCRA status is 'Yes'
30.	Lines of Business	Customer's line of Business	Yes (Threshold)
31.	Declaration (If UBO is not available)	If UBO is available, KYC details should be provided and linked to the Account with Relationship Type as 'UBO' in Account Person Relation or Policy Person Relation If the UBO (Ultimate Beneficiary	Yes (Threshold), when applicable
		owners) is not available, a declaration must be provided.	

# Entity Identifiers

32.	Company ID Type	Dropdown of the Company ID Type (CIN / FCRN / LLPIN / FLLPIN / SEBI ID)	Yes, If Company ID Number is entered
33.	Company ID Number	Unique ID Number assigned to the customer (CIN / FCRN / LLPIN / FLLPIN / SEBI ID)	One out of the 5 identifiers (Unique Identification number, GSTIN, PAN, TAN, No



#	Column Name	Description	Mandatory
			identifier available) is mandatory
34.	GSTIN	GST ID number of the entity	One out of the 5 identifiers (Unique Identification number, GSTIN, PAN, TAN, No identifier available) is mandatory
35.	PAN	PAN of the entity	One out of the 5 identifiers (Unique Identification number, GSTIN, PAN, TAN, No identifier available) is mandatory Declaration stating PAN does not exist
36.	Declaration (If PAN is not available)	Declaration to be provided by RE if PAN of the entity is not available	Yes, If PAN is not available
37.	PEKRN	PEKRN of the entity	No
38.	TAN	TAN of the entity	One out of the 5 identifiers (Unique Identification number, GSTIN, PAN, TAN, No identifier available) is mandatory
39.	No identifier available	No identifier available Flag to be checked if No identifier is available for the Entity	One out of the 5 identifiers (Unique Identification number, GSTIN, PAN, TAN, No identifier available) is mandatory Threshold Based mandatory
40.	IEC	Import export code of the account holder If IEC is not available, declaration should be if it is not available.	No



#	Column Name	Description	Mandatory
41.	Declaration (If IEC is not available)	Declaration to be provided by RE if IEC of the entity is not available	Yes, If IEC is not available
	Policy Profile	To be filled for every Policy held by the reported customer within the RE	
42.	Policy Type	Type of policy of all the policies held by the customer	Yes
43.	Policy Number	Policy Numbers of all the policies held by the customer	Yes
44.	Policy Status	Status of the policy (Active, Dormant, Closed)	Yes
45.	Date of policy opening	Starting date of the policy	Yes
46.	Date of policy closing	Closing date of the policy	Yes, In case of closed accounts
47.	Branch code of policy	Branch ID where policy was started	Yes
48.	Mandate Account Number	Account number related to the policy, which pays the premium	Yes
49.	Mandate Account IFSC	Account IFSC of the account related to the policy, which pays the premium	Yes
50.	Mandate Account Holder Name	Account Name related to the policy, which pays the premium	Yes
51.	No Of Debits (In last 12 months)	Number of Debit transactions in the 12 months preceding the first reported transaction	Yes
52.	Total Debit Amount (In last 12 months)	Total amount of debit transactions in the 12 months preceding the first reported transaction	Yes
53.	No Of Credits (In last 12 months)	Number of credit transactions in the 12 months preceding the first reported transaction	Yes
54.	Total Credit Amount (In last 12 months)	Total amount of credit transactions in the 12 months preceding the first reported transaction	Yes



#	Column Name	Description	Mandatory
55.	No Of Cash Transaction (In last 12 months)	Number of cash transactions in the 12 months preceding the first reported transaction	Yes
56.	Total Cash Deposit (In last 12 months)	Total credit amount in the 12 months preceding the first reported transaction	Yes
57.	Total Cash Withdrawal (In last 12 months)	Total debit amount in cash in the 12 months preceding the first reported transaction	Yes
	Policy Person Relationship	The customers and non-customers should be linked to the policy	
58.	Policy Number	Policy Numbers of all the policies held by the customer	Yes
59.	Relationship Type	How the customer / non-customer is related to the mentioned policy number (Life Assured / Proposer / Beneficiary / Assignee)	Yes
60.	Individual / Non- Individual	Specify if the KYC of the linked person is individual or non-individual	Yes
61.	Unique Reference Number	Specify the UCIC of the KYC of the linked person	Yes, if the linked person is a customer
62.	Name of non- customer	Specify the name of the non-customer, the details need to be provided as simplified KYC	Yes, if the linked person is a non-customer

## 2.4.1.3 KYC Profile – Individual Non-Customers (KCS1)

This table provides the format for reporting the KYC profile of individuals who are not the customers of the RE.

#	Column Name	Description	Mandatory
1.	First Name	First name of the individual	Yes
2.	Middle Name	Middle name of the individual	No
3.	Last Name	Last name of the individual	No

Table 41: KYC profile - In	dividual Non-customers
----------------------------	------------------------



#	Column Name	Description	Mandatory
4.	Declaration (If Last name is not available)	Declaration to be provided by RE if Last Name of the individual is not available	Yes, if Last name is not available
5.	Date of Birth	Date of Birth of the individual	No
6.	PAN	PAN of the account	No
7.	Declaration (If PAN is not available)	Declaration to be provided by RE if PAN of the individual is not available	Yes, If PAN is not available
8.	PEKRN	PAN Exempt Investor Category Number of the individual	No
9.	CKYC Number	CKYC Number of the Individual	No Declaration stating CKYC Number does not exist
10.	Declaration (If CKYC is not available)	Declaration to be provided by RE if CKYC Number of the individual is not available	Yes, If CKYC is not available
11.	Passport Number	Passport Number of the individual	No
12.	NREGA Card	NREGA Card number of the individual	No
13.	Voter ID	Voter ID number of the individual	No
14.	Drivers License Number	Driver's License ID of the individual	No
15.	NPR	National Population Registry of the individual	No
16.	Identity verified using Aadhaar ID	Identity verified using Aadhaar ID Flag	No
17.	DIN / DPIN	Director ID number in case the individual is a director	No
18.	Address Line1	Address Line1 as part of Individual's Address	No
19.	Locality	Locality as part of Individual's Address	No
20.	Country	Country as part of Individual's Address	No
21.	Pin Code	Pin Code as part of Individual's Address <u>Please Note:</u>	No



#	Column Name	Description	Mandatory
		<ul> <li>Portal:</li> <li>Indian Addresses: The Pin-code will be validated against metadata maintained by FIU and will be available as dropdown.</li> <li>Non-Indian Addresses: The Pin-code will be a free text field.</li> <li>Bulk files:</li> <li>Separate fields are provisioned for</li> </ul>	
		Indian and Non-Indian addresses. State as part of Individual's Address	
		<u>Please Note:</u> Portal:	
22.	State	Indian Addresses: The State will be validated against metadata maintained by FIU and will be available as dropdown.	No
		Non-Indian Addresses: The State will be a free text field and mandatory field will become non-mandatory.	
		Bulk files:	
		Separate fields are provisioned for Indian and Non-Indian addresses.	No
		District as part of Individual's Address	
		Please Note:	
		Portal:	
23.	District	Indian Addresses: The district will be validated against metadata maintained by FIU and will be available as dropdown.	No
		Non-Indian Addresses: The district will be a free text field and mandatory field will become non-mandatory.	
		Bulk files:	



#	Column Name	Description	Mandatory
		Separate fields are provisioned for Indian and Non-Indian addresses.	
		City / Village / Town as part of Individual's Address	
		Please Note:	
		Portal:	
24.	City / Village / Town	Indian Addresses: The City / Village / Town will be validated against metadata maintained by FIU and will be available as dropdown.	No
		Non-Indian Addresses: The City / Village / Town will be a free text field and mandatory field will become non- mandatory.	
		Bulk files:	
		Separate fields are provisioned for Indian and Non-Indian addresses.	
25.	Secondary Address Line1	Address Line1 as part of Secondary Address of Entity	No
26.	Locality	Locality as part of Secondary Address of Entity	No
27.	Country	Country as part of Secondary Address of Entity	No
		Pin Code as part of Secondary Address of Entity	
		Please Note:	
		Portal:	
28.	Pin Code	Indian Addresses: The Pin-code will be validated against metadata maintained by FIU and will be available as dropdown.	No
		Non-Indian Addresses: The Pin-code will be a free text field.	
		Bulk files:	



#	Column Name	Description	Mandatory
		Separate fields are provisioned for Indian and Non-Indian addresses.	
		State as part of Secondary Address of Entity	
		Please Note:	
		Portal:	
29.	State	Indian Addresses: The State will be validated against metadata maintained by FIU and will be available as dropdown.	No
		Non-Indian Addresses: The State will be a free text field.	
		Bulk files:	
		Separate fields are provisioned for Indian and Non-Indian addresses.	
		District as part of Secondary Address of Entity	
		Please Note:	
		Portal:	
30.	District	Indian Addresses: The district will be validated against metadata maintained by FIU and will be available as dropdown.	No
		Non-Indian Addresses: The district will be a free text field.	
		Bulk files:	
		Separate fields are provisioned for Indian and Non-Indian addresses.	
		City / Village / Town as part of Individual's Address	
31.	City / Village / Town	Please Note:	No
		Portal:	
		Indian Addresses: The City / Village / Town will be validated against metadata	



#	Column Name	Description	Mandatory
		maintained by FIU and will be available as dropdown.	
		<b>Non-Indian Addresses:</b> The City / Village / Town will be a free text field	
		Bulk files:	
		Separate fields are provisioned for Indian and Non-Indian addresses.	
32.	Mobile Number	Mobile number of the individual	No

# 2.4.1.4 KYC Profile – Non-Individual Non-Customers (KCS2)

This table provides the format for reporting the KYC profile of non-individuals who are not the customers of the RE.

#	Column Name	Description	Mandatory
1.	Full Name	Full legal name of the Entity	Yes
2.	Company ID Type	Dropdown of Company ID Type (CIN/ FCRN/ LLPIN/ FLLPIN)	Yes, If Company ID Number is entered
3.	Company ID Number	Unique Company Identification number of the entity	No
4.	GSTIN	GSTIN of the entity	No
5.	PAN	PAN of the account holder	No
6.	Declaration (If PAN is not available)	Declaration to be provided by RE if PAN of the Entity is not available	Yes, If PAN is not available
7.	PEKRN	PAN Exempt Investor Category Number of the Entity	No
8.	Registered Address Line1	Address Line1 as part of Registered Address of Entity	No
9.	Locality	Locality as part of Registered Address of Entity	No
10.	Country	Country as part of Registered Address of Entity	No

#### Table 42: KYC profile - Non-individual Non-customers



No
No
No
_



#	Column Name	Description	Mandatory
		Non-Indian Addresses: The district will be a free text field.	
		Bulk files:	
		Separate fields are provisioned for Indian and Non-Indian addresses.	
		City / Village / Town as part of Registered Address of Entity	
		Please Note:	
		Portal:	
14.	City / Village / Town	Indian Addresses: The City / Village / Town will be validated against metadata maintained by FIU and will be available as dropdown.	No
		Non-Indian Addresses: The City / Village / Town will be a free text field	
		Bulk files:	
		Separate fields are provisioned for Indian and Non-Indian addresses.	
15.	Secondary Address Line1	Address Line1 as part of Secondary Address of Entity	No
16.	Locality	Locality as part of Secondary Address of Entity	No
17.	Country	Country as part of Secondary Address of Entity	No
		Pin Code as part of Secondary Address of Entity	
		Please Note:	
		Portal:	
18.	Pin Code	Indian Addresses: The Pin-code will be validated against metadata maintained by FIU and will be available as dropdown.	No
		Non-Indian Addresses: The Pin-code will be a free text field.	



#	Column Name	Description	Mandatory
		Bulk files: Separate fields are provisioned for Indian and Non-Indian addresses.	
		State as part of Secondary Address of Entity	
		Please Note:	
		Portal:	
19.	State	Indian Addresses: The State will be validated against metadata maintained by FIU and will be available as dropdown.	No
		Non-Indian Addresses: The State will be a free text field.	
		Bulk files:	
		Separate fields are provisioned for Indian and Non-Indian addresses.	
		District as part of Secondary Address of Entity	
		Please Note:	
		Portal:	
20.	District	Indian Addresses: The district will be validated against metadata maintained by FIU and will be available as dropdown.	No
		Non-Indian Addresses: The district will be a free text field.	
		Bulk files:	
		Separate fields are provisioned for Indian and Non-Indian addresses.	
		City / Village / Town as part of Entity Address	
21.	City / Village / Town	Please Note:	No
		Portal:	



#	Column Name	Description	Mandatory
		Indian Addresses: The City / Village / Town will be validated against metadata maintained by FIU and will be available as dropdown.	
		<b>Non-Indian Addresses:</b> The City / Village / Town will be a free text field	
		Bulk files:	
		Separate fields are provisioned for Indian and Non-Indian addresses.	
22.	Mobile Number	Mobile number of the account holder (Option available to add multiple values)	No

### 2.4.2 Transaction Formats

# 2.4.2.1 STR Transaction Format (TS5)

This transaction format is to be used by Mutual Funds to report suspicious transactions

Table 43: Transaction Formats - Mutual Funds (TS5)

#	Column Name	Description	Mandatory
1.	Customer Name	Name of the Customer	No
2.	Transaction ID	Unique transaction record number	Yes
3.	Account Number (Folio Number)	Account/Folio Number(s) on which the reported transaction(s) took place	Yes
4.	Date of Transaction	Date of the transaction	Yes
5.	Transaction Mode	What instrument/channel was used to conduct the transaction	Yes
6.	Transaction Type	What is the mode of deposit into the fund	Yes
7.	Amount	Amount of the transaction	Yes
8.	Product code (ISIN)	International Securities Identification Number of the product	Yes
9.	Buy/ Sell	Whether the transaction was a sale or a purchase transaction	Yes

#	Column Name	Description	Mandatory
10.	Unit	Number of units bought	Yes
11.	Rate	Rate at which the above-mentioned units were bought	Yes
12.	Related Account Number	Account number which is connected to the folio	Yes
13.	Related Bank IFSC	IFSC of the account which is connected to the folio	Yes
14.	Related Institution Name	Institution name of the account which is related to the folio	Yes

# 2.4.2.2 General Transaction Format (GT1)

This format will be used in scenarios where the above-mentioned reporting formats do not apply.

#	Column Name	Description	Mandatory
1.	Relationship Flag	Flag indicating the relationship that the entity in the report maintains with the RE(Customer/Non-Customer)	Yes
2.	Transaction Date	Date of the transaction	Yes
3.	Transaction Time	Time of the transaction	No
4.	Transaction ID	Unique Transaction ID	Yes
5.	Sender Name	Name of the entity sending the reported funds (Not Available Flag)	Yes (Threshold)
6.	Sender Account Number	Account number of the entity sending the reported funds (Not Available Flag)	Yes (Threshold)
7.	Sender Mobile Number	Mobile number of the sender of the reported funds	Yes (Threshold)
8.	Sender IFSC	IFSC Code/ branch ID of the sender of the reported funds (Not Available Flag)	Yes (Threshold)
9.	Beneficiary Name	Name of the entity receiving the reported funds (Not Available Flag)	Yes (Threshold)
10.	Beneficiary Mobile Number	Mobile number of the beneficiary of the reported funds	Yes (Threshold)

#### Table 44: General Transaction Format (GT1)



#	Column Name	Description	Mandatory
11.	Beneficiary Account Number	Account number of the entity receiving the reported funds (Not Available Flag)	Yes (Threshold)
12.	Beneficiary IFSC	IFSC code/ Branch ID of the receiver of the reported funds (Not Available Flag)	Yes (Threshold)
13.	Instrument Type	What instrument/ channel was used to conduct the transaction (Cash / Cheque / DD / POS / Card/Internet Banking/Internal Transfer/Clearing Houser/E-Commerce)	Yes
14.	Instrument ID Number	ID of the instrument used to conduct the reported transaction	Yes, if the instrument type is / Cheque / DD / POS / Card
15.	Instrument Issuer Institute Name	Name of the Institute which issued the Instrument used to conduct the reported transaction	No
16.	Purpose of Transaction	Purpose of the transaction	No
17.	Amount (INR)	Amount of the transaction in Indian Rupee	Yes
18.	Amount (FC)	Amount of the transaction in FC (if applicable)	No
19.	FC Code	FC Code (if applicable)	No
20.	Transaction Type	Indicates if the transaction is credit or debit.	No

# 2.4.2.3 Cross Border Wire Transfer (CB1)

This transaction profile will be filled in the scenario a bank wishes to report a cross-border wire transfer.

#	Column Name	Description	Mandatory
1.	Transaction Date	Date of the transaction	Yes
2.	Transaction Time	Time of the transaction	No
3.	Transaction ID	Unique Transaction ID	Yes



#	Column Name	Description	Mandatory
4.	Amount in Transaction Currency	Amount of the transaction in Foreign Currency	Yes
5.	Transaction currency	Foreign Currency Code	Yes
6.	Amount in INR	Amount of the transaction in Indian Rupee	Yes
7.	Sender Name	Name of the entity sending the reported funds	Yes
8.	Sender Account Number	Account number of the entity sending the reported funds	Yes, if the Sender Identifier Type is Account Number
9.	Sender Identifier Number	ID number of the entity sending the reported funds	Yes, if the Sender Identifier Type is Other ID
10.	Sender Identifier Type	Identity Type of the Sender (Account number/ Address / PAN / Passport/ Others)	Yes
11.	Sender's Other Identifier Type	If Sender Identifier Type is 'Others', provide the description of the identifier type	Yes, if the Sender Identifier Type is 'Others'
12.	Beneficiary Name	Name of the entity receiving the reported funds	Yes
13.	Beneficiary Account Number	Account number of the entity receiving the reported funds	Yes (Threshold)
14.	Beneficiary Identifier Type	Identity Type of the Beneficiary (Account number/ Address / PAN / Passport/Others)	Yes
15.	Beneficiary's Other Identifier Type	If Beneficiary Identifier Type is 'Others', provide the description of the identifier type	Yes, if the Beneficiary Identifier Type is 'Others'
16.	Beneficiary Identifier Number	ID number of the entity sending the reported funds	Yes, if the Beneficiary Identifier Type is PAN or Passport



#	Column Name	Description	Mandatory
17.	Sender Address 1	Sender Address 1 as part of address of the entity sending the reported funds.	Yes, if the Sender Identifier Type is Address
18.	Sender Address Locality	Sender Address Locality as part of address of the entity sending the reported funds	Yes, if the Sender Identifier Type is Address
19.	Sender Address Country	Sender Address Country as part of address of the entity sending the reported funds	Yes, if the Sender Identifier Type is Address
		Sender Address Pin Code as part of address of the entity sending the reported funds.	
		Please Note:	
		Portal:	
20.	Sender Address Pin Code	Indian Addresses: The Pin-code will be validated against metadata maintained by FIU and will be available as dropdown.	Yes, if the Sender Identifier Type
		Non-Indian Addresses: The Pin-code will be a free text field and mandatory field will become non-mandatory.	is Address
		Bulk files:	
		Separate fields are provisioned for Indian and Non-Indian addresses.	
		Sender Address State as part of address of the entity sending the reported funds.	
		Please Note:	
		Portal:	Yes, if the
21.	Sender Address State	Indian Addresses: The State will be validated against metadata maintained by FIU and will be available as dropdown.	Sender Identifier Type is Address
		Non-Indian Addresses: The State will be a free text field and mandatory field will become non-mandatory.	



#	Column Name	Description	Mandatory
		Bulk files: Separate fields are provisioned for Indian and Non-Indian addresses.	
22.	Sender Address District	Sender Address District as part of address of the entity sending the reported funds. Please Note: Portal: Indian Addresses: The district will be validated against metadata maintained by FIU and will be available as dropdown. Non-Indian Addresses: The district will be a free text field and mandatory field will become non- mandatory. Bulk files: Separate fields are provisioned for Indian and Non-Indian addresses.	Yes, if the Sender Identifier Type is Address
23.	Sender Address City / Village / Town	Sender Address City / Village / Town as part of address of the entity sending the reported funds. Please Note: Portal: Indian Addresses: The City / Village / Town will be validated against metadata maintained by FIU and will be available as dropdown. Non-Indian Addresses: The City / Village / Town will be a free text field and mandatory field will become non-mandatory. Bulk files: Separate fields are provisioned for Indian and Non-Indian addresses.	Yes, if the Sender Identifier Type is Address
24.	Beneficiary Address 1	Beneficiary Address 1 as part of address of the entity receiving the reported funds.	Yes, if the Beneficiary Identifier Type is Address



#	Column Name	Description	Mandatory
25.	Beneficiary Address Locality	Beneficiary Address Locality as part of address of the entity receiving the reported funds	Yes, if the Beneficiary Identifier Type is Address
26.	Beneficiary Address Country	Beneficiary Address Country as part of address of the entity receiving the reported funds	Yes, if the Beneficiary Identifier Type is Address
27.	Beneficiary Address Pin Code	<ul> <li>Beneficiary Address Pin Code as part of address of the entity receiving the reported funds.</li> <li>Please Note:</li> <li>Portal:</li> <li>Indian Addresses: The Pin-code will be validated against metadata maintained by FIU and will be available as dropdown.</li> <li>Non-Indian Addresses: The Pin-code will be a free text field and mandatory field will become nonmandatory.</li> <li>Bulk files:</li> <li>Separate fields are provisioned for Indian and Non-Indian addresses.</li> </ul>	Yes, if the Beneficiary Identifier Type is Address
28.	Beneficiary Address State	<ul> <li>Beneficiary Address State as part of address of the entity receiving the reported funds.</li> <li>Please Note:</li> <li>Portal:</li> <li>Indian Addresses: The State will be validated against metadata maintained by FIU and will be available as dropdown.</li> <li>Non-Indian Addresses: The State will be a free text field and mandatory field will become nonmandatory.</li> <li>Bulk files:</li> <li>Separate fields are provisioned for Indian and Non-Indian addresses.</li> </ul>	Yes, if the Beneficiary Identifier Type is Address



#	Column Name	Description	Mandatory
		Beneficiary Address District as part of address of the entity receiving the reported funds.	
		Please Note:	
		Portal:	
29.	Beneficiary Address District	Indian Addresses: The district will be validated against metadata maintained by FIU and will be available as dropdown.	Yes, if the Beneficiary Identifier Type
		Non-Indian Addresses: The district will be a free text field and mandatory field will become non-mandatory.	is Address
		Bulk files:	
		Separate fields are provisioned for Indian and Non-Indian addresses.	
	Beneficiary Address City / Village / Town	Beneficiary Address City / Village / Town as part of address of the entity receiving the reported funds.	
		Please Note:	
		Portal:	
30.		Indian Addresses: The City / Village / Town will be validated against metadata maintained by FIU and will be available as dropdown.	Yes, if the Beneficiary Identifier Type
		<b>Non-Indian Addresses:</b> The City / Village / Town will be a free text field and mandatory field will become non-mandatory.	is Address
		Bulk files:	
		Separate fields are provisioned for Indian and Non-Indian addresses.	
21	OPO Nama	Name of any involved third parties on behalf of whom the transfer is conducted.	No
31.	OBO Name	In CB1 bulk upload template, the field name in column header is 'Name'	No
32.	Address Line 1	Address Line1 as part of Address of any involved OBO parties	No
33.	Country	Locality as part of Address of any involved OBO parties	No



#	Column Name	Description	Mandatory
34.	PIN Code	Country as part of Address of any involved OBO parties	No
		Pin Code as part of Address of any involved OBO parties	
		Please Note:	
		Portal:	
35.	Locality	Indian Addresses: The Pin-code will be validated against metadata maintained by FIU and will be available as dropdown.	No
		Non-Indian Addresses: The Pin-code will be a free text field.	
		Bulk files:	
		Separate fields are provisioned for Indian and Non-Indian addresses.	
		State as part of Address of any involved OBO parties	
		Please Note:	
		Portal:	
36.	State	Indian Addresses: The State will be validated against metadata maintained by FIU and will be available as dropdown.	No
		Non-Indian Addresses: The State will be a free text field and mandatory field will become non-mandatory.	
		Bulk files:	
		Separate fields are provisioned for Indian and Non-Indian addresses.	
		District as part of Address of any involved OBO parties	
37.	District	Please Note:	No
		Portal:	



#	Column Name	Description	Mandatory
		Indian Addresses: The district will be validated against metadata maintained by FIU and will be available as dropdown.	
		Non-Indian Addresses: The district will be a free text field and mandatory field will become non-mandatory.	
		Bulk files:	
		Separate fields are provisioned for Indian and Non-Indian addresses.	
		City / Village / Town as part of Address of any involved OBO parties	
		Please Note:	
		Portal:	
38.	City / Village / Town	Indian Addresses: The City / Village / Town will be validated against metadata maintained by FIU and will be available as dropdown.	No
		<b>Non-Indian Addresses:</b> The City / Village / Town will be a free text field and mandatory field will become non-mandatory.	
		Bulk files:	
		Separate fields are provisioned for Indian and Non-Indian addresses.	
		ID of any involved OBO parties.	
39.	OBO ID	In CB1 bulk upload template, the field name in column header is 'ID'	No
40.	Sender Bank BIC	BIC of the sender bank	BIC or Bank Name to be provided mandatorily for Sender bank
41.	Sender Bank Name	Name of the sender bank	BIC or Bank Name to be provided mandatorily



#	Column Name	Description	Mandatory
			for Sender bank
42.	Beneficiary Bank BIC	BIC of the beneficiary bank	BIC or Bank Name to be provided mandatorily for Beneficiary bank
43.	Beneficiary Bank Name	Name of the beneficiary bank	BIC or Bank Name to be provided mandatorily for Beneficiary bank
44.	Sender Correspondent Bank BIC	BIC of the sender correspondent bank, if applicable	No
45.	Sender Correspondent Bank Name	Name of the sender correspondent bank, if applicable	No
46.	Beneficiary Correspondent Bank BIC	BIC of the beneficiary correspondent bank, if applicable	No
47.	Beneficiary Correspondent Bank Name	Name of the beneficiary correspondent bank, if applicable	No
48.	Third Reimbursement Institute Bank BIC	BIC of the third reimbursement institute bank, if applicable	No
49.	Third Reimbursement Institute Bank Name	Name of the third reimbursement institute bank, if applicable	No
50.	Intermediary Institute Bank BIC	BIC of the intermediary institute bank, if applicable	No
51.	Intermediary Institute Bank Name	Name of the intermediary institute bank, if applicable	No



#	Column Name	Description	Mandatory
52.	Transaction origin Country	Country of origin of the reported transaction	Yes
53.	Transaction Destination Country	Destination country of the reported transaction	Yes
54.	Transaction institution	Name of the Financial institution conducting the reported transaction	Yes
55.	Purpose Code (RBI Code) *	Code depicting the purpose of the reported transaction	Yes
56.	Swift Message Code	Code of the SWIFT message (MT103, MT202, MT202 COV etc.)	No
57.	Swift Message Text	Text of the SWIFT message	No

# 2.4.3 Grounds of Suspicion (GS1)

Initial Display will show the KYC Profile. All but the last field will be Auto Populated by the system and will be non-editable in the GoS format.

#	Column Name	Description	Mandatory
1.	Name	Name of the entity to be reported	Auto Populated
2.	Address		Auto Populated
3.	PAN (mandatory) PAN to be provided or bank to attest 'not available'	PAN of the entity to be reported.	Auto Populated
4.	Unique ID (CKYC/GSTN/CIN)		Auto Populated
5.	Risk		Auto Populated
6.	Profession/ LOB		Auto Populated
7.	Income (per year)		Auto Populated



#	Column Name	Description	Mandatory
8.	Role (Main / associate)	If there are multiple entities mentioned in the STR the PO would identify the main person and the associated persons	To be filled by PO

The second part will display the transactions which were reported. These transactions will be Auto Populated by the system and will be non-editable in the GoS format.

Type of Transaction	Debit	Credit	Total Transaction Count	Amount (in INR)
Cash				
Card				
IMPS				
UPI				
NEFT/RTGS				
CBWT				
General				
Transaction				

Table 47: Grounds of Suspicion - Transactions (GS1)

The third part will display the profile of all reported policies in the following format. These fields will be Auto Populated by the system and will be non-editable in the GoS format.

Field		Description	Mandatory
Policy number		Reported Policy Number	Auto Populated
Total debit in last 12 months	Number of transactions	Number of Debit transactions in the 12 months preceding the first reported transaction	Auto Populated
	Amount (in INR)	Total amount of debit transactions in the 12 months preceding the first reported transaction	Auto Populated
Total credit in last 12 months	Number of transactions	Number of credit transactions in the 12 months preceding the first reported transaction	Auto Populated



Field		Description	Mandatory
	Amount (in INR)	Total amount of credit transactions in the 12 months preceding the first reported transaction	Auto Populated
Total cash	Number of transactions	Number of cash transactions in the 12 months preceding the first reported transaction	Auto Populated
Total cash transactions in last 12 months	Deposit Amount (in INR)	Total credit amount in the 12 months preceding the first reported transaction	Auto Populated
	Withdrawal Amount (in INR)	Total debit amount in cash in the 12 months preceding the first reported transaction	Auto Populated

RE will be required to mention the below details of the fund flow on the reported transactions

Table 49: Grounds of Suspicion - Fund Flow (GS	S1)
--	-----

Field	Description	Mandatory
Source of Funds	From whom did the concerned entity receive the funds which were reported	Yes
Destination of funds	To whom did the concerned entity send the funds which were reported	Yes

## RE will then be required to add tags to the report depending on suspicions

#### Table 50: Grounds of Suspicion - Tagging (GS1)

Field	Description	Mandatory
Suspicion due to	<ul> <li>A choice will need to be made from the 4 main sources of suspicion</li> <li>Proceeds of crime</li> <li>Unusual or complex transactions</li> <li>No economic rationale or bonafide purposes</li> <li>(Suspicion of) financing of terrorism</li> </ul>	Yes
Source of alert	A choice will need to be made from the 10 main sources of STR trigger	Yes

Field	Description	Mandatory
Red Flag Indicator	A choice will need to be made from a list which will be available as a drop down based on source selected above, as per applicable RE category	Yes
Type of Suspicion	A choice will need to be made from a high-level dictionary which will be provided, with an option to add a new tag with approval of FIU	Yes

RE will then respond to queries that would be system generated based on the alerts selected above. RE will also add the detailed narration and if available, attachments.

Field	Description	Mandatory
Queries (One or more)	Based on the tags submitted under "Type of suspicion" by the RE, the system would prompt a set of relevant queries for the RE to answer. These queries would help the FIU understand the case better and support the respective LEA.	No
Narration	RE will be required to enter a narration, explaining the RE's point of view, explaining the reasons leading to the suspicion on the entity. This free text will be limited to 20,000 characters and will be expected to have the details of the entity, his suspicious activities and any information which might be relevant to the report	Yes
Attachments	RE will have an option to attach any documents to the report which may help the FIU or the relevant LEA in processing the report. Up to 5 attachments will be allowed to be attached, size of each not exceeding 5MB	Yes

#### Table 51: Grounds of Suspicion: Queries, Attachment and Narration (GS1)

## 2.5 Reporting Formats for Brokerage Firms

### 2.5.1 KYC formats

This section covers the KYC formats, for both customers and non-customers, to be reported by Brokerage Firms.

### 2.5.1.1 KYC Profile – Individuals (KC1)

This table provides the format for reporting the KYC profile of individual customers.

Table 52: KYC profile - individuals (KC1)

#	Column Name	Description	Mandatory
	Individual Details	I	
1.	First name	First name of the account holder	Yes
2.	Middle name	Middle name of the account holder	No
3.	Last name	Last name of the account holder	No, with declaration stating Last name does not exist
4.	Declaration (If Last name is not available)	Declaration to be provided by RE if Last Name of the account Holder is not available	Yes, if Last name is not available
5.	Gender	Gender of the account holder	Yes
6.	Nationality	Nationality of the account holder	Yes
7.	Name of Father	Account Holder's Father's Name	No
8.	Name of Mother	Account Holder's Mother's Name	No
9.	Spouse/Partner Name	Account Holder's Spouse's/Partner's Name	No
10.	Mobile Number	Mobile number of the account holder	Yes (Threshold)
11.	Alternate Mobile Number	Mobile number of the account holder	No
12.	Telephone Number	Landline Phone Number of the account holder	No
13.	Email ID	E-Mail ID of the account holder	No
14.	Date of Birth	Date of Birth of the account holder	Yes
15.	Primary Address 1	Primary Address 1 as part of primary address.	Yes
16.	Primary Address Locality	Primary Address Locality as part of primary address	Yes
17.	Primary Address Country	Primary Address Country as part of primary address	Yes
18.	Primary Address Pin Code	Primary Address Pin Code as part of primary address.	Yes



#	Column Name	Description	Mandatory
		Please Note:	
		Portal:	
		Indian Addresses: The Pin-code will be validated against metadata maintained by FIU and will be available as dropdown.	
		Non-Indian Addresses: The Pin-code will be a free text field and mandatory field will become non-mandatory.	
		Bulk files:	
		Separate fields are provisioned for Indian and Non-Indian addresses.	
		Primary Address State as part of primary address.	Yes
		Please Note:	
		Portal:	
19.	Primary Address State	Indian Addresses: The State will be validated against metadata maintained by FIU and will be available as dropdown.	
		Non-Indian Addresses: The State will be a free text field and mandatory field will become non-mandatory.	
		Bulk files:	
		Separate fields are provisioned for Indian and Non-Indian addresses.	
		Primary Address District as part of primary address.	Yes
		Please Note:	
20.	Primary Address District	Portal:	
		Indian Addresses: The district will be validated against metadata maintained by FIU and will be available as dropdown.	



#	Column Name	Description	Mandatory
		Non-Indian Addresses: The district will be a free text field and mandatory field will become non-mandatory.	
		Bulk files:	
		Separate fields are provisioned for Indian and Non-Indian addresses.	
		Primary Address City / Village / Town as part of primary address.	Yes
		Please Note:	
		Portal:	
21.	Primary Address City / Village / Town	Indian Addresses: The City / Village / Town will be validated against metadata maintained by FIU and will be available as dropdown.	
		<b>Non-Indian Addresses:</b> The City / Village / Town will be a free text field and mandatory field will become non- mandatory.	
		Bulk files:	
		Separate fields are provisioned for Indian and Non-Indian addresses.	
22.	Secondary Address 1	Secondary Address 1 as part of Secondary address	No
23.	Secondary Address Locality	Secondary Address Locality as part of Secondary address	No
24.	Secondary Address Country	Secondary Address Country as part of Secondary address	No
		Secondary Address Pin Code as part of Secondary address.	No
25.	Secondary Address Pin Code	<u>Please Note:</u> Portal:	
		Indian Addresses: The Pin-code will be validated against metadata maintained	



#	Column Name	Description	Mandatory
		by FIU and will be available as dropdown.	
		Non-Indian Addresses: The Pin-code will be a free text field and mandatory field will become non-mandatory.	
		Bulk files:	
		Separate fields are provisioned for Indian and Non-Indian addresses.	
		Secondary Address State as part of Secondary address.	No
		Please Note:	
		Portal:	
26.	Secondary Address State	Indian Addresses: The Pin-code will be validated against metadata maintained by FIU and will be available as dropdown.	
		Non-Indian Addresses: The Pin-code will be a free text field and mandatory field will become non-mandatory.	
		Bulk files:	
		Separate fields are provisioned for Indian and Non-Indian addresses.	
		Secondary Address District as part of Secondary address.	No
		Please Note:	
		Portal:	
27.	Secondary Address District	Indian Addresses: The Pin-code will be validated against metadata maintained by FIU and will be available as dropdown.	
		Non-Indian Addresses: The Pin-code will be a free text field and mandatory field will become non-mandatory.	
		Bulk files:	



#	Column Name	Description	Mandatory
		Separate fields are provisioned for Indian and Non-Indian addresses.	
		Secondary Address City / Village / Town as part of Secondary address. <u>Please Note:</u> Portal:	No
28.	Secondary Address City / Village / Town	Indian Addresses: The Pin-code will be validated against metadata maintained by FIU and will be available as dropdown.	
		Non-Indian Addresses: The Pin-code will be a free text field and mandatory field will become non-mandatory.	
		Bulk files:	
		Separate fields are provisioned for Indian and Non-Indian addresses.	

## Individual Identifiers

29.	UCIC	Unique Customer Identification Code	Yes
30.	PAN	PAN of the account holder	Yes (Threshold)
31.	Declaration (If PAN is not available)	Declaration to be provided by RE if PAN of the account Holder is not available	Yes, If PAN is not available
32.	PEKRN	PAN Exempt Investor Category Number of the account holder	No
33.	CKYC number	CKYC Number of the account holder	Yes (Threshold) in case PAN doesn't exist for the customer. No, in case of legacy customers
34.	Declaration (If CKYC is not available)	Declaration to be provided by RE if CKYC Number of the account Holder is not available	Yes, If CKYC is not available
35.	Passport Number	Passport Number of the account holder	Mandatory if the customer is NRE/NRO



#	Column Name	Description	Mandatory
			One out of the 6 (Passport/ NREGA card/ Voter ID/ Driver's License/ NPR/ Identity verified using Aadhaar ID) is mandatory in case both PAN and CKYC are not available.
			OVD list is subject to the regulatory body of the concerned RE
36.	NREGA Card	NREGA Card number of the account holder	One out of the 6 (Passport/ NREGA card/ Voter ID/ Driver's License/ NPR/ Identity verified using Aadhaar ID) is mandatory in case both PAN and CKYC are not available. OVD list is subject to
			the regulatory body of the concerned RE
37.	Voter ID	Voter ID number of the account holder	One out of the 6 (Passport/ NREGA card/ Voter ID/ Driver's License/ NPR/ Identity verified using Aadhaar ID) is mandatory in case both PAN and CKYC are not available.
			OVD list is subject to the regulatory body of the concerned RE
38.	Drivers License Number	Driver's License ID of the account holder	One out of the 6 (Passport/ NREGA card/ Voter ID/ Driver's License/ NPR/ Identity verified using Aadhaar ID) is mandatory in case



#	Column Name	Description	Mandatory
			both PAN and CKYC are not available. OVD list is subject to the regulatory body of the concerned RE
39.	NPR	National Population Registry of the account holder	One out of the 6 (Passport/ NREGA card/ Voter ID/ Driver's License/ NPR/ Identity verified using Aadhaar ID) is mandatory in case both PAN and CKYC are not available.
			OVD list is subject to the regulatory body of the concerned RE
40.	Identity verified using Aadhaar ID	Identity verified using Aadhaar ID Flag	One out of the 6 (Passport/ NREGA card/ Voter ID/ Driver's License/ NPR/ Identity verified using Aadhaar ID) is mandatory in case both PAN and CKYC are not available.
			OVD list is subject to the regulatory body of the concerned RE
41.	Other Identifier Name	If identifier other than PAN / CKYC / Passport/ NREGA card/ Voter ID/ Driver's License/ NPR/ Identity verified using Aadhaar ID is used for KYC, specify the name of the identifier.	If identifier other than PAN / CKYC / Passport/ NREGA card/ Voter ID/ Driver's License/ NPR/ Identity verified using Aadhaar ID is used for KYC.
42.	Other Identifier Number	If identifier other than PAN / CKYC / Passport/ NREGA card/ Voter ID/ Driver's License/ NPR/ Identity verified using Aadhaar ID is used for KYC, specify the number of the identifier.	If identifier other than PAN / CKYC / Passport/ NREGA card/ Voter ID/ Driver's License/ NPR/ Identity verified using




#	Column Name	Description	Mandatory
			Aadhaar ID is used for KYC.
43.	DIN/DPIN	Director ID number in case the individual is a director	No

# Individual Profile

44.	Customer Type	Type of individual is the customer. If the customer type is selected as 'Other', RE should provide the other customer type	Yes
45.	Other Customer Type	If the customer type is selected as 'Other', then RE needs to enter in this field.	Yes, If the customer type is selected as 'Other'
46.	Customer ID	Customer ID assigned to customer	Yes
47.	Employer Name	Name of the individual's employer	No
48.	Employer Address 1	Employer Address 1 as part of Address of the employer of the individual	No
49.	Employer Address Locality	Employer Address Locality as part of Address of the employer of the individual	No
50.	Employer Address Country	Employer Address Country as part of Address of the employer of the individual	No
		Employer Address Pin Code as part of Address of the employer of the individual. <u>Please Note:</u> Portal:	No
51.	Employer Address Pin Code	Indian Addresses: The Pin-code will be validated against metadata maintained by FIU and will be available as dropdown.	
		Non-Indian Addresses: The Pin-code will be a free text field.	
		Bulk files:	



#	Column Name	Description	Mandatory
		Separate fields are provisioned for Indian and Non-Indian addresses.	
		Employer Address State as part of Address of the employer of the individual.	No
		Please Note:	
		Portal:	
52.	Employer Address State	Indian Addresses: The State will be validated against metadata maintained by FIU and will be available as dropdown.	
		Non-Indian Addresses: The State will be a free text field.	
		Bulk files:	
		Separate fields are provisioned for Indian and Non-Indian addresses.	
		Employer Address District as part of Address of the employer of the individual.	No
		Please Note:	
		Portal:	
53.	Employer Address District	Indian Addresses: The district will be validated against metadata maintained by FIU and will be available as dropdown.	
		Non-Indian Addresses: The district will be a free text field.	
		Bulk files:	
		Separate fields are provisioned for Indian and Non-Indian addresses.	
		Employer Address City / Village / Town.	No
54.	Employer Address City / Village / Town	Please Note:	
		Portal:	



#	Column Name	Description	Mandatory
		Indian Addresses: The City / Village / Town will be validated against metadata maintained by FIU and will be available as dropdown.	
		Non-Indian Addresses: The Pin-code will be a free text field.	
		Bulk files:	
		Separate fields are provisioned for Indian and Non-Indian addresses.	
		Type of Business/Occupation	
55.	Occupation	Individual's business/Occupation (Private Sector, Self Employed, Government sector - Public, Government Sector - Central, Government sector - State Professional, Retired, Housewife, Student, Others (Along with a free text field).	No
56.	Other Occupation	If Type of Business/Occupation is selected as 'Others', then RE needs to enter in this field.	Yes, If Occupation is selected as 'Others'
57.	Date of Customer On- boarding	Date on which the customer first opened an account with the RE	Yes
58.	Annual Income (INR)	Customer's annual income	No
59.	Customer Risk Level	Risk level assigned to the customer as per last risk assessment (Low/ Medium/ High)	Yes
60.	Date of last KYC / re-KYC	Most recent date on which the KYC of the customer was conducted	Yes
	Account Details	To be filled for every account held by the reported customer within the RE	
61.	Account Type	The type of the account needs to be selected	Yes
62.	Account Number	Account numbers of the account held by the customer.	Yes



#	Column Name	Description	Mandatory
63.	Account Status	Status of the account (Active/ Dormant/ Closed/Inactive/Blocked/Frozen)	Yes
64.	Reason for Account Freeze	Specify the reason of Account Freeze	Yes, if Account Status=Frozen
65.	Date of Account Opening	Date of the opening of the account	Yes
66.	Date of Account Closing	Date of closing of the account	Yes, In case of Closed accounts
67.	Branch Code of Account	ID of the branch on which the account was opened	Yes
68.	No Of Debits (In last 12 months)	Number of Debit transactions in the 12 months preceding the first reported transaction	Yes
69.	Total Debit Amount (In last 12 months)	Total amount of debit transactions in the 12 months preceding the first reported transaction	Yes
70.	No Of Credits (In last 12 months)	Number of credit transactions in the 12 months preceding the first reported transaction	Yes
71.	Total Credit Amount (In last 12 months)	Total amount of credit transactions in the 12 months preceding the first reported transaction	Yes
72.	No Of Cash Transaction (In last 12 months)	Number of cash transactions in the 12 months preceding the first reported transaction	Yes
73.	Total Cash Deposit (In last 12 months)	Total credit amount in the 12 months preceding the first reported transaction	Yes
74.	Total Cash Withdrawal (In last 12 months)	Total debit amount in cash in the 12 months preceding the first reported transaction	Yes

# Account Person Relation

The customers and non-customers should be linked to the account

75.	Account Number	Will be dropdown of the already entered Account Number in the Account Details	Yes



#	Column Name	Description	Mandatory
76.	Relationship Type	How the customer / non-customer is related to the mentioned account number (Primary Account Holder, Secondary Account Holder, Authorised Signatory, Beneficiary, Nominee, Guarantor)	Yes
77.	Individual / Non-Individual	Specify if the KYC of the linked person is individual or non-individual	Yes
78.	Unique Reference Number	Specify the UCIC of the KYC of the linked person	Yes, if the linked person is a customer
79.	Name of non-customer	Specify the name of the non-customer, the details need to be provided as simplified KYC	Yes, if the linked person is a non-customer

## 2.5.1.2 KYC Profile – Non-Individual (KC2)

This table provides the format for reporting the KYC profile of Non-Individual customers.

Table 53: KYC Profile - Non-Individual (KC2)

#	Column Name	Description	Mandatory
	Entity profile		
1.	UCIC	Unique customer ID number	Yes
2.	Entity Name	Name of the Entity	Yes
3.	Mobile Number	Mobile number of the account holder	Yes (Threshold)
4.	Telephone Number	Landline phone number of the entity	No
5.	Email ID	Email ID of the customer	No
6.	Company website	Link to the official company website	No
7.	Address Line1	Address Line1 as part of Trading address of the entity.	Yes
8.	Locality	Locality as part of Trading address of the entity.	Yes
9.	Country	Country as part of Trading address of the entity.	Yes



#	Column Name	Description	Mandatory
	Pin Code	Pin Code as part of Trading address of the entity.	Yes
		Please Note:	
		Portal:	
10.		Indian Addresses: The Pin-code will be validated against metadata maintained by FIU and will be available as dropdown.	
		Non-Indian Addresses: The Pin-code will be a free text field.	
		Bulk files:	
		Separate fields are provisioned for Indian and Non-Indian addresses.	
		State as part of Trading address of the entity.	Yes
		Please Note:	
	State	Portal:	
11.		Indian Addresses: The State will be validated against metadata maintained by FIU and will be available as dropdown.	
		Non-Indian Addresses: The State will be a free text field and mandatory field will become non-mandatory.	
		Bulk files:	
		Separate fields are provisioned for Indian and Non-Indian addresses.	
		District as part of Trading address of the entity.	Yes
12.	District	Please Note:	
		Portal:	
		Indian Addresses: The district will be validated against metadata maintained	



#	Column Name	Description	Mandatory
		by FIU and will be available as dropdown.	
		Non-Indian Addresses: The district will be a free text field and mandatory field will become non-mandatory.	
		Bulk files:	
		Separate fields are provisioned for Indian and Non-Indian addresses.	
		City / Village / Town as part of Trading address of the entity.	
		Please Note:	
		Portal:	
13.	City / Village / Town	Indian Addresses: The City / Village / Town will be validated against metadata maintained by FIU and will be available as dropdown.	Yes
		Non-Indian Addresses: The City / Village / Town will be a free text field and mandatory field will become non- mandatory.	
		Bulk files:	
		Separate fields are provisioned for Indian and Non-Indian addresses.	
	Customer Type	What type of entity is the customer (LLC/ Pvt. Limited/ HUF/ Partnership/Etc.)	Yes
14.		If the customer type is selected as 'Other', RE should provide the other customer type	
15.	Other Customer Type	If the customer type is selected as 'Other', RE should provide the other customer type	Yes, If the customer type is selected as 'Other'
16.	Customer Risk Level	Risk level assigned to the customer as per most recent risk assessment (Low/ Medium/ High)	Yes



#	Column Name	Description	Mandatory
17.	On-boarding Date	Date of the onboarding of the account holder	Yes
18.	Last KYC Date	Date of the most recent KYC assessment of the customer	Yes
19.	Date of Incorporation	Date of incorporation of the customer	No
20.	Registered Address Line1	Address Line1 as part of Registered Address of Entity	Yes (Threshold)
21.	Registered Locality	Locality as part of Registered Address of Entity	Yes (Threshold)
22.	Registered Country	Country as part of Registered Address of Entity	Yes (Threshold)
23.	Registered Pin Code	<ul> <li>Pin Code as part of Registered Address of Entity</li> <li>Please Note:</li> <li>Portal:</li> <li>Indian Addresses: The Pin-code will be validated against metadata maintained by FIU and will be available as dropdown.</li> <li>Non-Indian Addresses: The Pin-code will be a free text field.</li> <li>Bulk files:</li> <li>Separate fields are provisioned for Indian and Non-Indian addresses.</li> </ul>	Yes (Threshold)
24.	Registered State	State as part of Registered Address of Entity Please Note: Portal: Indian Addresses: The State will be validated against metadata maintained by FIU and will be available as dropdown.	Yes (Threshold)



#	Column Name	Description	Mandatory
		<b>Non-Indian Addresses:</b> The State will be a free text field.	
		Bulk files:	
		Separate fields are provisioned for Indian and Non-Indian addresses.	
		District as part of Registered Address of Entity	
		Please Note:	
		Portal:	
25.	Registered District	Indian Addresses: The district will be validated against metadata maintained by FIU and will be available as dropdown.	Yes (Threshold)
		<b>Non-Indian Addresses:</b> The district will be a free text field.	
		Bulk files:	
		Separate fields are provisioned for Indian and Non-Indian addresses.	
		City / Village / Town as part of Registered Address of Entity	
		Please Note:	
		Portal:	
26.	Registered City / Village / Town	Indian Addresses: The City / Village / Town will be validated against metadata maintained by FIU and will be available as dropdown.	Yes (Threshold)
		Non-Indian Addresses: The City / Village / Town will be a free text field	
		Bulk files:	
		Separate fields are provisioned for Indian and Non-Indian addresses.	
27.	FCRA Status	Whether the account held is registered with FCRA (Yes/ No/ Not Available)	Yes



#	Column Name	Description	Mandatory
28.	FCRA Registration Number	FCRA Registration number of the account	Yes, if FCRA status is 'Yes'
29.	FCRA Registration State	State of FCRA registration of the account	Yes, if FCRA status is 'Yes'
30.	Lines of Business	Customer's line of Business	Yes (Threshold)
31.	Declaration (If UBO is not available)	If UBO is available, KYC details should be provided and linked to the Account with Relationship Type as 'UBO' in Account Person Relation or Policy Person Relation If the UBO (Ultimate Beneficiary owners) is not available, a declaration must be provided.	Yes (Threshold), when applicable

# Entity Identifiers

32.	Company ID Type	Dropdown of the Company ID Type (CIN / FCRN / LLPIN / FLLPIN / SEBI ID)	Yes, If Company ID Number is entered
33.	Company ID Number	Unique ID Number assigned to the customer (CIN / FCRN / LLPIN / FLLPIN / SEBI ID)	One out of the 5 identifiers (Unique Identification number, GSTIN, PAN, TAN, No identifier available) is mandatory
34.	GSTIN	GST ID number of the entity	One out of the 5 identifiers (Unique Identification number, GSTIN, PAN, TAN, No identifier available) is mandatory
35.	PAN	PAN of the entity	One out of the 5 identifiers (Unique Identification number, GSTIN, PAN, TAN, No identifier available) is mandatory Declaration stating PAN does not exist



#	Column Name	Description	Mandatory
36.	Declaration (If PAN is not available)	Declaration to be provided by RE if PAN of the entity is not available	Yes, If PAN is not available
37.	PEKRN	PEKRN of the entity	No
38.	TAN	TAN of the entity	One out of the 5 identifiers (Unique Identification number, GSTIN, PAN, TAN, No identifier available) is mandatory
39.	No identifier available	No identifier available Flag to be checked if No identifier is available for the Entity	One out of the 5 identifiers (Unique Identification number, GSTIN, PAN, TAN, No identifier available) is mandatory Threshold Based mandatory
40.	Other Identifier Name	If identifier other than Unique Identification number, GSTIN, PAN, TAN is used for KYC, specify the name of the identifier.	If identifier other than Unique Identification number, GSTIN, PAN, TAN is used for KYC.
41.	Other Identifier Number	If identifier other than Unique Identification number, GSTIN, PAN, TAN is used for KYC, specify the number of the identifier.	If identifier other than Unique Identification number, GSTIN, PAN, TAN is used for KYC.
42.	IEC	Import export code of the account holder If IEC is not available, declaration should be provided that it is not available.	No
43.	Declaration (If IEC is not available)	Declaration to be provided by RE if IEC of the entity is not available	Yes, If IEC is not available
L	Account Details	To be filled for every account held by the reported customer within the RE	
44.	Account Type	The type of the account needs to be selected	Yes



#	Column Name	Description	Mandatory
45.	Account Number	Account numbers of the account held by the customer.	Yes
46.	Account Status	Status of the account (Active/ Dormant/ Closed/Inactive/Blocked/Frozen)	Yes
47.	Reason for Account Freeze	Specify the reason of Account Freeze	Yes, if Account Status=Frozen
48.	Date of Account Opening	Date of the opening of the account	Yes
49.	Date of Account Closing	Date of closing of the account	Yes, In case of Closed accounts
50.	Branch Code of Account	ID of the branch on which the account was opened	Yes
51.	No Of Debits (In last 12 months)	Number of Debit transactions in the 12 months preceding the first reported transaction	Yes
52.	Total Debit Amount (In last 12 months)	Total amount of debit transactions in the 12 months preceding the first reported transaction	Yes
53.	No Of Credits (In last 12 months)	Number of credit transactions in the 12 months preceding the first reported transaction	Yes
54.	Total Credit Amount (In last 12 months)	Total amount of credit transactions in the 12 months preceding the first reported transaction	Yes
55.	No Of Cash Transaction (In last 12 months)	Number of cash transactions in the 12 months preceding the first reported transaction	Yes
56.	Total Cash Deposit (In last 12 months)	Total credit amount in the 12 months preceding the first reported transaction	Yes
57.	Total Cash Withdrawal (In last 12 months)	Total debit amount in cash in the 12 months preceding the first reported transaction	Yes
	Account Person Relationship	The customers and non-customers should be linked to the account	



#	Column Name	Description	Mandatory
58.	Account Number	Will be dropdown of the already entered Account Number in the Account Details	Yes
59.	Relationship Type	How the customer / non-customer is related to the mentioned account number (Primary Account Holder, Secondary Account Holder, Authorised Signatory, Beneficiary, Nominee, Guarantor)	Yes
60.	Individual / Non- Individual	Specify if the KYC of the linked person is individual or non-individual	Yes
61.	Unique Reference Number	Specify the UCIC of the KYC of the linked person	Yes, if the linked person is a customer
62.	Name of non- customer	Specify the name of the non-customer, the details need to be provided as simplified KYC	Yes, if the linked person is a non-customer

2.5.1.3 KYC Profile – Individual Non-Customers (KCS1)

This table provides the format for reporting the KYC profile of individuals who are not the customers of the RE.

Table 54: KYC	profile - Individu	al Non-customers

#	Column Name	Description	Mandatory
1.	First Name	First name of the individual	Yes
2.	Middle Name	Middle name of the individual	No
3.	Last Name	Last name of the individual	No
4.	Declaration (If Last name is not available)	Declaration to be provided by RE if Last Name of the individual is not available	Yes, if Last name is not available
5.	Date of Birth	Date of Birth of the individual	No
6.	PAN	PAN of the account	No
7.	Declaration (If PAN is not available)	Declaration to be provided by RE if PAN of the individual is not available	Yes, If PAN is not available



#	Column Name	Description	Mandatory
8.	PEKRN	PAN Exempt Investor Category Number of the individual	No
9.	CKYC Number	CKYC Number of the Individual	No Declaration stating CKYC Number does not exist
10.	Declaration (If CKYC is not available)	Declaration to be provided by RE if CKYC Number of the individual is not available	Yes, If CKYC is not available
11.	Passport Number	Passport Number of the individual	No
12.	NREGA Card	NREGA Card number of the individual	No
13.	Voter ID	Voter ID number of the individual	No
14.	Drivers License Number	Driver's License ID of the individual	No
15.	NPR	National Population Registry of the individual	No
16.	Identity verified using Aadhaar ID	Identity verified using Aadhaar ID Flag	No
17.	DIN / DPIN	Director ID number in case the individual is a director	No
18.	Address Line1	Address Line1 as part of Individual's Address	No
19.	Locality	Locality as part of Individual's Address	No
20.	Country	Country as part of Individual's Address	No
		Pin Code as part of Individual's Address	
		Please Note:	
		Portal:	
21.	Pin Code	Indian Addresses: The Pin-code will be validated against metadata maintained by FIU and will be available as dropdown.	No
		<b>Non-Indian Addresses:</b> The Pin-code will be a free text field.	
		Bulk files:	



#	Column Name	Description	Mandatory
		Separate fields are provisioned for Indian and Non-Indian addresses.	
		State as part of Individual's Address	
		Please Note:	
		Portal:	
22.	State	Indian Addresses: The State will be validated against metadata maintained by FIU and will be available as dropdown.	No
		Non-Indian Addresses: The State will be a free text field and mandatory field will become non-mandatory.	
		Bulk files:	
		Separate fields are provisioned for Indian and Non-Indian addresses.	
		District as part of Individual's Address	
		Please Note:	
		Portal:	
23.	District	Indian Addresses: The district will be validated against metadata maintained by FIU and will be available as dropdown.	No
		Non-Indian Addresses: The district will be a free text field and mandatory field will become non-mandatory.	
		Bulk files:	
		Separate fields are provisioned for Indian and Non-Indian addresses.	
	City / Village / Town	City / Village / Town as part of Individual's Address	
24.		Please Note:	No
		Portal:	
		Indian Addresses: The City / Village / Town will be validated against metadata	



#	Column Name	Description	Mandatory
		maintained by FIU and will be available as dropdown.	
		Non-Indian Addresses: The City / Village / Town will be a free text field and mandatory field will become non- mandatory.	
		Bulk files:	
		Separate fields are provisioned for Indian and Non-Indian addresses.	
25.	Secondary Address Line1	Address Line1 as part of Secondary Address of Entity	No
26.	Locality	Locality as part of Secondary Address of Entity	No
27.	Country	Country as part of Secondary Address of Entity	No
		Pin Code as part of Secondary Address of Entity	
		Please Note:	
		Portal:	
28.	Pin Code	Indian Addresses: The Pin-code will be validated against metadata maintained by FIU and will be available as dropdown.	No
		Non-Indian Addresses: The Pin-code will be a free text field.	
		Bulk files:	
		Separate fields are provisioned for Indian and Non-Indian addresses.	
		State as part of Secondary Address of Entity	
29.	State	Please Note:	No
		Portal:	
		Indian Addresses: The State will be validated against metadata maintained	



#	Column Name	Description	Mandatory
		by FIU and will be available as dropdown.	
		Non-Indian Addresses: The State will be a free text field.	
		Bulk files:	
		Separate fields are provisioned for Indian and Non-Indian addresses.	
		District as part of Secondary Address of Entity	
		Please Note:	
		Portal:	
30.	District	Indian Addresses: The district will be validated against metadata maintained by FIU and will be available as dropdown.	No
		Non-Indian Addresses: The district will be a free text field.	
		Bulk files:	
		Separate fields are provisioned for Indian and Non-Indian addresses.	
		City / Village / Town as part of Individual's Address	
		Please Note:	
		Portal:	
31.	City / Village / Town	Indian Addresses: The City / Village / Town will be validated against metadata maintained by FIU and will be available as dropdown.	No
		Non-Indian Addresses: The City / Village / Town will be a free text field	
		Bulk files:	
		Separate fields are provisioned for Indian and Non-Indian addresses.	



#	Column Name	Description	Mandatory
32.	Mobile Number	Mobile number of the individual	No

## 2.5.1.4 KYC Profile – Non-Individual Non-Customers (KCS2)

This table provides the format for reporting the KYC profile of non-individuals who are not the customers of the RE.

#	Column Name	Description	Mandatory
1.	Full Name	Full legal name of the Entity	Yes
2.	Company ID Type	Dropdown of Company ID Type (CIN/ FCRN/ LLPIN/ FLLPIN)	Yes, If Company ID Number is entered
3.	Company ID Number	Unique Company Identification number of the entity	No
4.	GSTIN	GSTIN of the entity	No
5.	PAN	PAN of the account holder	No
6.	Declaration (If PAN is not available)	Declaration to be provided by RE if PAN of the Entity is not available	Yes, If PAN is not available
7.	PEKRN	PAN Exempt Investor Category Number of the Entity	No
8.	Registered Address Line1	Address Line1 as part of Registered Address of Entity	No
9.	Locality	Locality as part of Registered Address of Entity	No
10.	Country	Country as part of Registered Address of Entity	No
		Pin Code as part of Registered Address of Entity	
		Please Note:	
11.	Pin Code	Portal:	No
		Indian Addresses: The Pin-code will be validated against metadata maintained by FIU and will be available as dropdown.	

## Table 55: KYC profile - Non-individual Non-customers



#	Column Name	Description	Mandatory
		Non-Indian Addresses: The Pin-code will be a free text field.	
		Bulk files:	
		Separate fields are provisioned for Indian and Non-Indian addresses.	
		State as part of Registered Address of Entity	
		Please Note:	
		Portal:	
12.	State	Indian Addresses: The State will be validated against metadata maintained by FIU and will be available as dropdown.	No
		Non-Indian Addresses: The State will be a free text field.	
		Bulk files:	
		Separate fields are provisioned for Indian and Non-Indian addresses.	
		District as part of Registered Address of Entity	
		Please Note:	
		Portal:	
13.	District	Indian Addresses: The district will be validated against metadata maintained by FIU and will be available as dropdown.	No
		Non-Indian Addresses: The district will be a free text field.	
		Bulk files:	
		Separate fields are provisioned for Indian and Non-Indian addresses.	
14.	City / Village / Town	City / Village / Town as part of Registered Address of Entity	No



#	Column Name	Description	Mandatory
		Please Note:	
		Portal:	
		Indian Addresses: The City / Village / Town will be validated against metadata maintained by FIU and will be available as dropdown.	
		Non-Indian Addresses: The City / Village / Town will be a free text field	
		Bulk files:	
		Separate fields are provisioned for Indian and Non-Indian addresses.	
15.	Secondary Address Line1	Address Line1 as part of Secondary Address of Entity	No
16.	Locality	Locality as part of Secondary Address of Entity	No
17.	Country	Country as part of Secondary Address of Entity	No
		Pin Code as part of Secondary Address of Entity	
		Please Note:	
		Portal:	
18.	Pin Code	Indian Addresses: The Pin-code will be validated against metadata maintained by FIU and will be available as dropdown.	No
		Non-Indian Addresses: The Pin-code will be a free text field.	
		Bulk files:	
		Separate fields are provisioned for Indian and Non-Indian addresses.	
19.	State	State as part of Secondary Address of Entity <u>Please Note:</u>	No



#	Column Name	Description	Mandatory
		Portal: Indian Addresses: The State will be validated against metadata maintained by FIU and will be available as dropdown. Non-Indian Addresses: The State will be	
		a free text field. Bulk files: Separate fields are provisioned for Indian and Non-Indian addresses.	
20.	District	District as part of Secondary Address of Entity Please Note: Portal: Indian Addresses: The district will be validated against metadata maintained by FIU and will be available as dropdown. Non-Indian Addresses: The district will be a free text field. Bulk files:	No
21.	City / Village / Town	Separate fields are provisioned for Indian and Non-Indian addresses. City / Village / Town as part of Entity Address <u>Please Note:</u> Portal: Indian Addresses: The City / Village /	No
21.	,,	Town will be validated against metadata maintained by FIU and will be available as dropdown. Non-Indian Addresses: The City / Village / Town will be a free text field Bulk files:	



#	Column Name	Description	Mandatory
		Separate fields are provisioned for Indian and Non-Indian addresses.	
22.	Mobile Number	Mobile number of the account holder (Option available to add multiple values)	No

## 2.5.2 Transaction Formats

## 2.5.2.1 Brokerage Firms: Transaction Format (TS7)

This format will be used by brokerage firms to report suspicious transactions

_ / /		c .		/
Table 56:	Transaction	tormat –	Brokeraae	Firms (TS7
1 0.010 0 01	110110000001011	<i>J</i> 0 <i>i i i i i i i i i i</i>	Dionerage	

#	Column Name	Description	Mandatory
1.	Relationship Flag	Flag Indicating the relationship the entity in the report maintains with the RE (Customer/Non-Customer)	Yes
2.	Trade Date	Date of the transaction	Yes
3.	Trade Time	Time of the transaction	No
4.	Transaction ID	Unique Transaction ID	Yes
5.	DP ID	Unique ID of the Depository participant	No
6.	Declaration (If DP ID is not available)	Declaration to be provided by RE if DP ID is not available	Yes, if DP ID is not available
7.	Client ID/Customer ID/UCIC	Unique Customer Identification Code	Yes, for customers
8.	Related Bank Account Number	Account Number connected to the DP ID	Yes, if DP ID available
9.	Related Account IFSC	Account IFSC connected to the DP ID	Yes, if DP ID available
10.	Trade Type	Whether the traded products were Equities, Futures or Options	Yes
11.	Transaction Type	Whether transaction was buy or sell	Yes
12.	ISIN/ Product Code	International Securities Identification Number/Unique ID code of the product	No



#	Column Name	Description	Mandatory
13.	Commodity exchange code	Commodity exchange code of the product	No
14.	Security Code	Security Code of the product	No
15.	Number of Units/Lots	Number or Units/Lots which were sold/purchased	Yes
16.	Rate per Units/Lots	Rate at which the above-mentioned units were sold/purchased	Yes
17.	Call/Put	What type of transaction was reported in case Trade Type is Futures or Options	Yes, in case Trade Type is Futures or Options
18.	Strike Price	Strike price of Futures or Options traded	Yes, in case Trade Type is Futures or Options
19.	Expiry Date	Expiry date of Futures or options traded	Yes, in case Trade Type is Futures or Options
20.	Amount	Amount of the transaction	Yes

## 2.5.2.2 Transaction format (TS9)

This format is to be used by depositories to report suspicious transactions.

Table 57: Transaction Formats - Brokerages (TS	9
--	---

#	Column Name	Description	Mandatory
1.	Relationship Flag	Flag Indicating the relationship the entity in the report maintains with the RE(Customer/Non-Customer)	Yes
2.	Transaction Date	Date of the transaction / transfer	Yes
3.	Transaction Time	Time of the transaction / transfer	No
4.	Transaction ID	Unique Transaction ID	Yes
5.	BOID	Unique ID of the Beneficiary	Yes
6.	DP ID	Unique ID of the Depository	Yes



#	Column Name	Description	Mandatory
7.	BO ID Folio Valuation	Total Value of the portfolio of the beneficiary	Yes
8.	BO ID Flag	Whether the beneficiary is a buyer or a seller	Yes
9.	Customer Name	Name of the customer	Yes
10.	Transaction Type	Whether transaction was a market or an off- market transaction	Yes
11.	ISIN/Product Code	International Securities Identification Number/Unique ID code of the product	No
12.	ISIN/Product Market Rate	International Securities Identification Number/Unique ID code of the product	No
13.	Transfer Quantity	Number of units/lots traded	Yes
14.	Transfer Amount	Amount of the transaction	Yes
15.	Rate of transaction	Rate at which the off-market transaction was conducted	No
16.	Seller / Transferor Name	Name of the seller	No
17.	Buyer / Transferee Name	Name of the buyer	No
18.	Reason Code	Reason code for the transaction	Yes

## 2.5.3 Grounds of Suspicion (GS1)

Initial Display will show the KYC Profile. All but the last field will be Auto Populated by the system and will be non-editable in the GoS format.

#	Column Name	Description	Mandatory
1.	Name	Name of the entity to be reported	Auto Populated
2.	Address		Auto Populated
3.	PAN (mandatory) PAN to be provided	PAN of the entity to be reported.	Auto Populated

Table 58: Grounds of Suspicion - KYC (GS1)



#	Column Name	Description	Mandatory
	or bank to attest 'not available'		
4.	Unique ID (CKYC/GSTN/CIN)		Auto Populated
5.	Risk		Auto Populated
6.	Profession/ LOB		Auto Populated
7.	Income (per year)		Auto Populated
8.	Role (Main / associate)	If there are multiple entities mentioned in the STR the PO would identify the main person and the associated persons	To be filled by PO

The second part will display the transactions which were reported. These transactions will be Auto Populated by the system and will be non-editable in the GoS format.

Table 59: Grounds of Suspicion	ı - Transactions (GS1)
--------------------------------	------------------------

Type of Transaction	Debit	Credit	Total Transaction Count	Amount (in INR)
Cash				
Card				
IMPS				
UPI				
NEFT/RTGS				
CBWT				
General Transaction				

The third part will display the Account Details of all reported accounts in the following format. These fields will be Auto Populated by the system and will be non-editable in the GoS format.

Field		Description	Mandatory
Account num	ber	Reported account Number	Auto Populated
Total debit in last 12 months	Number of transactions	Number of Debit transactions in the 12 months preceding the first reported transaction	Auto Populated
	Amount (in INR)	Total amount of debit transactions in the 12 months preceding the first reported transaction	Auto Populated
Total credit in last 12	Number of transactions	Number of credit transactions in the 12 months preceding the first reported transaction	Auto Populated
months	Amount (in INR)	Total amount of credit transactions in the 12 months preceding the first reported transaction	Auto Populated
Tatal assh	Number of transactions	Number of cash transactions in the 12 months preceding the first reported transaction	Auto Populated
Total cash transactions in last 12 months	Deposit Amount (in INR)	Total credit amount in the 12 months preceding the first reported transaction	Auto Populated
	Withdrawal Amount (in INR)	Total debit amount in cash in the 12 months preceding the first reported transaction	Auto Populated

### Table 60: Grounds of Suspicion - Account Details (GS1)

RE will be required to mention the below details of the fund flow on the reported transactions

#### Table 61: Grounds of Suspicion - Fund Flow (GS1)

Field	Description	Mandatory
Source of Funds	From whom did the concerned entity receive the funds which were reported	Yes
Destination of funds	To whom did the concerned entity send the funds which were reported	Yes

RE will then be required to add tags to the report depending on suspicions

Field	Description	Mandatory
Suspicion due to	<ul> <li>A choice will need to be made from the 4 main sources of suspicion</li> <li>Proceeds of crime</li> <li>Unusual or complex transactions</li> <li>No economic rationale or bonafide purposes</li> <li>(Suspicion of) financing of terrorism</li> </ul>	Yes
Source of alert	A choice will need to be made from the 10 main sources of STR trigger	Yes
Red Flag Indicator	A choice will need to be made from a list which will be available as a drop down based on source selected above, as per applicable RE category	Yes
Type of Suspicion	A choice will need to be made from a high-level dictionary which will be provided, with an option to add a new tag with approval of FIU	Yes

RE will then respond to queries that would be system generated based on the alerts selected above. RE will also add the detailed narration and if available, attachments.

Table 63: Grounds of Suspicion: Queries, Attachment and Narration (GS1)

Field	Description	Mandatory
Queries (One or more)	Based on the tags submitted under "Type of suspicion" by the RE, the system would prompt a set of relevant queries for the RE to answer. These queries would help the FIU understand the case better and support the respective LEA.	No
Narration	RE will be required to enter a narration, explaining the RE's point of view, explaining the reasons leading to the suspicion on the entity. This free text will be limited to 20,000 characters and will be expected to have the details of the entity, his suspicious activities and any information which might be relevant to the report	Yes
Attachments	RE will have an option to attach any documents to the report which may help the FIU or the relevant LEA in processing the report.	Yes

Field	Description	Mandatory
	Graphical/pictorial/descriptive analysis can be uploaded in pdf format	
	Up to 5 attachments will be allowed to be attached, size of each not exceeding 5MB	

## 2.6 Reporting Formats for Exchange Houses

### 2.6.1 KYC Formats

This section covers the KYC formats, for both customers and non-customers, to be reported by exchange houses.

2.6.1.1 KYC Profile – Individuals (KC1)

This table provides the format for reporting the KYC profile of individual customers.

### Table 64: KYC profile - individuals (KC1)

#	Column Name	Description	Mandatory

### Individual Details

1.	First name	First name of the account holder	Yes
2.	Middle name	Middle name of the account holder	No
3.	Last name	Last name of the account holder	No, with declaration stating Last name does not exist
4.	Declaration (If Last name is not available)	Declaration to be provided by RE if Last Name of the account Holder is not available	Yes, if Last name is not available
5.	Gender	Gender of the account holder	Yes
6.	Nationality	Nationality of the account holder	Yes
7.	Name of Father	Account Holder's Father's Name	No
8.	Name of Mother	Account Holder's Mother's Name	No
9.	Spouse/Partner Name	Account Holder's Spouse's/Partner's Name	No
10.	Mobile Number	Mobile number of the account holder	Yes (Threshold)
11.	Alternate Mobile Number	Mobile number of the account holder	No



#	Column Name	Description	Mandatory
12.	Telephone Number	Landline Phone Number of the account holder	No
13.	Email ID	E-Mail ID of the account holder	No
14.	Date of Birth	Date of Birth of the account holder	Yes
15.	Primary Address 1	Primary Address 1 as part of primary address.	Yes
16.	Primary Address Locality	Primary Address Locality as part of primary address	Yes
17.	Primary Address Country	Primary Address Country as part of primary address	Yes
		Primary Address Pin Code as part of primary address.	
		Please Note:	
		Portal:	
18.	Primary Address Pin Code	Indian Addresses: The Pin-code will be validated against metadata maintained by FIU and will be available as dropdown.	Yes
		Non-Indian Addresses: The Pin-code will be a free text field and mandatory field will become non-mandatory.	
		Bulk files:	
		Separate fields are provisioned for Indian and Non-Indian addresses.	
		Primary Address State as part of primary address.	
		Please Note:	
		Portal:	
19.	Primary Address State	Indian Addresses: The State will be validated against metadata maintained by FIU and will be available as dropdown.	Yes
		Non-Indian Addresses: The State will be a free text field and mandatory field will become non-mandatory.	



#	Column Name	Description	Mandatory
		Bulk files: Separate fields are provisioned for Indian	
		and Non-Indian addresses.	
		Primary Address District as part of primary address.	
		Please Note:	
		Portal:	
20.	Primary Address District	Indian Addresses: The district will be validated against metadata maintained by FIU and will be available as dropdown.	Yes
		<b>Non-Indian Addresses:</b> The district will be a free text field and mandatory field will become non-mandatory.	
		Bulk files:	
		Separate fields are provisioned for Indian and Non-Indian addresses.	
	Primary Address City / Village / Town	Primary Address City / Village / Town as part of primary address.	
		Please Note:	
		Portal:	
21.		Indian Addresses: The City / Village / Town will be validated against metadata maintained by FIU and will be available as dropdown.	Yes
		Non-Indian Addresses: The City / Village / Town will be a free text field and mandatory field will become non- mandatory.	
		Bulk files:	
		Separate fields are provisioned for Indian and Non-Indian addresses.	
22.	Secondary Address 1	Secondary Address 1 as part of Secondary address	No



#	Column Name	Description	Mandatory
23.	Secondary Address Locality	Secondary Address Locality as part of Secondary address	No
24.	Secondary Address Country	Secondary Address Country as part of Secondary address	No
		Secondary Address Pin Code as part of Secondary address.	
		Please Note:	
		Portal:	
25.	Secondary Address Pin Code	Indian Addresses: The Pin-code will be validated against metadata maintained by FIU and will be available as dropdown.	No
		Non-Indian Addresses: The Pin-code will be a free text field and mandatory field will become non-mandatory.	
		Bulk files:	
		Separate fields are provisioned for Indian and Non-Indian addresses.	
		Secondary Address State as part of Secondary address.	
		Please Note:	
		Portal:	
26.	Secondary Address State	Indian Addresses: The Pin-code will be validated against metadata maintained by FIU and will be available as dropdown.	No
		Non-Indian Addresses: The Pin-code will be a free text field and mandatory field will become non-mandatory.	
		Bulk files:	
		Separate fields are provisioned for Indian and Non-Indian addresses.	
		Secondary Address District as part of	
27.	Secondary Address District	Secondary address.	No
		Please Note:	



#	Column Name	Description	Mandatory
		Portal:	
		Indian Addresses: The Pin-code will be validated against metadata maintained by FIU and will be available as dropdown.	
		Non-Indian Addresses: The Pin-code will be a free text field and mandatory field will become non-mandatory.	
		Bulk files:	
		Separate fields are provisioned for Indian and Non-Indian addresses.	
		Secondary Address City / Village / Town	
		as part of Secondary address.	
		Please Note:	
		Portal:	
28.	Secondary Address City / Village / Town	Indian Addresses: The Pin-code will be validated against metadata maintained by FIU and will be available as dropdown.	No
	village / Town	<b>Non-Indian Addresses:</b> The Pin-code will be a free text field and mandatory field will become non-mandatory.	
		Bulk files:	
		Separate fields are provisioned for Indian and Non-Indian addresses.	

# Individual Identifiers

29.	UCIC	Unique Customer Identification Code	Yes
30.	PAN	PAN of the account holder	Yes (Threshold)
31.	Declaration (If PAN is not available)	Declaration to be provided by RE if PAN of the account Holder is not available	Yes, If PAN is not available
32.	PEKRN	PAN Exempt Investor Category Number of the account holder	No
33.	CKYC number	CKYC Number of the account holder	Yes (Threshold) in case PAN doesn't exist for the customer.



#	Column Name	Description	Mandatory
			No, in case of legacy customers
34.	Declaration (If CKYC is not available)	Declaration to be provided by RE if CKYC Number of the account Holder is not available	Yes, lf CKYC is not available
35.	Passport Number	Passport Number of the account holder	Mandatory if the customer is NRE/NRO One out of the 6 (Passport/ NREGA card/ Voter ID/ Driver's License/ NPR/ Identity verified using Aadhaar ID) is mandatory in case both PAN and CKYC are not available. OVD list is subject to the regulatory body of the concerned RE
36.	NREGA Card	NREGA Card number of the account holder	One out of the 6 (Passport/ NREGA card/ Voter ID/ Driver's License/ NPR/ Identity verified using Aadhaar ID) is mandatory in case both PAN and CKYC are not available. OVD list is subject to the regulatory body of the concerned RE
37.	Voter ID	Voter ID number of the account holder	One out of the 6 (Passport/ NREGA card/ Voter ID/ Driver's License/ NPR/ Identity verified using Aadhaar ID) is mandatory in case both PAN and CKYC are not available.



#	Column Name	Description	Mandatory
			OVD list is subject to the regulatory body of the concerned RE
38.	Drivers License Number	Driver's License ID of the account holder	One out of the 6 (Passport/ NREGA card/ Voter ID/ Driver's License/ NPR/ Identity verified using Aadhaar ID) is mandatory in case both PAN and CKYC are not available.
			OVD list is subject to the regulatory body of the concerned RE
39.	NPR	National Population Registry of the account holder	One out of the 6 (Passport/ NREGA card/ Voter ID/ Driver's License/ NPR/ Identity verified using Aadhaar ID) is mandatory in case both PAN and CKYC are not available.
			OVD list is subject to the regulatory body of the concerned RE
40.	Identity verified using Aadhaar ID	Identity verified using Aadhaar ID Flag	One out of the 6 (Passport/ NREGA card/ Voter ID/ Driver's License/ NPR/ Identity verified using Aadhaar ID) is mandatory in case both PAN and CKYC are not available.
			OVD list is subject to the regulatory body of the concerned RE
41.	Other Identifier Name	If identifier other than PAN / CKYC / Passport/ NREGA card/ Voter ID/ Driver's License/ NPR/ Identity verified using	If identifier other than PAN / CKYC / Passport/ NREGA card/ Voter ID/ Driver's License/ NPR/



#	Column Name	Description	Mandatory
		Aadhaar ID is used for KYC, specify the name of the identifier.	Identity verified using Aadhaar ID is used for KYC.
42.	Other Identifier Number	If identifier other than PAN / CKYC / Passport/ NREGA card/ Voter ID/ Driver's License/ NPR/ Identity verified using Aadhaar ID is used for KYC, specify the number of the identifier.	If identifier other than PAN / CKYC / Passport/ NREGA card/ Voter ID/ Driver's License/ NPR/ Identity verified using Aadhaar ID is used for KYC.
43.	DIN/DPIN	Director ID number in case the individual is a director	No

Individual Profile

44.	Customer Type	Type of individual is the customer. If the customer type is selected as 'Other', RE should provide the other customer type	Yes
45.	Other Customer Type	If the customer type is selected as 'Other', then RE needs to enter in this field.	Yes, If the customer type is selected as 'Other'
46.	Customer ID	Customer ID assigned to customer	Yes
47.	Employer Name	Name of the individual's employer	No
48.	Employer Address 1	Employer Address 1 as part of Address of the employer of the individual	No
49.	Employer Address Locality	Employer Address Locality as part of Address of the employer of the individual	No
50.	Employer Address Country	Employer Address Country as part of Address of the employer of the individual	No
		Employer Address Pin Code as part of Address of the employer of the individual.	
		Please Note:	
51.	Employer Address Pin Code	Portal:	No
		Indian Addresses: The Pin-code will be validated against metadata maintained by FIU and will be available as dropdown.	



#	Column Name	Description	Mandatory
		Non-Indian Addresses: The Pin-code will be a free text field.	
		Bulk files:	
		Separate fields are provisioned for Indian and Non-Indian addresses.	
		Employer Address State as part of Address of the employer of the individual.	
		Please Note:	
		Portal:	
52.	Employer Address State	Indian Addresses: The State will be validated against metadata maintained by FIU and will be available as dropdown.	No
		<b>Non-Indian Addresses:</b> The State will be a free text field.	
		Bulk files:	
		Separate fields are provisioned for Indian and Non-Indian addresses.	
		Employer Address District as part of Address of the employer of the individual.	
		Please Note:	
		Portal:	
53.	Employer Address District	Indian Addresses: The district will be validated against metadata maintained by FIU and will be available as dropdown.	No
		Non-Indian Addresses: The district will be a free text field.	
		Bulk files:	
		Separate fields are provisioned for Indian and Non-Indian addresses.	
		Employer Address City / Village / Town.	
54.	Employer Address City / Village / Town	Please Note:	No
		Portal:	



#	Column Name	Description	Mandatory
		Indian Addresses: The City / Village / Town will be validated against metadata maintained by FIU and will be available as dropdown.	
		Non-Indian Addresses: The Pin-code will be a free text field.	
		Bulk files:	
		Separate fields are provisioned for Indian and Non-Indian addresses.	
		Type of Business/Occupation	
55.	Occupation	Individual's business/Occupation (Private Sector, Self Employed, Government sector - Public, Government Sector - Central, Government sector - State Professional, Retired, Housewife, Student, Others (Along with a free text field).	No
56.	Other Occupation	If Type of Business/Occupation is selected as 'Others', then RE needs to enter in this field.	Yes, If Occupation is selected as 'Others'
57.	Date of Customer On- boarding	Date on which the customer first opened an account with the RE	Yes
58.	Annual Income (INR)	Customer's annual income	No
59.	Customer Risk Level	Risk level assigned to the customer as per last risk assessment (Low/ Medium/ High)	Yes
60.	Date of last KYC / re-KYC	Most recent date on which the KYC of the customer was conducted	Yes
	Account Details	To be filled for every account held by the reported customer within the RE	

61.	Account Type	The type of the account needs to be selected	Yes
62.	Account Number	Account numbers of the account held by the customer.	Yes
63.	Account Status	Status of the account (Active/ Dormant/ Closed/Inactive/Blocked/Frozen)	Yes



#	Column Name	Description	Mandatory
64.	Reason for Account Freeze	Specify the reason of Account Freeze	Yes, if Account Status=Frozen
65.	Date of Account Opening	Date of the opening of the account	Yes
66.	Date of Account Closing	Date of closing of the account	Yes, In case of Closed accounts
67.	Branch Code of Account	ID of the branch on which the account was opened	Yes
68.	No Of Debits (In last 12 months)	Number of Debit transactions in the 12 months preceding the first reported transaction	Yes
69.	Total Debit Amount (In last 12 months)	Total amount of debit transactions in the 12 months preceding the first reported transaction	Yes
70.	No Of Credits (In last 12 months)	Number of credit transactions in the 12 months preceding the first reported transaction	Yes
71.	Total Credit Amount (In last 12 months)	Total amount of credit transactions in the 12 months preceding the first reported transaction	Yes
72.	No Of Cash Transaction (In last 12 months)	Number of cash transactions in the 12 months preceding the first reported transaction	Yes
73.	Total Cash Deposit (In last 12 months)	Total credit amount in the 12 months preceding the first reported transaction	Yes
74.	Total Cash Withdrawal (In last 12 months)	Total debit amount in cash in the 12 months preceding the first reported transaction	Yes

# Account Person Relation

The customers and non-customers should be linked to the account

75.	Account Number	Will be dropdown of the already entered Account Number in the Account Details	Yes
76.	Relationship Type	How the customer / non-customer is related to the mentioned account number	Yes

#	Column Name	Description	Mandatory
		(Primary Account Holder, Secondary Account Holder, Authorised Signatory, Beneficiary, Nominee, Guarantor)	
77.	Individual / Non-Individual	Specify if the KYC of the linked person is individual or non-individual	Yes
78.	Unique Reference Number	Specify the UCIC of the KYC of the linked person	Yes, if the linked person is a customer
79.	Name of non-customer	Specify the name of the non-customer, the details need to be provided as simplified KYC	Yes, if the linked person is a non-customer

# 2.6.1.2 KYC Profile – Non-Individual (KC2)

This table provides the format for reporting the KYC profile of Non-Individual customers.

Table 65: KYC Profile -	Non-Individual (KC2)
-------------------------	----------------------

#	Column Name	Description	Mandatory
	Entity profile		
1.	UCIC	Unique customer ID number	Yes
2.	Entity Name	Name of the Entity	Yes
3.	Mobile Number	Mobile number of the account holder	Yes (Threshold)
4.	Telephone Number	Landline phone number of the entity	No
5.	Email ID	Email ID of the customer	No
6.	Company website	Link to the official company website	No
7.	Address Line1	Address Line1 as part of Trading address of the entity.	Yes
8.	Locality	Locality as part of Trading address of the entity.	Yes
9.	Country	Country as part of Trading address of the entity.	Yes
10.	Pin Code	Pin Code as part of Trading address of the entity. Please Note:	Yes



#	Column Name	Description	Mandatory
		Portal: Indian Addresses: The Pin-code will be validated against metadata maintained by FIU and will be available as dropdown.	
		Non-Indian Addresses: The Pin-code will be a free text field.	
		Bulk files:	
		Separate fields are provisioned for Indian and Non-Indian addresses.	
		State as part of Trading address of the entity.	
		Please Note:	
		Portal:	
11.	State	Indian Addresses: The State will be validated against metadata maintained by FIU and will be available as dropdown.	Yes
		<b>Non-Indian Addresses:</b> The State will be a free text field and mandatory field will become non-mandatory.	
		Bulk files:	
		Separate fields are provisioned for Indian and Non-Indian addresses.	
		District as part of Trading address of the entity.	
		Please Note:	
		Portal:	
12.	District	Indian Addresses: The district will be validated against metadata maintained by FIU and will be available as dropdown.	Yes
		Non-Indian Addresses: The district will be a free text field and mandatory field will become non-mandatory.	



#	Column Name	Description	Mandatory
		Bulk files: Separate fields are provisioned for Indian and Non-Indian addresses.	
13.	City / Village / Town	City / Village / Town as part of Trading address of the entity. Please Note: Portal: Indian Addresses: The City / Village / Town will be validated against metadata maintained by FIU and will be available as dropdown. Non-Indian Addresses: The City / Village / Town will be a free text field and mandatory field will become non- mandatory. Bulk files: Separate fields are provisioned for Indian and Non-Indian addresses.	Yes
14.	Customer Type	What type of entity is the customer (LLC/ Pvt. Limited/ HUF/ Partnership/Etc.) If the customer type is selected as 'Other', RE should provide the other customer type	Yes
15.	Other Customer Type	If the customer type is selected as 'Other', RE should provide the other customer type	Yes, If the customer type is selected as 'Other'
16.	Customer Risk Level	Risk level assigned to the customer as per most recent risk assessment (Low/ Medium/ High)	Yes
17.	On-boarding Date	Date of the onboarding of the account holder	Yes
18.	Last KYC Date	Date of the most recent KYC assessment of the customer	Yes



#	Column Name	Description	Mandatory
19.	Date of Incorporation	Date of incorporation of the customer	No
20.	Registered Address Line1	Address Line1 as part of Registered Address of Entity	Yes (Threshold)
21.	Registered Locality	Locality as part of Registered Address of Entity	Yes (Threshold)
22.	Registered Country	Country as part of Registered Address of Entity	Yes (Threshold)
		Pin Code as part of Registered Address of Entity	
		<u>Please Note:</u> Portal:	
23.	Registered Pin Code	Indian Addresses: The Pin-code will be validated against metadata maintained by FIU and will be available as dropdown.	Yes (Threshold)
		Non-Indian Addresses: The Pin-code will be a free text field.	
		Bulk files:	
		Separate fields are provisioned for Indian and Non-Indian addresses.	
		State as part of Registered Address of Entity	
		Please Note:	
		Portal:	
24.	Registered State	Indian Addresses: The State will be validated against metadata maintained by FIU and will be available as dropdown.	Yes (Threshold)
		Non-Indian Addresses: The State will be a free text field.	
		Bulk files:	
		Separate fields are provisioned for Indian and Non-Indian addresses.	



#	Column Name	Description	Mandatory
		District as part of Registered Address of Entity	
		Please Note:	
		Portal:	
25.	Registered District	Indian Addresses: The district will be validated against metadata maintained by FIU and will be available as dropdown.	Yes (Threshold)
		Non-Indian Addresses: The district will be a free text field.	
		Bulk files:	
		Separate fields are provisioned for Indian and Non-Indian addresses.	
		City / Village / Town as part of Registered Address of Entity	
		Please Note:	
		Portal:	
26.	Registered City / Village / Town	Indian Addresses: The City / Village / Town will be validated against metadata maintained by FIU and will be available as dropdown.	Yes (Threshold)
		Non-Indian Addresses: The City / Village / Town will be a free text field	
		Bulk files:	
		Separate fields are provisioned for Indian and Non-Indian addresses.	
27.	FCRA Status	Whether the account held is registered with FCRA (Yes/ No/ Not Available)	Yes
28.	FCRA Registration Number	FCRA Registration number of the account	Yes, if FCRA status is 'Yes'
29.	FCRA Registration State	State of FCRA registration of the account	Yes, if FCRA status is 'Yes'
30.	Lines of Business	Customer's line of Business	Yes (Threshold)



#	Column Name	Description	Mandatory
31.	Declaration (If UBO is not available)	If UBO is available, KYC details should be provided and linked to the Account with Relationship Type as 'UBO' in Account Person Relation or Policy Person Relation If the UBO (Ultimate Beneficiary owners) is not available, a declaration must be provided.	Yes (Threshold), when applicable

# **Entity Identifiers**

32.	Company ID Type	Dropdown of the Unique ID (CIN / FCRN / LLPIN / FLLPIN / SEBI ID)	Yes, If Company ID Number is entered
33.	Company ID Number	Unique ID Number assigned to the customer (CIN / FCRN / LLPIN / FLLPIN / SEBI ID)	One out of the 5 identifiers (Unique Identification number, GSTIN, PAN, TAN, No identifier available) is mandatory
34.	GSTIN	GST ID number of the entity	One out of the 5 identifiers (Unique Identification number, GSTIN, PAN, TAN, No identifier available) is mandatory
35.	PAN	PAN of the entity	One out of the 5 identifiers (Unique Identification number, GSTIN, PAN, TAN, No identifier available) is mandatory Declaration stating PAN does not exist
36.	Declaration (If PAN is not available)	Declaration to be provided by RE if PAN of the entity is not available	Yes, If PAN is not available
37.	PEKRN	PEKRN of the entity	No
38.	TAN	TAN of the entity	One out of the 5 identifiers (Unique Identification number, GSTIN, PAN, TAN, No



#	Column Name	Description	Mandatory
			identifier available) is mandatory
39.	No identifier available	No identifier available Flag to be checked if No identifier is available for the Entity	One out of the 5 identifiers (Unique Identification number, GSTIN, PAN, TAN, No identifier available) is mandatory Threshold Based
40.	Other Identifier Name	If identifier other than Unique Identification number, GSTIN, PAN, TAN is used for KYC, specify the name of the identifier.	mandatory If identifier other than Unique Identification number, GSTIN, PAN, TAN is used for KYC.
41.	Other Identifier Number	If identifier other than Unique Identification number, GSTIN, PAN, TAN is used for KYC, specify the number of the identifier.	If identifier other than Unique Identification number, GSTIN, PAN, TAN is used for KYC.
42.	IEC	Import export code of the account holder If IEC is not available, declaration should be provided that it is not available.	No
43.	Declaration (If IEC is not available)	Declaration to be provided by RE if IEC of the entity is not available	Yes, If IEC is not available
L	Account Details	To be filled for every account held by the reported customer within the RE	
		The type of the account needs to be	

48.	Date of Account Opening	Date of the opening of the account	Yes
47.	Reason for Account Freeze	Specify the reason of Account Freeze	Yes, if Account Status=Frozen
46.	Account Status	Status of the account (Active/ Dormant/ Closed/Inactive/Blocked/Frozen)	Yes
45.	Account Number	Account numbers of the account held by the customer.	Yes
44.	Account Type	The type of the account needs to be selected	Yes



#	Column Name	Description	Mandatory
49.	Date of Account Closing	Date of closing of the account	Yes, In case of Closed accounts
50.	Branch Code of Account	ID of the branch on which the account was opened	Yes
51.	No Of Debits (In last 12 months)	Number of Debit transactions in the 12 months preceding the first reported transaction	Yes
52.	Total Debit Amount (In last 12 months)	Total amount of debit transactions in the 12 months preceding the first reported transaction	Yes
53.	No Of Credits (In last 12 months)	Number of credit transactions in the 12 months preceding the first reported transaction	Yes
54.	Total Credit Amount (In last 12 months)	Total amount of credit transactions in the 12 months preceding the first reported transaction	Yes
55.	No Of Cash Transaction (In last 12 months)	Number of cash transactions in the 12 months preceding the first reported transaction	Yes
56.	Total Cash Deposit (In last 12 months)	Total credit amount in the 12 months preceding the first reported transaction	Yes
57.	Total Cash Withdrawal (In last 12 months)	Total debit amount in cash in the 12 months preceding the first reported transaction	Yes

Account Person Relationship The customers and non-customers should be linked to the account

58.	Account Number	Will be dropdown of the already entered Account Number in the Account Details	Yes
59.	Relationship Type	How the customer / non-customer is related to the mentioned account number (Primary Account Holder, Secondary Account Holder, Authorised Signatory, Beneficiary, Nominee, Guarantor)	Yes



#	Column Name	Description	Mandatory
60.	Individual / Non- Individual	Specify if the KYC of the linked person is individual or non-individual	Yes
61.	Unique Reference Number	Specify the UCIC of the KYC of the linked person	Yes, if the linked person is a customer
62.	Name of non- customer	Specify the name of the non-customer, the details need to be provided as simplified KYC	Yes, if the linked person is a non-customer

### 2.6.1.3 KYC Profile – Individual Non-Customers (KCS1)

This table provides the format for reporting the KYC profile of individuals who are not the customers of the RE.

#	Column Name	Description	Mandatory
1.	First Name	First name of the individual	Yes
2.	Middle Name	Middle name of the individual	No
3.	Last Name	Last name of the individual	No
4.	Declaration (If Last name is not available)	Declaration to be provided by RE if Last Name of the individual is not available	Yes, if Last name is not available
5.	Date of Birth	Date of Birth of the individual	No
6.	PAN	PAN of the account	No
7.	Declaration (If PAN is not available)	Declaration to be provided by RE if PAN of the individual is not available	Yes, If PAN is not available
8.	PEKRN	PAN Exempt Investor Category Number of the individual	No
			No
9.	CKYC Number	CKYC Number of the Individual	Declaration stating CKYC Number does not exist
10.	Declaration (If CKYC is not available)	Declaration to be provided by RE if CKYC Number of the individual is not available	Yes, If CKYC is not available
11.	Passport Number	Passport Number of the individual	No

#### Table 66: KYC profile - Individual Non-customers



#	Column Name	Description	Mandatory
12.	NREGA Card	NREGA Card number of the individual	No
13.	Voter ID	Voter ID number of the individual	No
14.	Drivers License Number	Driver's License ID of the individual	No
15.	NPR	National Population Registry of the individual	No
16.	Identity verified using Aadhaar ID	Identity verified using Aadhaar ID Flag	No
17.	DIN / DPIN	Director ID number in case the individual is a director	No
18.	Address Line1	Address Line1 as part of Individual's Address	No
19.	Locality	Locality as part of Individual's Address	No
20.	Country	Country as part of Individual's Address	No
21.	Pin Code	<ul> <li>Pin Code as part of Individual's Address</li> <li>Please Note:</li> <li>Portal:</li> <li>Indian Addresses: The Pin-code will be validated against metadata maintained by FIU and will be available as dropdown.</li> <li>Non-Indian Addresses: The Pin-code will be a free text field.</li> <li>Bulk files:</li> <li>Separate fields are provisioned for Indian and Non-Indian addresses.</li> </ul>	No
22.	State	State as part of Individual's Address         Please Note:         Portal:         Indian Addresses: The State will be validated against metadata maintained	No



by FIU and will be available as dropdown. Non-Indian Addresses: The State will be a free text field and mandatory field will become non-mandatory.	
a free text field and mandatory field will	
Second non-mandatory.	
Bulk files:	
Separate fields are provisioned for Indian and Non-Indian addresses.	
District as part of Individual's Address	
Please Note:	
Portal:	
Indian Addresses: The district will be validated against metadata maintained by FIU and will be available as23.Districtdropdown.No	No
Non-Indian Addresses: The district will be a free text field and mandatory field will become non-mandatory.	
Bulk files:	
Separate fields are provisioned for Indian and Non-Indian addresses.	
City / Village / Town as part of Individual's Address	
Please Note:	
Portal:	
24.City / Village / TownIndian Addresses: The City / Village / Town will be validated against metadata maintained by FIU and will be available as dropdown.No	
Non-Indian Addresses: The City / Village / Town will be a free text field and mandatory field will become non- mandatory.	
Bulk files:	



#	Column Name	Description	Mandatory
		Separate fields are provisioned for Indian and Non-Indian addresses.	
25.	Secondary Address Line1	Address Line1 as part of Secondary Address of Entity	No
26.	Locality	Locality as part of Secondary Address of Entity	No
27.	Country	Country as part of Secondary Address of Entity	No
		Pin Code as part of Secondary Address of Entity	
		Please Note:	
		Portal:	
28.	Pin Code	Indian Addresses: The Pin-code will be validated against metadata maintained by FIU and will be available as dropdown.	No
		Non-Indian Addresses: The Pin-code will be a free text field.	
		Bulk files:	
		Separate fields are provisioned for Indian and Non-Indian addresses.	
		State as part of Secondary Address of Entity	
		Please Note:	
		Portal:	
29.	State	Indian Addresses: The State will be validated against metadata maintained by FIU and will be available as dropdown.	No
		<b>Non-Indian Addresses:</b> The State will be a free text field.	
		Bulk files:	
		Separate fields are provisioned for Indian and Non-Indian addresses.	



#	Column Name	Description	Mandatory
		District as part of Secondary Address of Entity	
		Please Note:	
		Portal:	
30.	District	Indian Addresses: The district will be validated against metadata maintained by FIU and will be available as dropdown.	No
		Non-Indian Addresses: The district will be a free text field.	
		Bulk files:	No
		Separate fields are provisioned for Indian and Non-Indian addresses.	
		City / Village / Town as part of Individual's Address	
		Please Note:	
		Portal:	
31.	City / Village / Town	Indian Addresses: The City / Village / Town will be validated against metadata maintained by FIU and will be available as dropdown.	No
		<b>Non-Indian Addresses:</b> The City / Village / Town will be a free text field	
		Bulk files:	
		Separate fields are provisioned for Indian and Non-Indian addresses.	
32.	Mobile Number	Mobile number of the individual	No

# 2.6.1.4 KYC Profile – Non-Individual Non-Customers (KCS2)

This table provides the format for reporting the KYC profile of non-individuals who are not the customers of the RE.

Table 67: KYC profile - Non-individual I	Non-customers
--	---------------

#	Column Name	Description	Mandatory
1.	Full Name	Full legal name of the Entity	Yes
2.	Company ID Type	Dropdown of Company ID Type (CIN/ FCRN/ LLPIN/ FLLPIN)	Yes, If Company ID Number is entered
3.	Company ID Number	Unique Company Identification number of the entity	No
4.	GSTIN	GSTIN of the entity	No
5.	PAN	PAN of the account holder	No
6.	Declaration (If PAN is not available)	Declaration to be provided by RE if PAN of the Entity is not available	Yes, If PAN is not available
7.	PEKRN	PAN Exempt Investor Category Number of the Entity	No
8.	Registered Address Line1	Address Line1 as part of Registered Address of Entity	No
9.	Locality	Locality as part of Registered Address of Entity	No
10.	Country	Country as part of Registered Address of Entity	No
		Pin Code as part of Registered Address of Entity <b>Please Note:</b>	
		Portal:	
11.	Pin Code	Indian Addresses: The Pin-code will be validated against metadata maintained by FIU and will be available as dropdown.	No
		Non-Indian Addresses: The Pin-code will be a free text field.	
		Bulk files:	
		Separate fields are provisioned for Indian and Non-Indian addresses.	
12.	State	State as part of Registered Address of Entity	No



#	Column Name	Description	Mandatory
		Please Note:	
		Portal:	
		Indian Addresses: The State will be validated against metadata maintained by FIU and will be available as dropdown.	
		Non-Indian Addresses: The State will be a free text field.	
		Bulk files:	
		Separate fields are provisioned for Indian and Non-Indian addresses.	
		District as part of Registered Address of Entity	
		Please Note:	
		Portal:	
13.	District	Indian Addresses: The district will be validated against metadata maintained by FIU and will be available as dropdown.	No
		Non-Indian Addresses: The district will be a free text field.	
		Bulk files:	
		Separate fields are provisioned for Indian and Non-Indian addresses.	
		City / Village / Town as part of Registered Address of Entity	
		Please Note:	
14.		Portal:	
	City / Village / Town	Indian Addresses: The City / Village / Town will be validated against metadata maintained by FIU and will be available as dropdown.	No
		Non-Indian Addresses: The City / Village / Town will be a free text field	



#	Column Name	Description	Mandatory
		Bulk files:	
		Separate fields are provisioned for Indian and Non-Indian addresses.	
15.	Secondary Address Line1	Address Line1 as part of Secondary Address of Entity	No
16.	Locality	Locality as part of Secondary Address of Entity	No
17.	Country	Country as part of Secondary Address of Entity	No
		Pin Code as part of Secondary Address of Entity	
		Please Note:	
		Portal:	
18.	Pin Code	Indian Addresses: The Pin-code will be validated against metadata maintained by FIU and will be available as dropdown.	No
		Non-Indian Addresses: The Pin-code will be a free text field.	
		Bulk files:	
		Separate fields are provisioned for Indian and Non-Indian addresses.	No
		State as part of Secondary Address of Entity	
		Please Note:	
		Portal:	
19.	State	Indian Addresses: The State will be validated against metadata maintained by FIU and will be available as dropdown.	No
		Non-Indian Addresses: The State will be a free text field.	
		Bulk files:	
		Bulk files:	



#	Column Name	Description	Mandatory
		Separate fields are provisioned for Indian and Non-Indian addresses.	
		District as part of Secondary Address of Entity	
		Please Note:	
		Portal:	
20.	District	Indian Addresses: The district will be validated against metadata maintained by FIU and will be available as dropdown.	No
		Non-Indian Addresses: The district will be a free text field.	
		Bulk files:	
		Separate fields are provisioned for Indian and Non-Indian addresses.	
		City / Village / Town as part of Entity Address	
		Please Note:	
		Portal:	
21.	City / Village / Town	Indian Addresses: The City / Village / Town will be validated against metadata maintained by FIU and will be available as dropdown.	No
		Non-Indian Addresses: The City / Village / Town will be a free text field	
		Bulk files:	
		Separate fields are provisioned for Indian and Non-Indian addresses.	
22.	Mobile Number	Mobile number of the account holder (Option available to add multiple values)	No

### 2.6.2 Transaction Format (TS8)

This format is to be used by Exchange houses to report suspicious transactions.

#

1.

2.

3.

4.

5.

Column Name	Description	Mandatory
Trade Date	Date of the transaction	Yes
Trade Time	Time of the transaction	No
Transaction ID	Unique Transaction ID	Yes
DP ID (Buyer)	Unique ID of the Depository participant	No
Client ID/UCIC (Buyer)	Unique Customer Identification Code	No
Related Bank Account Number (Buyer)	Account Number connected to the DP ID	No
Related Bank IFSC		NL -

### Table 68: Transaction formats - exchange houses (TS8)

6.	Related Bank Account Number (Buyer)	Account Number connected to the DP ID	No
7.	Related Bank IFSC (Buyer)	Account IFSC connected to the DP ID	
8.	DP ID (Seller)	Unique ID of the Depository participant	No
9.	Client ID/ UCIC (Seller)	Unique Customer Identification Code	No
10.	Related Bank Account Number (Seller)	Account Number connected to the DP ID	No
11.	Related Bank IFSC (Seller)	Account IFSC connected to the DP ID	No
12.	Trade Type	Whether the traded products were Equity, Futures or Options	Yes
13.	13. ISIN / Product Code International /Unique ID code		No
14.	Security Code	Securities Identification Number of the product	No
15.	Commodity exchange code	Commodity exchange code of the product	No
16.	Number of Units	Number or Units/Lots which were sold/purchased	Yes
17.	17.Rate per UnitRate at which the above-mentioned units were sold/purchased		Yes
18.	Call/Put	What type of transaction was reported in case Trade Type is Futures or Options	Yes, in case Trade Type is Futures or Options



#	Column Name	Description	Mandatory
19.	Strike Price	Strike price of Futures or Options traded	Yes, in case Trade Type is Futures or Options
20.	Expiry Date	Expiry date of Futures or options traded	Yes, in case Trade Type is Futures or Options
21.	21. Transaction Amount Amount of the transaction		Yes

## 2.6.3 Grounds of Suspicion (GS1)

Initial Display will show the KYC Profile. All but the last field will be Auto Populated by the system and will be non-editable in the GoS format.

#	Column Name	Description	Mandatory
1.	Name	Name of the entity to be reported	
2.	Address		Auto Populated
3.	PAN (mandatory) PAN to be provided or bank to attest 'not available'	PAN of the entity to be reported.	Auto Populated
4.	Unique ID (CKYC/GSTN/CIN)		Auto Populated
5.	Risk		Auto Populated
6.	Profession/LOB		Auto Populated
7.	Income (per year)		Auto Populated
8.	Role (Main / associate)	If there are multiple entities mentioned in the STR the PO would identify the main person and the associated persons	To be filled by PO



The second part will display the transactions which were reported. These transactions will be Auto Populated by the system and will be non-editable in the GoS format.

Table 70: Grounds	of Suspicion -	Transactions	(GS1)
-------------------	----------------	--------------	-------

Type of Transaction	Debit	Credit	Total Transaction Count	Amount (in INR)
Cash				
Card				
IMPS				
UPI				
NEFT/RTGS				
CBWT				
General Transaction				

The third part will display the Account Details of all reported accounts in the following format. These fields will be Auto Populated by the system and will be non-editable in the GoS format.

Tahle 71	· Grounds	of Suspicion	- Account	Details	(GS1)
TUDIC / I	. Orounus	oj suspicion	ALLUUIII	Detuns	(051)

Field		Description	Mandatory
Account num	ber	Reported account Number	Auto Populated
Total debit in last 12	Number of transactions	Number of Debit transactions in the 12 months preceding the first reported transaction	Auto Populated
months	Amount (in INR)	Total amount of debit transactions in the 12 months preceding the first reported transaction	Auto Populated
Total credit in last 12	Number of transactions	Number of credit transactions in the 12 months preceding the first reported transaction	Auto Populated
months	Amount (in INR)	Total amount of credit transactions in the 12 months preceding the first reported transaction	Auto Populated



Field		Description	Mandatory
Tatal cash	Number of transactions	Number of cash transactions in the 12 months preceding the first reported transaction	Auto Populated
Total cash transactions in last 12 months	Deposit Amount (in INR)	Total credit amount in the 12 months preceding the first reported transaction	Auto Populated
	Withdrawal Amount (in INR)	Total debit amount in cash in the 12 months preceding the first reported transaction	Auto Populated

RE will be required to mention the below details of the fund flow on the reported transactions

### Table 72: Grounds of Suspicion - Fund Flow (GS1)

Field	Description	Mandatory
Source of Funds	From whom did the concerned entity receive the funds which were reported	Yes
Destination of funds	To whom did the concerned entity send the funds which were reported	Yes

### RE will then be required to add tags to the report depending on suspicions

#### Table 73: Grounds of Suspicion - Tagging (GS1)

Field	Description	Mandatory
Suspicion due to	<ul> <li>A choice will need to be made from the 4 main sources of suspicion <ul> <li>Proceeds of crime</li> <li>Unusual or complex transactions</li> <li>No economic rationale or bonafide purposes</li> <li>(Suspicion of) financing of terrorism</li> </ul> </li> </ul>	Yes
Source of alert	A choice will need to be made from the 10 main sources of STR trigger	Yes
Red Flag Indicator	A choice will need to be made from a list which will be available as a drop down based on source selected above, as per applicable RE category	Yes

Field	Description	Mandatory
Type of Suspicion	A choice will need to be made from a high-level dictionary which will be provided, with an option to add a new tag with approval of FIU	Yes

RE will then respond to queries that would be system generated based on the alerts selected above. RE will also add the detailed narration and if available, attachments.

Field	Description	Mandatory
Queries (One or more)	Based on the tags submitted under "Type of suspicion" by the RE, the system would prompt a set of relevant queries for the RE to answer. These queries would help the FIU understand the case better and support the respective LEA.	No
Narration	RE will be required to enter a narration, explaining the RE's point of view, explaining the reasons leading to the suspicion on the entity. This free text will be limited to 20,000 characters and will be expected to have the details of the entity, his suspicious activities and any information which might be relevant to the report	Yes
Attachments	RE will have an option to attach any documents to the report which may help the FIU or the relevant LEA in processing the report. Up to 5 attachments will be allowed to be attached, size of each not exceeding 5MB	Yes

Table 74: Grounds of Suspicion: Queries	, Attachment and Narration (GS1)
---	----------------------------------

## 2.7 Reporting Formats for Depositories

### 2.7.1 KYC formats

This section covers the KYC formats, for both customers and non-customers, to be reported by Depositories.

### 2.7.1.1 KYC Profile – Individuals (KC1)

This table provides the format for reporting the KYC profile of individual customers.



Table 75: KYC profile - individuals (KC1)

#	Column Name	Description	Mandatory		
	Individual Details				
1.	First name	First name of the account holder	Yes		
2.	Middle name	Middle name of the account holder	No		
3.	Last name	Last name of the account holder	No, with declaration stating Last name does not exist		
4.	Declaration (If Last name is not available)	Declaration to be provided by RE if Last Name of the account Holder is not available	Yes, if Last name is not available		
5.	Gender	Gender of the account holder	Yes		
6.	Nationality	Nationality of the account holder	Yes		
7.	Name of Father	Account Holder's Father's Name	No		
8.	Name of Mother	Account Holder's Mother's Name	No		
9.	Spouse/Partner Name	Account Holder's Spouse's/Partner's Name	No		
10.	Mobile Number	Mobile number of the account holder	Yes (Threshold)		
11.	Alternate Mobile Number	Mobile number of the account holder	No		
12.	Telephone Number	Landline Phone Number of the account holder	No		
13.	Email ID	E-Mail ID of the account holder	No		
14.	Date of Birth	Date of Birth of the account holder	Yes		
15.	Primary Address 1	Primary Address 1 as part of primary address.	Yes		
16.	Primary Address Locality	Primary Address Locality as part of primary address	Yes		
17.	Primary Address Country	Primary Address Country as part of primary address	Yes		
18.	Primary Address Pin Code	Primary Address Pin Code as part of primary address. Please Note:	Yes		




#	Column Name	Description	Mandatory
		<ul> <li>Portal:</li> <li>Indian Addresses: The Pin-code will be validated against metadata maintained by FIU and will be available as dropdown.</li> <li>Non-Indian Addresses: The Pin-code will be a free text field and mandatory field will become non-mandatory.</li> <li>Bulk files:</li> <li>Separate fields are provisioned for Indian and Non-Indian addresses.</li> </ul>	
19.	Primary Address State	Primary Address State as part of primary address.Please Note:Portal:Indian Addresses: The State will be validated against metadata maintained by FIU and will be available as dropdown.Non-Indian Addresses: The State will be a free text field and mandatory field will become non-mandatory.Bulk files:Separate fields are provisioned for Indian and Non-Indian addresses.	Yes
20.	Primary Address District	Primary Address District as part of primary address.Please Note:Portal:Indian Addresses: The district will be validated against metadata maintained by FIU and will be available as dropdown.Non-Indian Addresses: The district will be a free text field and mandatory field will become non-mandatory.Bulk files:	Yes



#	Column Name	Description	Mandatory
		Separate fields are provisioned for Indian and Non-Indian addresses.	
		Primary Address City / Village / Town as part of primary address.	
		Please Note:	
		Portal:	
21.	Primary Address City / Village / Town	Indian Addresses: The City / Village / Town will be validated against metadata maintained by FIU and will be available as dropdown.	Yes
	Village / TOWIT	Non-Indian Addresses: The City / Village / Town will be a free text field and mandatory field will become non- mandatory.	
		Bulk files:	
		Separate fields are provisioned for Indian and Non-Indian addresses.	
22.	Secondary Address 1	Secondary Address 1 as part of Secondary address	No
23.	Secondary Address Locality	Secondary Address Locality as part of Secondary address	No
24.	Secondary Address Country	Secondary Address Country as part of Secondary address	No
		Secondary Address Pin Code as part of Secondary address.	
		Please Note:	
		Portal:	
25.	Secondary Address Pin Code	Indian Addresses: The Pin-code will be validated against metadata maintained by FIU and will be available as dropdown.	No
		Non-Indian Addresses: The Pin-code will be a free text field and mandatory field will become non-mandatory.	
		Bulk files:	



#	Column Name	Description	Mandatory
		Separate fields are provisioned for Indian and Non-Indian addresses.	
		Secondary Address State as part of Secondary address. <u>Please Note:</u>	
26.	Secondary Address State	Portal: Indian Addresses: The Pin-code will be validated against metadata maintained by FIU and will be available as dropdown.	No
		Non-Indian Addresses: The Pin-code will be a free text field and mandatory field will become non-mandatory.	
		Bulk files:	
		Separate fields are provisioned for Indian and Non-Indian addresses.	
	Secondary Address District	Secondary Address District as part of Secondary address.	
		Please Note:	
		Portal:	
27.		Indian Addresses: The Pin-code will be validated against metadata maintained by FIU and will be available as dropdown.	No
		Non-Indian Addresses: The Pin-code will be a free text field and mandatory field will become non-mandatory.	
		Bulk files:	
		Separate fields are provisioned for Indian and Non-Indian addresses.	
	Secondary Address City /	Secondary Address City / Village / Town as part of Secondary address.	N -
28.	Village / Town	Please Note:	No
		Portal:	



#	Column Name	Description	Mandatory
		Indian Addresses: The Pin-code will be validated against metadata maintained by	
		FIU and will be available as dropdown. Non-Indian Addresses: The Pin-code will be a free text field and mandatory field	
		will become non-mandatory. Bulk files: Separate fields are provisioned for Indian and Non-Indian addresses.	

# Individual Identifiers

29.	UCIC	Unique Customer Identification Code	Yes
30.	PAN	PAN of the account holder	Yes (Threshold)
31.	Declaration (If PAN is not available)	Declaration to be provided by RE if PAN of the account Holder is not available	Yes, If PAN is not available
32.	PEKRN	PAN Exempt Investor Category Number of the account holder	No
33.	CKYC number	CKYC Number of the account holder	Yes (Threshold) in case PAN doesn't exist for the customer. No, in case of legacy customers
34.	Declaration (If CKYC is not available)	Declaration to be provided by RE if CKYC Number of the account Holder is not available	Yes, If CKYC is not available
35.	Passport Number	Passport Number of the account holder	Mandatory if the customer is NRE/NRO One out of the 6 (Passport/ NREGA card/ Voter ID/ Driver's License/ NPR/ Identity verified using Aadhaar ID) is mandatory in case both PAN and CKYC are not available.



#	Column Name	Description	Mandatory
			OVD list is subject to the regulatory body of the concerned RE
36.	NREGA Card	NREGA Card number of the account holder	One out of the 6 (Passport/ NREGA card/ Voter ID/ Driver's License/ NPR/ Identity verified using Aadhaar ID) is mandatory in case both PAN and CKYC are not available.
			OVD list is subject to the regulatory body of the concerned RE
37.	Voter ID	Voter ID number of the account holder	One out of the 6 (Passport/ NREGA card/ Voter ID/ Driver's License/ NPR/ Identity verified using Aadhaar ID) is mandatory in case both PAN and CKYC are not available. OVD list is subject to the regulatory body of
38.	Drivers License Number	Driver's License ID of the account holder	the concerned RE One out of the 6 (Passport/ NREGA card/ Voter ID/ Driver's License/ NPR/ Identity verified using Aadhaar ID) is mandatory in case both PAN and CKYC are not available.
			OVD list is subject to the regulatory body of the concerned RE
39.	NPR	National Population Registry of the account holder	One out of the 6 (Passport/ NREGA card/ Voter ID/ Driver's License/ NPR/ Identity



#	Column Name	Description	Mandatory
			verified using Aadhaar ID) is mandatory in case both PAN and CKYC are not available.
			OVD list is subject to the regulatory body of the concerned RE
40.	Identity verified using Aadhaar ID	Identity verified using Aadhaar ID Flag	One out of the 6 (Passport/ NREGA card/ Voter ID/ Driver's License/ NPR/ Identity verified using Aadhaar ID) is mandatory in case both PAN and CKYC are not available.
			OVD list is subject to the regulatory body of the concerned RE
41.	Other Identifier Name	If identifier other than PAN / CKYC / Passport/ NREGA card/ Voter ID/ Driver's License/ NPR/ Identity verified using Aadhaar ID is used for KYC, specify the name of the identifier.	If identifier other than PAN / CKYC / Passport/ NREGA card/ Voter ID/ Driver's License/ NPR/ Identity verified using Aadhaar ID is used for KYC.
42.	Other Identifier Number	If identifier other than PAN / CKYC / Passport/ NREGA card/ Voter ID/ Driver's License/ NPR/ Identity verified using Aadhaar ID is used for KYC, specify the number of the identifier.	If identifier other than PAN / CKYC / Passport/ NREGA card/ Voter ID/ Driver's License/ NPR/ Identity verified using Aadhaar ID is used for KYC.
43.	DIN/DPIN	Director ID number in case the individual is a director	No
LI	Individual Profile	1	

44.	Customer Type	Type of individual is the customer. If the customer type is selected as 'Other', RE should provide the other customer type	Yes
-----	---------------	--	-----



#	Column Name	Description	Mandatory
45.	Other Customer Type	If the customer type is selected as 'Other', then RE needs to enter in this field.	Yes, If the customer type is selected as 'Other'
46.	Customer ID	Customer ID assigned to customer	Yes
47.	Employer Name	Name of the individual's employer	No
48.	Employer Address 1	Employer Address 1 as part of Address of the employer of the individual	No
49.	Employer Address Locality	Employer Address Locality as part of Address of the employer of the individual	No
50.	Employer Address Country	Employer Address Country as part of Address of the employer of the individual	No
		Employer Address Pin Code as part of Address of the employer of the individual.	
		Please Note:	
		Portal:	
51.	Employer Address Pin Code	Indian Addresses: The Pin-code will be validated against metadata maintained by FIU and will be available as dropdown.	No
		Non-Indian Addresses: The Pin-code will be a free text field.	
		Bulk files:	
		Separate fields are provisioned for Indian and Non-Indian addresses.	
		Employer Address State as part of Address of the employer of the individual.	
		Please Note:	
		Portal:	
52.	Employer Address State	Indian Addresses: The State will be validated against metadata maintained by FIU and will be available as dropdown.	No
		Non-Indian Addresses: The State will be a free text field.	
		Bulk files:	



Column Name	Description	Mandatory
	Separate fields are provisioned for Indian and Non-Indian addresses.	
	Employer Address District as part of Address of the employer of the individual.	
	Please Note:	
	Portal:	
Employer Address District	Indian Addresses: The district will be validated against metadata maintained by FIU and will be available as dropdown.	No
	Non-Indian Addresses: The district will be a free text field.	
	Bulk files:	
	Separate fields are provisioned for Indian and Non-Indian addresses.	
	Employer Address City / Village / Town.	
	Please Note:	
	Portal:	
Employer Address City / Village / Town	Indian Addresses: The City / Village / Town will be validated against metadata maintained by FIU and will be available as dropdown.	No
	Non-Indian Addresses: The Pin-code will be a free text field.	
	Bulk files:	
	Separate fields are provisioned for Indian and Non-Indian addresses.	
	Type of Business/Occupation	
Occupation	Individual's business/Occupation (Private Sector, Self Employed, Government sector - Public, Government Sector - Central, Government sector - State Professional, Retired, Housewife, Student, Others (Along with a free text field).	No
	Employer Address District Employer Address City / Village / Town	Image: constraint of the sector of the sec



#	Column Name	Description	Mandatory
56.	Other Occupation	If Type of Business/Occupation is selected as 'Others', then RE needs to enter in this field.	Yes, If Occupation is selected as 'Others'
57.	Date of Customer On- boarding	Date on which the customer first opened an account with the RE	Yes
58.	Annual Income (INR)	Customer's annual income	No
59.	Customer Risk Level	Risk level assigned to the customer as per last risk assessment (Low/ Medium/ High)	Yes
60.	Date of last KYC / re-KYC	Most recent date on which the KYC of the customer was conducted	Yes
	Account Details	To be filled for every account held by the reported customer within the RE	
61.	Account Type	The type of the account needs to be selected	Yes
62.	Account Number	Account numbers of the account held by the customer.	Yes
63.	Account Status	Status of the account (Active/ Dormant/ Closed/Inactive/Blocked/Frozen)	Yes
64.	Reason for Account Freeze	Specify the reason of Account Freeze	Yes, if Account Status=Frozen
65.	Date of Account Opening	Date of the opening of the account	Yes
66.	Date of Account Closing	Date of closing of the account	Yes, In case of Closed accounts
67.	Branch Code of Account	ID of the branch on which the account was opened	Yes
68.	No Of Debits (In last 12 months)	Number of Debit transactions in the 12 months preceding the first reported transaction	Yes
69.	Total Debit Amount (In last 12 months)	Total amount of debit transactions in the 12 months preceding the first reported transaction	Yes
70.	No Of Credits (In last 12 months)	Number of credit transactions in the 12 months preceding the first reported transaction	Yes



#	Column Name	Description	Mandatory
71.	Total Credit Amount (In last 12 months)	Total amount of credit transactions in the 12 months preceding the first reported transaction	Yes
72.	No Of Cash Transaction (In last 12 months)	Number of cash transactions in the 12 months preceding the first reported transaction	Yes
73.	Total Cash Deposit (In last 12 months)	Total credit amount in the 12 months preceding the first reported transaction	Yes
74.	Total Cash Withdrawal (In last 12 months)	Total debit amount in cash in the 12 months preceding the first reported transaction	Yes

# Account Person Relation

The customers and non-customers should be linked to the account

75.	Account Number	Will be dropdown of the already entered Account Number in the Account Details	Yes
76.	Relationship Type	How the customer / non-customer is related to the mentioned account number (Primary Account Holder, Secondary Account Holder, Authorised Signatory, Beneficiary, Nominee, Guarantor)	Yes
77.	Individual / Non-Individual	Specify if the KYC of the linked person is individual or non-individual	Yes
78.	Unique Reference Number	Specify the UCIC of the KYC of the linked person	Yes, if the linked person is a customer
79.	Name of non-customer	Specify the name of the non-customer, the details need to be provided as simplified KYC	Yes, if the linked person is a non-customer

## 2.7.1.2 KYC Profile – Non-Individual (KC2)

This table provides the format for reporting the KYC profile of Non-Individual customers.



Table 76: KYC Profile - Non-Individual (KC2)

#	Column Name	Description	Mandatory
	Entity profile		
1.	UCIC	Unique customer ID number	Yes
2.	Entity Name	Name of the Entity	Yes
3.	Mobile Number	Mobile number of the account holder	Yes (Threshold)
4.	Telephone Number	Landline phone number of the entity	No
5.	Email ID	Email ID of the customer	No
6.	Company website	Link to the official company website	No
7.	Address Line1	Address Line1 as part of Trading address of the entity.	Yes
8.	Locality	Locality as part of Trading address of the entity.	Yes
9.	Country	Country as part of Trading address of the entity.	Yes
10.	Pin Code	<ul> <li>Pin Code as part of Trading address of the entity.</li> <li><u>Please Note:</u></li> <li>Portal:</li> <li>Indian Addresses: The Pin-code will be validated against metadata maintained by FIU and will be available as dropdown.</li> <li>Non-Indian Addresses: The Pin-code will be a free text field.</li> <li>Bulk files:</li> <li>Separate fields are provisioned for Indian and Non-Indian addresses.</li> </ul>	Yes
11.	State	State as part of Trading address of the entity. <u>Please Note:</u> Portal:	Yes



#	Column Name	Description	Mandatory
		Indian Addresses: The State will be validated against metadata maintained by FIU and will be available as dropdown.	
		Non-Indian Addresses: The State will be a free text field and mandatory field will become non-mandatory.	
		Bulk files:	
		Separate fields are provisioned for Indian and Non-Indian addresses.	
		District as part of Trading address of the entity.	
		Please Note:	
	District	Portal:	
12.		Indian Addresses: The district will be validated against metadata maintained by FIU and will be available as dropdown.	Yes
		Non-Indian Addresses: The district will be a free text field and mandatory field will become non-mandatory.	
		Bulk files:	
		Separate fields are provisioned for Indian and Non-Indian addresses.	
		City / Village / Town as part of Trading address of the entity.	
		Please Note:	
	City / Village / Town	Portal:	
13.		Indian Addresses: The City / Village / Town will be validated against metadata maintained by FIU and will be available as dropdown.	Yes
		Non-Indian Addresses: The City / Village / Town will be a free text field and	



#	Column Name	Description	Mandatory
		mandatory field will become non- mandatory.	
		Bulk files:	
		Separate fields are provisioned for Indian and Non-Indian addresses.	
14.	Customer Type	What type of entity is the customer (LLC/ Pvt. Limited/ HUF/ Partnership/Etc.) If the customer type is selected as 'Other', RE should provide the other customer type	Yes
15.	Other Customer Type	If the customer type is selected as 'Other', RE should provide the other customer type	Yes, If the customer type is selected as 'Other'
16.	Customer Risk Level	Risk level assigned to the customer as per most recent risk assessment (Low/ Medium/ High)	Yes
17.	On-boarding Date	Date of the onboarding of the account holder	Yes
18.	Last KYC Date	Date of the most recent KYC assessment of the customer	Yes
19.	Date of Incorporation	Date of incorporation of the customer	No
20.	Registered Address Line1	Address Line1 as part of Registered Address of Entity	Yes (Threshold)
21.	Registered Locality	Locality as part of Registered Address of Entity	Yes (Threshold)
22.	Registered Country	Country as part of Registered Address of Entity	Yes (Threshold)
23.	Registered Pin Code	Pin Code as part of Registered Address of Entity <u>Please Note:</u> Portal:	Yes (Threshold)



#	Column Name	Description	Mandatory
		Indian Addresses: The Pin-code will be validated against metadata maintained by FIU and will be available as dropdown.	
		Non-Indian Addresses: The Pin-code will be a free text field.	
		Bulk files:	
		Separate fields are provisioned for Indian and Non-Indian addresses.	
		State as part of Registered Address of Entity	
		Please Note:	
		Portal:	
24.	Registered State	Indian Addresses: The State will be validated against metadata maintained by FIU and will be available as dropdown.	Yes (Threshold)
		Non-Indian Addresses: The State will be a free text field.	
		Bulk files:	
		Separate fields are provisioned for Indian and Non-Indian addresses.	
25.		District as part of Registered Address of Entity	
		Please Note:	
		Portal:	
	Registered District	Indian Addresses: The district will be validated against metadata maintained by FIU and will be available as dropdown.	Yes (Threshold)
		Non-Indian Addresses: The district will be a free text field.	
		Bulk files:	



#	Column Name	Description	Mandatory
		Separate fields are provisioned for Indian and Non-Indian addresses.	
		City / Village / Town as part of Registered Address of Entity	
		Please Note:	
		Portal:	
26.	Registered City / Village / Town	Indian Addresses: The City / Village / Town will be validated against metadata maintained by FIU and will be available as dropdown.	Yes (Threshold)
		Non-Indian Addresses: The City / Village / Town will be a free text field	
		Bulk files:	
		Separate fields are provisioned for Indian and Non-Indian addresses.	
27.	FCRA Status	Whether the account held is registered with FCRA (Yes/ No/ Not Available)	Yes
28.	FCRA Registration Number	FCRA Registration number of the account	Yes, if FCRA status is 'Yes'
29.	FCRA Registration State	State of FCRA registration of the account	Yes, if FCRA status is 'Yes'
30.	Lines of Business	Customer's line of Business	Yes (Threshold)
31.	Declaration (If UBO is not available)	If UBO is available, KYC details should be provided and linked to the Account with Relationship Type as 'UBO' in Account Person Relation or Policy Person Relation	Yes (Threshold), when applicable
		If the UBO (Ultimate Beneficiary owners) is not available, a declaration must be provided.	
	Entity Identifiers	1	1

22		Dropdown of the Company ID Type (CIN	Yes, If Company ID
32.	Company ID Type	/ FCRN / LLPIN / FLLPIN / SEBI ID)	Number is entered



#	Column Name	Description	Mandatory
33.	Company ID Number	Unique ID Number assigned to the customer (CIN / FCRN / LLPIN / FLLPIN / SEBI ID)	One out of the 5 identifiers (Unique Identification number, GSTIN, PAN, TAN, No identifier available) is mandatory
34.	GSTIN	GST ID number of the entity	One out of the 5 identifiers (Unique Identification number, GSTIN, PAN, TAN, No identifier available) is mandatory
35.	PAN	PAN of the entity	One out of the 5 identifiers (Unique Identification number, GSTIN, PAN, TAN, No identifier available) is mandatory Declaration stating PAN
			does not exist
36.	Declaration (If PAN is not available)	Declaration to be provided by RE if PAN of the entity is not available	Yes, If PAN is not available
37.	PEKRN	PEKRN of the entity	No
38.	TAN	TAN of the entity	One out of the 5 identifiers (Unique Identification number, GSTIN, PAN, TAN, No identifier available) is mandatory
39.	No identifier available	No identifier available Flag to be checked if No identifier is available for the Entity	One out of the 5 identifiers (Unique Identification number, GSTIN, PAN, TAN, No identifier available) is mandatory Threshold Based mandatory



#	Column Name	Description	Mandatory
40.	Other Identifier Name	If identifier other than Unique Identification number, GSTIN, PAN, TAN is used for KYC, specify the name of the identifier.	If identifier other than Unique Identification number, GSTIN, PAN, TAN is used for KYC.
41.	Other Identifier Number	If identifier other than Unique Identification number, GSTIN, PAN, TAN is used for KYC, specify the number of the identifier.	If identifier other than Unique Identification number, GSTIN, PAN, TAN is used for KYC.
42.	IEC	Import export code of the account holder If IEC is not available, declaration should be provided that it is not available.	No
43.	Declaration (If IEC is not available)	Declaration to be provided by RE if IEC of the entity is not available	Yes, If IEC is not available
	Account Details	To be filled for every account held by the reported customer within the RE	
44.	Account Type	The type of the account needs to be selected	Yes
45.	Account Number	Account numbers of the account held by the customer.	Yes

45.	Account Number	by the customer.	Yes
46.	Account Status	Status of the account (Active/ Dormant/ Closed/Inactive/Blocked/Frozen)	Yes
47.	Reason for Account Freeze	Specify the reason of Account Freeze	Yes, if Account Status=Frozen
48.	Date of Account Opening	Date of the opening of the account	Yes
49.	Date of Account Closing	Date of closing of the account	Yes, In case of Closed accounts
50.	Branch Code of Account	ID of the branch on which the account was opened	Yes
51.	No Of Debits (In last 12 months)	Number of Debit transactions in the 12 months preceding the first reported transaction	Yes



#	Column Name	Description	Mandatory
52.	Total Debit Amount (In last 12 months)	Total amount of debit transactions in the 12 months preceding the first reported transaction	Yes
53.	No Of Credits (In last 12 months)	Number of credit transactions in the 12 months preceding the first reported transaction	Yes
54.	Total Credit Amount (In last 12 months)	Total amount of credit transactions in the 12 months preceding the first reported transaction	Yes
55.	No Of Cash Transaction (In last 12 months)	Number of cash transactions in the 12 months preceding the first reported transaction	Yes
56.	Total Cash Deposit (In last 12 months)	Total credit amount in the 12 months preceding the first reported transaction	Yes
57.	Total Cash Withdrawal (In last 12 months)	Total debit amount in cash in the 12 months preceding the first reported transaction	Yes
	Account Person Relationship	The customers and non-customers should be linked to the account	
58.	Account Number	Will be dropdown of the already entered Account Number in the Account Details	Yes
59.	Relationship Type	How the customer / non-customer is related to the mentioned account number (Primary Account Holder, Secondary Account Holder, Authorised Signatory, Beneficiary, Nominee, Guarantor)	Yes
60.	Individual / Non- Individual	Specify if the KYC of the linked person is individual or non-individual	Yes
61.	Unique Reference Number	Specify the UCIC of the KYC of the linked person	Yes, if the linked person is a customer
62.	Name of non- customer	Specify the name of the non-customer, the details need to be provided as simplified KYC	Yes, if the linked person is a non-customer



## 2.7.1.3 KYC Profile – Individual Non-Customers (KCS1)

This table provides the format for reporting the KYC profile of individuals who are not the customers of the RE.

#	Column Name	Description	Mandatory
1.	First Name	First name of the individual	Yes
2.	Middle Name	Middle name of the individual	No
3.	Last Name	Last name of the individual	No
4.	Declaration (If Last name is not available)	Declaration to be provided by RE if Last Name of the individual is not available	Yes, if Last name is not available
5.	Date of Birth	Date of Birth of the individual	No
6.	PAN	PAN of the account	No
7.	Declaration (If PAN is not available)	Declaration to be provided by RE if PAN of the individual is not available	Yes, If PAN is not available
8.	PEKRN	PAN Exempt Investor Category Number of the individual	No
9.	CKYC Number	CKYC Number of the Individual	No Declaration stating CKYC Number does not exist
10.	Declaration (If CKYC is not available)	Declaration to be provided by RE if CKYC Number of the individual is not available	Yes, If CKYC is not available
11.	Passport Number	Passport Number of the individual	No
12.	NREGA Card	NREGA Card number of the individual	No
13.	Voter ID	Voter ID number of the individual	No
14.	Drivers License Number	Driver's License ID of the individual	No
15.	NPR	National Population Registry of the individual	No
16.	Identity verified using Aadhaar ID	Identity verified using Aadhaar ID Flag	No

#### Table 77: KYC profile - Individual Non-customers



#	Column Name	Description	Mandatory
17.	DIN / DPIN	Director ID number in case the individual is a director	No
18.	Address Line1	Address Line1 as part of Individual's Address	No
19.	Locality	Locality as part of Individual's Address	No
20.	Country	Country as part of Individual's Address	No
21.	Pin Code	<ul> <li>Pin Code as part of Individual's Address</li> <li><u>Please Note:</u></li> <li>Portal:</li> <li>Indian Addresses: The Pin-code will be validated against metadata maintained by FIU and will be available as dropdown.</li> <li>Non-Indian Addresses: The Pin-code will be a free text field.</li> <li>Bulk files:</li> <li>Separate fields are provisioned for</li> </ul>	No
22.	State	Indian and Non-Indian addresses. State as part of Individual's Address Please Note: Portal: Indian Addresses: The State will be validated against metadata maintained by FIU and will be available as dropdown. Non-Indian Addresses: The State will be a free text field and mandatory field will become non-mandatory. Bulk files: Separate fields are provisioned for Indian and Non-Indian addresses.	No
23.	District	District as part of Individual's Address	No



#	Column Name	Description	Mandatory
		Please Note:	
		Portal:	
		Indian Addresses: The district will be validated against metadata maintained by FIU and will be available as dropdown.	
		Non-Indian Addresses: The district will be a free text field and mandatory field will become non-mandatory.	
		Bulk files:	
		Separate fields are provisioned for Indian and Non-Indian addresses.	
		City / Village / Town as part of Individual's Address	
		Please Note:	
		Portal:	
24.	City / Village / Town	Indian Addresses: The City / Village / Town will be validated against metadata maintained by FIU and will be available as dropdown.	No
		Non-Indian Addresses: The City / Village / Town will be a free text field and mandatory field will become non- mandatory.	
		Bulk files:	
		Separate fields are provisioned for Indian and Non-Indian addresses.	
25.	Secondary Address Line1	Address Line1 as part of Secondary Address of Entity	No
26.	Locality	Locality as part of Secondary Address of Entity	No
27.	Country	Country as part of Secondary Address of Entity	No



#	Column Name	Description	Mandatory
		Pin Code as part of Secondary Address of Entity <u>Please Note:</u>	
		Portal:	
28.	Pin Code	Indian Addresses: The Pin-code will be validated against metadata maintained by FIU and will be available as dropdown.	No
		<b>Non-Indian Addresses:</b> The Pin-code will be a free text field.	
		Bulk files:	
		Separate fields are provisioned for Indian and Non-Indian addresses.	
		State as part of Secondary Address of Entity	
		Please Note:	
		Portal:	
29.	State	Indian Addresses: The State will be validated against metadata maintained by FIU and will be available as dropdown.	No
		Non-Indian Addresses: The State will be a free text field.	
		Bulk files:	
		Separate fields are provisioned for Indian and Non-Indian addresses.	
		District as part of Secondary Address of Entity	
		Please Note:	
30.	District	Portal:	No
		Indian Addresses: The district will be validated against metadata maintained by FIU and will be available as dropdown.	



#	Column Name	Description	Mandatory
		Non-Indian Addresses: The district will be a free text field.	
		Bulk files:	
		Separate fields are provisioned for Indian and Non-Indian addresses.	
		City / Village / Town as part of Individual's Address	
		Please Note:	
		Portal:	
31.	City / Village / Town	Indian Addresses: The City / Village / Town will be validated against metadata maintained by FIU and will be available as dropdown.	No
		<b>Non-Indian Addresses:</b> The City / Village / Town will be a free text field	
		Bulk files:	
		Separate fields are provisioned for Indian and Non-Indian addresses.	
32.	Mobile Number	Mobile number of the individual	No

## 2.7.1.4 KYC Profile – Non-Individual Non-Customers (KCS2)

This table provides the format for reporting the KYC profile of non-individuals who are not the customers of the RE.

Table 78: KYC profile - Non-individual Non-	-customers
---	------------

#	Column Name	Description	Mandatory
1.	Full Name	Full legal name of the Entity	Yes
2.	Company ID Type	Dropdown of Company ID Type (CIN/ FCRN/ LLPIN/ FLLPIN)	Yes, If Company ID Number is entered
3.	Company ID Number	Unique Company Identification number of the entity	No
4.	GSTIN	GSTIN of the entity	No
5.	PAN	PAN of the account holder	No



#	Column Name	Description	Mandatory
6.	Declaration (If PAN is not available)	Declaration to be provided by RE if PAN of the Entity is not available	Yes, If PAN is not available
7.	PEKRN	PAN Exempt Investor Category Number of the Entity	No
8.	Registered Address Line1	Address Line1 as part of Registered Address of Entity	No
9.	Locality	Locality as part of Registered Address of Entity	No
10.	Country	Country as part of Registered Address of Entity	No
		Pin Code as part of Registered Address of Entity	
		Please Note:	
		Portal:	
11.	Pin Code	Indian Addresses: The Pin-code will be validated against metadata maintained by FIU and will be available as dropdown.	No
		Non-Indian Addresses: The Pin-code will be a free text field.	
		Bulk files:	
		Separate fields are provisioned for Indian and Non-Indian addresses.	
		State as part of Registered Address of Entity	
		Please Note:	
		Portal:	
12.	State	Indian Addresses: The State will be validated against metadata maintained by FIU and will be available as dropdown.	
		Non-Indian Addresses: The State will be a free text field.	
		Bulk files:	



#	Column Name	Description	Mandatory
		Separate fields are provisioned for Indian and Non-Indian addresses.	
		District as part of Registered Address of Entity	
		Please Note:	
		Portal:	
13.	District	Indian Addresses: The district will be validated against metadata maintained by FIU and will be available as dropdown.	No
		Non-Indian Addresses: The district will be a free text field.	
		Bulk files:	
		Separate fields are provisioned for Indian and Non-Indian addresses.	
		City / Village / Town as part of Registered Address of Entity	
		Please Note:	
		Portal:	
14.	City / Village / Town	Indian Addresses: The City / Village / Town will be validated against metadata maintained by FIU and will be available as dropdown.	No
		Non-Indian Addresses: The City / Village / Town will be a free text field	
		Bulk files:	
		Separate fields are provisioned for Indian and Non-Indian addresses.	
15.	Secondary Address Line1	Address Line1 as part of Secondary Address of Entity	No
16.	Locality	Locality as part of Secondary Address of Entity	No
17.	Country	Country as part of Secondary Address of Entity	No



#	Column Name	Description	Mandatory
		Pin Code as part of Secondary Address of Entity	
		Please Note:	
		Portal:	
18.	Pin Code	Indian Addresses: The Pin-code will be validated against metadata maintained by FIU and will be available as dropdown.	No
		Non-Indian Addresses: The Pin-code will be a free text field.	
		Bulk files:	
		Separate fields are provisioned for Indian and Non-Indian addresses.	
		State as part of Secondary Address of Entity	
		Please Note:	
		Portal:	
19.	State	Indian Addresses: The State will be validated against metadata maintained by FIU and will be available as dropdown.	No
		Non-Indian Addresses: The State will be a free text field.	
		Bulk files:	
		Separate fields are provisioned for Indian and Non-Indian addresses.	
		District as part of Secondary Address of Entity	
		Please Note:	
20.	District	Portal:	No
		Indian Addresses: The district will be validated against metadata maintained by FIU and will be available as dropdown.	



#	Column Name	Description	Mandatory
		Non-Indian Addresses: The district will be a free text field.	
		Bulk files:	
		Separate fields are provisioned for Indian and Non-Indian addresses.	
		City / Village / Town as part of Entity Address	
		Please Note:	
		Portal:	
21.	City / Village / Town	Indian Addresses: The City / Village / Town will be validated against metadata maintained by FIU and will be available as dropdown.	No
		Non-Indian Addresses: The City / Village / Town will be a free text field	
		Bulk files:	
		Separate fields are provisioned for Indian and Non-Indian addresses.	
22.	Mobile Number	Mobile number of the account holder (Option available to add multiple values)	No

# 2.7.2 Transaction format (TS9)

This format is to be used by depositories to report suspicious transactions.

#	Column Name	Description	Mandatory
1.	Relationship Flag	Flag Indicating the relationship the entity in the report maintains with the RE(Customer/Non-Customer)	Yes
2.	Transaction Date	Date of the transaction / transfer	Yes
3.	Transaction Time	Time of the transaction / transfer	No
4.	Transaction ID	Unique Transaction ID	Yes
5.	BOID	Unique ID of the Beneficiary	Yes

Table 79:	Transaction	Formats -	Depositories	(TS9)
-----------	-------------	-----------	--------------	-------



#	Column Name	Description	Mandatory
6.	DP ID	Unique ID of the Depository	Yes
7.	BO ID Folio Valuation	Total Value of the portfolio of the beneficiary	Yes
8.	BO ID Flag	Whether the beneficiary is a buyer or a seller	Yes
9.	Customer Name	Name of the customer	Yes
10.	Transaction Type	Whether transaction was a market or an off- market transaction	Yes
11.	ISIN/Product Code	International Securities Identification Number/Unique ID code of the product	No
12.	ISIN/Product Market Rate	International Securities Identification Number/Unique ID code of the product	No
13.	Transfer Quantity	Number of units/lots traded	Yes
14.	Transfer Amount	Amount of the transaction	Yes
15.	Rate of transaction	Rate at which the off-market transaction was conducted	No
16.	Seller / Transferor Name	Name of the seller	No
17.	Buyer / Transferee Name	Name of the buyer	No
18.	Reason Code	Reason code for the transaction	Yes

# 2.7.3 Bulk reporting format (TS9 – B)

This format is to be used by depositories to file bulk reports.

<b>T</b>     00	- ·· ·	- <i>11</i>			(700 0)
Table 80:	Depositories	Bulk	Reporting	Format	(1S9 - B)

#	Column Name	Description	Mandatory
1.	Type of Transaction being reported	List of values: Inter depository or Intra depository	Yes
2.	Alert ID	Event which triggered the bulk report (Allowable values – FIU 1, FIU 2, FIU 3, FIU 4, FIU 5)	Yes



#	Column Name	Description	Mandatory
3.	BO ID (Buyer)	ID of the Buyer	Yes (If intra Depository) One out of BO ID (Buyer) or BO ID (Seller) will be mandatory if Inter depository
4.	Buyer Name	Name of the Buyer	Yes (If intra Depository) One out Buyer Name or Seller Name will be mandatory if Inter depository
5.	Buyer PAN	PAN of the Buyer	Yes (If intra Depository) One out Buyer PAN or Seller PAN will be mandatory if Inter depository
6.	Buyer Address	Address of the Buyer, with following fields: Address Line, Locality, Country, State, District	Yes (If intra Depository) One out Buyer Address or Seller Address will be mandatory if Inter depository
7.	Buyer City	City of the Buyer	Yes (If intra Depository) One out Buyer City or Seller City will be mandatory if Inter depository
8.	Buyer PIN	PIN Code of the Buyer	Yes (If intra Depository) One out Buyer PIN or Seller PIN will be mandatory if Inter depository



#	Column Name	Description	Mandatory
9.	BO ID (Seller)	ID of the Seller	One out of BO ID (Buyer) or BO ID (Seller) will be mandatory if Inter depository
10.	Seller Name	Name of the Seller	Yes (If intra Depository) One out Buyer Name or Seller Name will be mandatory if Inter depository
11.	Seller PAN	PAN of the Seller	Yes (If intra Depository) One out Buyer PAN or Seller PAN will be mandatory if Inter depository
12.	Seller Address	Address of the Seller, with following fields: Address Line, Locality, Country, State, District	Yes (If intra Depository) One out of BO ID (Buyer) or BO ID (Seller) will be mandatory if Inter depository
13.	Seller City	City of the Seller	Yes (If intra Depository) One out Buyer City or Seller City will be mandatory if Inter depository
14.	Seller PIN	PIN Code of the Seller	Yes (If intra Depository) One out Buyer PIN or Seller PIN will be mandatory if Inter depository
15.	ISIN Code	International Securities Identification No.	Yes



#	Column Name	Description	Mandatory
16.	ISIN Name	Name of the security purchased/sold	Yes
17.	ISIN Rate	Rate of the security purchased/sold	Yes
18.	Quantity	Quantity of the security purchased/sold	Yes, for FIU 2
19.	Valuation	Valuation of the security purchased/sold	Yes
20.	Debit/Credit	Whether transaction was debit or credit	Yes (apart from FIU 2)
21.	Market Total	Total value of market transactions	Yes (apart from FIU 2)
22.	REMAT Total	Total value of REMAT transactions	Yes (apart from FIU 2)
23.	DEMAT Total	Total value of DEMAT transactions	Yes (apart from FIU 2)
24.	CA Total	Total Value of Corporate Action transactions	Yes (apart from FIU 2)
25.	IPO Total	Total value of IPO transactions	Yes (apart from FIU 2)
26.	Confis Total		Yes (apart from FIU 2)
27.	Grand Total	Total value of all transactions	Yes (apart from FIU 2)
28.	Buyer Bank Name	Name of Bank of the Buyer	No
29.	Buyer Bank Account Number	Account number of the Buyer	No
30.	Buyer Bank IFSC	IFSC code of the Buyer's account	No
31.	Seller Bank Name	Name of Bank of the Seller	No
32.	Seller Bank Account Number	Account number of the Seller	No
33.	Seller Bank IFSC	IFSC code of the Seller's account	No
34.	Reason Code 1	Reason to Indicate the key reason code for transaction value above permissible limit for the transaction.	Yes
35.	Reason Code 2	Reason to Indicate the key reason code for transaction value above permissible limit for the transaction.	No
36.	Reason Code 3	Reason to Indicate the key reason code for transaction value above permissible limit for the transaction.	No



### 2.7.4 Grounds of Suspicion (GS1)

Initial Display will show the KYC Profile. All but the last field will be Auto Populated by the system and will be non-editable in the GoS format.

#	Column Name	Description	Mandatory
1.	Name	Name of the entity to be reported	Auto Populated
2.	Address		Auto Populated
3.	PAN (mandatory) PAN to be provided or bank to attest 'not available'	PAN of the entity to be reported.	Auto Populated
4.	Unique ID (CKYC/GSTN/CIN)		Auto Populated
5.	Risk		Auto Populated
6.	Profession/ LOB		Auto Populated
7.	Income (per year)		Auto Populated
8.	Role (Main / associate)	If there are multiple entities mentioned in the STR the PO would identify the main person and the associated persons	To be filled by PO

Table 81: Grounds of Suspicion - KYC (GS1)

The second part will display the transactions which were reported. These transactions will be Auto Populated by the system and will be non-editable in the GoS format.

Table 82: Grounds of Sus	picion - Transactions (GS1)
--------------------------	-----------------------------

Type of Transaction	Debit	Credit	Total Transaction Count	Amount (in INR)
Cash				
Card				
IMPS				
UPI				

Type of Transaction	Debit	Credit	Total Transaction Count	Amount (in INR)
NEFT/RTGS				
CBWT				
General Transaction				

The third part will display the Account Details of all reported accounts in the following format. These fields will be Auto Populated by the system and will be non-editable in the GoS format.

Table 83: Grounds of Suspicion - Account Details (	'GS1)
--	-------

	Field	Description	Mandatory
Account number		Reported account Number	Auto Populated
Total debit in last 12	Number of transactions	Number of Debit transactions in the 12 months preceding the first reported transaction	Auto Populated
months	Amount (in INR)	Total amount of debit transactions in the 12 months preceding the first reported transaction	Auto Populated
Total credit in last 12	Number of transactions	Number of credit transactions in the 12 months preceding the first reported transaction	Auto Populated
months	Amount (in INR)	Total amount of credit transactions in the 12 months preceding the first reported transaction	Auto Populated
Tatal cash	Number of transactions	Number of cash transactions in the 12 months preceding the first reported transaction	Auto Populated
Total cash transactions in last 12 months	Deposit Amount (in INR)	Total credit amount in the 12 months preceding the first reported transaction	Auto Populated
	Withdrawal Amount (in INR)	Total debit amount in cash in the 12 months preceding the first reported transaction	Auto Populated

RE will be required to mention the below details of the fund flow on the reported transactions

### Table 84: Grounds of Suspicion - Fund Flow (GS1)

Field	Description	Mandatory
Source of Funds	From whom did the concerned entity receive the funds which were reported	Yes
Destination of funds	To whom did the concerned entity send the funds which were reported	Yes

### RE will then be required to add tags to the report depending on suspicions

Field	Description	Mandatory
Suspicion due to	<ul> <li>A choice will need to be made from the 4 main sources of suspicion</li> <li>Proceeds of crime</li> <li>Unusual or complex transactions</li> <li>No economic rationale or bonafide purposes</li> <li>(Suspicion of) financing of terrorism</li> </ul>	Yes
Source of alert	A choice will need to be made from the 10 main sources of STR trigger	Yes
Red Flag Indicator	A choice will need to be made from a list which will be available as a drop down based on source selected above, as per applicable RE category	Yes
Type of Suspicion	Type of SuspicionA choice will need to be made from a high-level dictionary which will be provided, with an option to add a new tag with approval of FIU	

#### Table 85: Grounds of Suspicion - Tagging (GS1)

RE will then respond to queries that would be system generated based on the alerts selected above. RE will also add the detailed narration and if available, attachments.

#### Table 86: Grounds of Suspicion: Queries, Attachment and Narration (GS1)

Field	Description	Mandatory
Queries (One or more)	Based on the tags submitted under "Type of suspicion" by the RE, the system would prompt a set of relevant queries for the RE to answer. These queries would help the FIU understand the case better and support the respective LEA.	No



Field	Description	Mandatory
Narration	RE will be required to enter a narration, explaining the RE's point of view, explaining the reasons leading to the suspicion on the entity. This free text will be limited to 20,000 characters and will be expected to have the details of the entity, his suspicious activities and any information which might be relevant to the report	Yes
Attachments	RE will have an option to attach any documents to the report which may help the FIU or the relevant LEA in processing the report. Up to 5 attachments will be allowed to be attached, size of each not exceeding 5MB	Yes

### 2.8 Reporting Formats for Payment Aggregators and Payment Gateways

### 2.8.1 KYC Formats

This section covers the KYC formats, for both customers and non-customers, to be reported by Payment Aggregators and Payment Gateways.

In case of wallet transactions, RE is expected to report the KYCs for both the sender and the beneficiary of the reported transaction.

2.8.1.1 KYC Profile – Individuals (KC1)

This table provides the format for reporting the KYC profile of individual customers.

Table 87: KYC profile - individuals (KC1)

#	Column Name	Description	Mandatory
	Individual Details		
1.	First name	First name of the account holder	Yes
2.	Middle name	Middle name of the account holder	No
3.	Last name	Last name of the account holder	No, with declaration stating Last name does not exist
4.	Declaration (If Last name is not available)	Declaration to be provided by RE if Last Name of the account Holder is not available	Yes, if Last name is not available
5.	Gender	Gender of the account holder	Yes



#	Column Name	Description	Mandatory
6.	Nationality	Nationality of the account holder	Yes
7.	Name of Father	Account Holder's Father's Name	No
8.	Name of Mother	Account Holder's Mother's Name	No
9.	Spouse/Partner Name	Account Holder's Spouse's/Partner's Name	No
10.	Mobile Number	Mobile number of the account holder	Yes (Threshold)
11.	Alternate Mobile Number	Mobile number of the account holder	No
12.	Telephone Number	Landline Phone Number of the account holder	No
13.	Email ID	E-Mail ID of the account holder	No
14.	Date of Birth	Date of Birth of the account holder	Yes
15.	Primary Address 1	Primary Address 1 as part of primary address.	Yes
16.	Primary Address Locality	Primary Address Locality as part of primary address	Yes
17.	Primary Address Country	Primary Address Country as part of primary address	Yes
		Primary Address Pin Code as part of primary address.	
		Please Note:	
		Portal:	
18.	Primary Address Pin Code	Indian Addresses: The Pin-code will be validated against metadata maintained by FIU and will be available as dropdown.	Yes
		Non-Indian Addresses: The Pin-code will be a free text field and mandatory field will become non-mandatory.	
		Bulk files:	
		Separate fields are provisioned for Indian and Non-Indian addresses.	




#	Column Name	Description	Mandatory
		Primary Address State as part of primary address.	
		Please Note:	
		Portal:	
19.	Primary Address State	Indian Addresses: The State will be validated against metadata maintained by FIU and will be available as dropdown.	Yes
		Non-Indian Addresses: The State will be a free text field and mandatory field will become non-mandatory.	
		Bulk files:	
		Separate fields are provisioned for Indian and Non-Indian addresses.	
		Primary Address District as part of primary address.	
		Please Note:	
		Portal:	
20.	Primary Address District	Indian Addresses: The district will be validated against metadata maintained by FIU and will be available as dropdown.	Yes
		Non-Indian Addresses: The district will be a free text field and mandatory field will become non-mandatory.	Yes
		Bulk files:	
		Separate fields are provisioned for Indian and Non-Indian addresses.	
		Primary Address City / Village / Town as part of primary address.	
21.	Primary Address City /	Please Note:	Yes
~1.	Village / Town	Portal:	
		Indian Addresses: The City / Village / Town will be validated against metadata	



#	Column Name	Description	Mandatory
		maintained by FIU and will be available as dropdown.	
		Non-Indian Addresses: The City / Village / Town will be a free text field and mandatory field will become non- mandatory.	
		Bulk files:	
		Separate fields are provisioned for Indian and Non-Indian addresses.	
22.	Secondary Address 1	Secondary Address 1 as part of Secondary address	No
23.	Secondary Address Locality	Secondary Address Locality as part of Secondary address	No
24.	Secondary Address Country	Secondary Address Country as part of Secondary address	No
		Secondary Address Pin Code as part of Secondary address.	
		Please Note:	
		Portal:	
25.	Secondary Address Pin Code	Indian Addresses: The Pin-code will be validated against metadata maintained by FIU and will be available as dropdown.	No
		Non-Indian Addresses: The Pin-code will be a free text field and mandatory field will become non-mandatory.	
		Bulk files:	
		Separate fields are provisioned for Indian and Non-Indian addresses.	
		Secondary Address State as part of Secondary address.	
26.	Secondary Address State	Please Note:	No
		Portal:	



#	Column Name	Description	Mandatory
		Indian Addresses: The Pin-code will be validated against metadata maintained by FIU and will be available as dropdown.	
		Non-Indian Addresses: The Pin-code will be a free text field and mandatory field will become non-mandatory.	
		Bulk files:	
		Separate fields are provisioned for Indian and Non-Indian addresses.	
		Secondary Address District as part of Secondary address.	
		Please Note:	
		Portal:	
27.	Secondary Address District	Indian Addresses: The Pin-code will be validated against metadata maintained by FIU and will be available as dropdown.	No
		Non-Indian Addresses: The Pin-code will be a free text field and mandatory field will become non-mandatory.	
		Bulk files:	
		Separate fields are provisioned for Indian and Non-Indian addresses.	
		Secondary Address City / Village / Town as part of Secondary address.	
		Please Note:	
		Portal:	
28.	Secondary Address City / Village / Town	Indian Addresses: The Pin-code will be validated against metadata maintained by FIU and will be available as dropdown.	No
		Non-Indian Addresses: The Pin-code will be a free text field and mandatory field will become non-mandatory.	



#	Column Name	Description	Mandatory
		Bulk files:	
		Separate fields are provisioned for Indian and Non-Indian addresses.	

### Individual Identifiers

29.	UCIC	Unique Customer Identification Code	Yes
30.	PAN	PAN of the account holder	Yes (Threshold)
31.	Declaration (If PAN is not available)	Declaration to be provided by RE if PAN of the account Holder is not available	Yes, If PAN is not available
32.	PEKRN	PAN Exempt Investor Category Number of the account holder	No
33.	CKYC number	CKYC Number of the account holder	Yes (Threshold) in case PAN doesn't exist for the customer. No, in case of legacy customers
34.	Declaration (If CKYC is not available)	Declaration to be provided by RE if CKYC Number of the account Holder is not available	Yes, If CKYC is not available
35.	Passport Number	Passport Number of the account holder	Mandatory if the customer is NRE/NRO One out of the 6 (Passport/ NREGA card/ Voter ID/ Driver's License/ NPR/ Identity verified using Aadhaar ID) is mandatory in case both PAN and CKYC are not available. OVD list is subject to the regulatory body of the concerned RE
36.	NREGA Card	NREGA Card number of the account holder	One out of the 6 (Passport/ NREGA card/ Voter ID/ Driver's License/ NPR/ Identity verified using Aadhaar



#	Column Name	Description	Mandatory
			<ul> <li>ID) is mandatory in case</li> <li>both PAN and CKYC are</li> <li>not available.</li> <li>OVD list is subject to</li> <li>the regulatory body of</li> <li>the concerned RE</li> </ul>
37.	Voter ID	Voter ID number of the account holder	One out of the 6 (Passport/ NREGA card/ Voter ID/ Driver's License/ NPR/ Identity verified using Aadhaar ID) is mandatory in case both PAN and CKYC are not available.
			OVD list is subject to the regulatory body of the concerned RE
38.	Drivers License Number	Driver's License ID of the account holder	One out of the 6 (Passport/ NREGA card/ Voter ID/ Driver's License/ NPR/ Identity verified using Aadhaar ID) is mandatory in case both PAN and CKYC are not available.
			OVD list is subject to the regulatory body of the concerned RE
39.	NPR	National Population Registry of the account holder	One out of the 6 (Passport/ NREGA card/ Voter ID/ Driver's License/ NPR/ Identity verified using Aadhaar ID) is mandatory in case both PAN and CKYC are not available.
			OVD list is subject to the regulatory body of the concerned RE



#	Column Name	Description	Mandatory
40.	Identity verified using Aadhaar ID	Identity verified using Aadhaar ID Flag	One out of the 6 (Passport/ NREGA card/ Voter ID/ Driver's License/ NPR/ Identity verified using Aadhaar ID) is mandatory in case both PAN and CKYC are not available.
			OVD list is subject to the regulatory body of the concerned RE
41.	Other Identifier Name	If identifier other than PAN / CKYC / Passport/ NREGA card/ Voter ID/ Driver's License/ NPR/ Identity verified using Aadhaar ID is used for KYC, specify the name of the identifier.	If identifier other than PAN / CKYC / Passport/ NREGA card/ Voter ID/ Driver's License/ NPR/ Identity verified using Aadhaar ID is used for KYC.
42.	Other Identifier Number	If identifier other than PAN / CKYC / Passport/ NREGA card/ Voter ID/ Driver's License/ NPR/ Identity verified using Aadhaar ID is used for KYC, specify the number of the identifier.	If identifier other than PAN / CKYC / Passport/ NREGA card/ Voter ID/ Driver's License/ NPR/ Identity verified using Aadhaar ID is used for KYC.
43.	DIN/DPIN	Director ID number in case the individual is a director	No

# Individual Profile

44.	Customer Type	Type of individual is the customer. If the customer type is selected as 'Other', RE should provide the other customer type	Yes
45.	Other Customer Type	If the customer type is selected as 'Other', then RE needs to enter in this field.	Yes, If the customer type is selected as 'Other'
46.	Customer ID	Customer ID assigned to customer	Yes
47.	Employer Name	Name of the individual's employer	No



#	Column Name	Description	Mandatory
48.	Employer Address 1	Employer Address 1 as part of Address of the employer of the individual	No
49.	Employer Address Locality	Employer Address Locality as part of Address of the employer of the individual	No
50.	Employer Address Country	Employer Address Country as part of Address of the employer of the individual	No
		Employer Address Pin Code as part of Address of the employer of the individual.	
		Please Note:	
		Portal:	
51.	Employer Address Pin Code	Indian Addresses: The Pin-code will be validated against metadata maintained by FIU and will be available as dropdown.	No
		Non-Indian Addresses: The Pin-code will be a free text field.	
		Bulk files:	
		Separate fields are provisioned for Indian and Non-Indian addresses.	
		Employer Address State as part of Address of the employer of the individual.	
		Please Note:	
		Portal:	
52.	Employer Address State	Indian Addresses: The State will be validated against metadata maintained by FIU and will be available as dropdown.	No
		Non-Indian Addresses: The State will be a free text field.	
		Bulk files:	



#	Column Name	Description	Mandatory
		Separate fields are provisioned for Indian and Non-Indian addresses.	
		Employer Address District as part of Address of the employer of the individual. Please Note:	
		Portal:	
53.	Employer Address District	Indian Addresses: The district will be validated against metadata maintained by FIU and will be available as dropdown.	No
		Non-Indian Addresses: The district will be a free text field.	
		Bulk files:	
		Separate fields are provisioned for Indian and Non-Indian addresses.	
		Employer Address City / Village / Town.	
		Please Note:	
		Portal:	
54.	Employer Address City / Village / Town	Indian Addresses: The City / Village / Town will be validated against metadata maintained by FIU and will be available as dropdown.	No
		Non-Indian Addresses: The Pin-code will be a free text field.	
		Bulk files:	
		Separate fields are provisioned for Indian and Non-Indian addresses.	
		Type of Business/Occupation	
55.	Occupation	Individual's business/Occupation (Private Sector, Self Employed, Government sector - Public, Government Sector - Central, Government sector - State Professional,	No



#	Column Name	Description	Mandatory
		Retired, Housewife, Student, Others (Along with a free text field).	
56.	Other Occupation	If Type of Business/Occupation is selected as 'Others', then RE needs to enter in this field.	Yes, If Occupation is selected as 'Others'
57.	Date of Customer On- boarding	Date on which the customer first opened an account with the RE	Yes
58.	Annual Income (INR)	Customer's annual income	No
59.	Customer Risk Level	Risk level assigned to the customer as per last risk assessment (Low/ Medium/ High)	Yes
60.	Date of last KYC / re-KYC	Most recent date on which the KYC of the customer was conducted	Yes
	Account Details	To be filled for every account held by	

the reported customer within the RE

61.	Account Type	The type of the account needs to be selected	Yes
62.	Account Number	Account numbers of the account held by the customer.	Yes
63.	Account Status	Status of the account (Active/ Dormant/ Closed/Inactive/Blocked/Frozen)	Yes
64.	Reason for Account Freeze	Specify the reason of Account Freeze	Yes, if Account Status=Frozen
65.	Date of Account Opening	Date of the opening of the account	Yes
66.	Date of Account Closing	Date of closing of the account	Yes, In case of Closed accounts
67.	Branch Code of Account	ID of the branch on which the account was opened	Yes
68.	No Of Debits (In last 12 months)	Number of Debit transactions in the 12 months preceding the first reported transaction	Yes
69.	Total Debit Amount (In last 12 months)	Total amount of debit transactions in the 12 months preceding the first reported transaction	Yes



#	Column Name	Description	Mandatory
70.	No Of Credits (In last 12 months)	Number of credit transactions in the 12 months preceding the first reported transaction	Yes
71.	Total Credit Amount (In last 12 months)	Total amount of credit transactions in the 12 months preceding the first reported transaction	Yes
72.	No Of Cash Transaction (In last 12 months)	Number of cash transactions in the 12 months preceding the first reported transaction	Yes
73.	Total Cash Deposit (In last 12 months)	Total credit amount in the 12 months preceding the first reported transaction	Yes
74.	Total Cash Withdrawal (In last 12 months)	Total debit amount in cash in the 12 months preceding the first reported transaction	Yes

## Account Person Relation

The customers and non-customers should be linked to the account

75.	Account Number	Will be dropdown of the already entered Account Number in the Account Details	Yes
76.	Relationship Type	How the customer / non-customer is related to the mentioned account number (Primary Account Holder, Secondary Account Holder, Authorised Signatory, Beneficiary, Nominee, Guarantor)	Yes
77.	Individual / Non-Individual	Specify if the KYC of the linked person is individual or non-individual	Yes
78.	Unique Reference Number	Specify the UCIC of the KYC of the linked person	Yes, if the linked person is a customer
79.	Name of non-customer	Specify the name of the non-customer, the details need to be provided as simplified KYC	Yes, if the linked person is a non-customer



## 2.8.1.2 KYC Profile – Non-Individual (KC2)

This table provides the format for reporting the KYC profile of Non-Individual customers.

Table 88: KYC Profile - Non-Individual (KC2)

#	Column Name	Description	Mandatory
	Entity profile		
1.	UCIC	Unique customer ID number	Yes
2.	Entity Name	Name of the Entity	Yes
3.	Mobile Number	Mobile number of the account holder	Yes (Threshold)
4.	Telephone Number	Landline phone number of the entity	No
5.	Email ID	Email ID of the customer	No
6.	Company website	Link to the official company website	No
7.	Address Line1	Address Line1 as part of Trading address of the entity.	Yes
8.	Locality	Locality as part of Trading address of the entity.	Yes
9.	Country	Country as part of Trading address of the entity.	Yes
		Pin Code as part of Trading address of the entity. Please Note:	
10.	Pin Code	<ul> <li>Portal:</li> <li>Indian Addresses: The Pin-code will be validated against metadata maintained by FIU and will be available as dropdown.</li> <li>Non-Indian Addresses: The Pin-code will be a free text field.</li> <li>Bulk files:</li> <li>Separate fields are provisioned for Indian and Non-Indian addresses.</li> </ul>	Yes
11.	State	State as part of Trading address of the entity.	Yes



#	Column Name	Description	Mandatory
		Please Note:	
		Portal:	
		Indian Addresses: The State will be validated against metadata maintained by FIU and will be available as dropdown.	
		<b>Non-Indian Addresses:</b> The State will be a free text field and mandatory field will become non-mandatory.	
		Bulk files:	
		Separate fields are provisioned for Indian and Non-Indian addresses.	
		District as part of Trading address of the entity.	
		Please Note:	
		Portal:	
12.	District	Indian Addresses: The district will be validated against metadata maintained by FIU and will be available as dropdown.	Yes
		Non-Indian Addresses: The district will be a free text field and mandatory field will become non-mandatory.	
		Bulk files:	
		Separate fields are provisioned for Indian and Non-Indian addresses.	
		City / Village / Town as part of Trading address of the entity.	
		Please Note:	
13.	City / Village / Town	Portal:	Yes
		Indian Addresses: The City / Village / Town will be validated against metadata maintained by FIU and will be available as dropdown.	



#	Column Name	Description	Mandatory
		Non-Indian Addresses: The City / Village / Town will be a free text field and mandatory field will become non- mandatory.	
		Bulk files:	
		Separate fields are provisioned for Indian and Non-Indian addresses.	
	Customer Turo	What type of entity is the customer (LLC/ Pvt. Limited/ HUF/ Partnership/Etc.)	Yes
14.	Customer Type	If the customer type is selected as 'Other', RE should provide the other customer type	res
15.	Other Customer Type	If the customer type is selected as 'Other', RE should provide the other customer type	Yes, If the customer type is selected as 'Other'
16.	Customer Risk Level	Risk level assigned to the customer as per most recent risk assessment (Low/ Medium/ High)	Yes
17.	On-boarding Date	Date of the onboarding of the account holder	Yes
18.	Last KYC Date	Date of the most recent KYC assessment of the customer	Yes
19.	Date of Incorporation	Date of incorporation of the customer	No
20.	Registered Address Line1	Address Line1 as part of Registered Address of Entity	Yes (Threshold)
21.	Registered Locality	Locality as part of Registered Address of Entity	Yes (Threshold)
22.	Registered Country	Country as part of Registered Address of Entity	Yes (Threshold)
	Registered Pin Code	Pin Code as part of Registered Address of Entity	
23.		Please Note:	Yes (Threshold)
		Portal:	



#	Column Name	Description	Mandatory
		Indian Addresses: The Pin-code will be validated against metadata maintained by FIU and will be available as dropdown.	
		Non-Indian Addresses: The Pin-code will be a free text field.	
		Bulk files:	
		Separate fields are provisioned for Indian and Non-Indian addresses.	
		State as part of Registered Address of Entity	
		Please Note:	
	Registered State	Portal:	
24.		Indian Addresses: The State will be validated against metadata maintained by FIU and will be available as dropdown.	Yes (Threshold)
		Non-Indian Addresses: The State will be a free text field.	
		Bulk files:	
		Separate fields are provisioned for Indian and Non-Indian addresses.	
		District as part of Registered Address of Entity	
		Please Note:	
		Portal:	
25.	Registered District	Indian Addresses: The district will be validated against metadata maintained by FIU and will be available as dropdown.	Yes (Threshold)
		Non-Indian Addresses: The district will be a free text field.	
		Bulk files:	



#	Column Name	Description	Mandatory
		Separate fields are provisioned for Indian and Non-Indian addresses.	
		City / Village / Town as part of Registered Address of Entity	
		Please Note:	
		Portal:	
26.	Registered City / Village / Town	Indian Addresses: The City / Village / Town will be validated against metadata maintained by FIU and will be available as dropdown.	Yes (Threshold)
		Non-Indian Addresses: The City / Village / Town will be a free text field	
		Bulk files:	
		Separate fields are provisioned for Indian and Non-Indian addresses.	
27.	FCRA Status	Whether the account held is registered with FCRA (Yes/ No/ Not Available)	Yes
28.	FCRA Registration Number	FCRA Registration number of the account	Yes, if FCRA status is 'Yes'
29.	FCRA Registration State	State of FCRA registration of the account	Yes, if FCRA status is 'Yes'
30.	Lines of Business	Customer's line of Business	Yes (Threshold)
31.	Declaration (If UBO is not available)	If UBO is available, KYC details should be provided and linked to the Account with Relationship Type as 'UBO' in Account Person Relation or Policy Person Relation	Yes (Threshold), when applicable
		If the UBO (Ultimate Beneficiary owners) is not available, a declaration must be provided.	
	Entity Identifiers	1	1

32.	Company ID Type	Dropdown of the Unique ID (CIN / FCRN	Yes, If Company ID
		/ LLPIN / FLLPIN / SEBI ID)	Number is entered



#	Column Name	Description	Mandatory
33.	Company ID Number	Unique ID Number assigned to the customer (CIN / FCRN / LLPIN / FLLPIN / SEBI ID)	One out of the 5 identifiers (Unique Identification number, GSTIN, PAN, TAN, No identifier available) is mandatory
34.	GSTIN	GST ID number of the entity	One out of the 5 identifiers (Unique Identification number, GSTIN, PAN, TAN, No identifier available) is mandatory
35.	PAN	PAN of the entity	One out of the 5 identifiers (Unique Identification number, GSTIN, PAN, TAN, No identifier available) is mandatory
			Declaration stating PAN does not exist
36.	Declaration (If PAN is not available)	Declaration to be provided by RE if PAN of the entity is not available	Yes, If PAN is not available
37.	PEKRN	PEKRN of the entity	No
38.	TAN	TAN of the entity	One out of the 5 identifiers (Unique Identification number, GSTIN, PAN, TAN, No identifier available) is mandatory
39.	No identifier available	No identifier available Flag to be checked if No identifier is available for the Entity	One out of the 5 identifiers (Unique Identification number, GSTIN, PAN, TAN, No identifier available) is mandatory Threshold Based mandatory



#	Column Name	Description	Mandatory
40.	Other Identifier Name	If identifier other than Unique Identification number, GSTIN, PAN, TAN is used for KYC, specify the name of the identifier.	If identifier other than Unique Identification number, GSTIN, PAN, TAN is used for KYC.
41.	Other Identifier Number	If identifier other than Unique Identification number, GSTIN, PAN, TAN is used for KYC, specify the number of the identifier.	If identifier other than Unique Identification number, GSTIN, PAN, TAN is used for KYC.
42.	IEC	Import export code of the account holder If IEC is not available, declaration should be provided that it is not available.	No
43.	Declaration (If IEC is not available)	Declaration to be provided by RE if IEC of the entity is not available	Yes, If IEC is not available
	Account Details	To be filled for every account held by the reported customer within the RE	

44.	Account Type	The type of the account needs to be selected	Yes
45.	Account Number	Account numbers of the account held by the customer.	Yes
46.	Account Status	Status of the account (Active/ Dormant/ Closed/Inactive/Blocked/Frozen)	Yes
47.	Reason for Account Freeze	Specify the reason of Account Freeze	Yes, if Account Status=Frozen
48.	Date of Account Opening	Date of the opening of the account	Yes
49.	Date of Account Closing	Date of closing of the account	Yes, In case of Closed accounts
50.	Branch Code of Account	ID of the branch on which the account was opened	Yes
51.	No Of Debits (In last 12 months)	Number of Debit transactions in the 12 months preceding the first reported transaction	Yes



#	Column Name	Description	Mandatory
52.	Total Debit Amount (In last 12 months)	Total amount of debit transactions in the 12 months preceding the first reported transaction	Yes
53.	No Of Credits (In last 12 months)	Number of credit transactions in the 12 months preceding the first reported transaction	Yes
54.	Total Credit Amount (In last 12 months)	Total amount of credit transactions in the 12 months preceding the first reported transaction	Yes
55.	No Of Cash Transaction (In last 12 months)	Number of cash transactions in the 12 months preceding the first reported transaction	Yes
56.	Total Cash Deposit (In last 12 months)	Total credit amount in the 12 months preceding the first reported transaction	Yes
57.	Total Cash Withdrawal (In last 12 months)	Total debit amount in cash in the 12 months preceding the first reported transaction	Yes
	Account Person Relationship	The customers and non-customers should be linked to the account	
58.	Account Number	Will be dropdown of the already entered Account Number in the Account Details	Yes
59.	Relationship Type	How the customer / non-customer is related to the mentioned account number (Primary Account Holder, Secondary Account Holder, Authorised Signatory, Beneficiary, Nominee, Guarantor)	Yes
60.	Individual / Non- Individual	Specify if the KYC of the linked person is individual or non-individual	Yes
61.	Unique Reference Number	Specify the UCIC of the KYC of the linked person	Yes, if the linked person is a customer
62.	Name of non- customer	Specify the name of the non-customer, the details need to be provided as simplified KYC	Yes, if the linked person is a non-customer

## 2.8.1.3 KYC Profile – Individual Non-Customers (KCS1)

This table provides the format for reporting the KYC profile of individuals who are not the customers of the RE.

#	Column Name	Description	Mandatory
1.	First Name	First name of the individual	Yes
2.	Middle Name	Middle name of the individual	No
3.	Last Name	Last name of the individual	No
4.	Declaration (If Last name is not available)	Declaration to be provided by RE if Last Name of the individual is not available	Yes, if Last name is not available
5.	Date of Birth	Date of Birth of the individual	No
6.	PAN	PAN of the account	No
7.	Declaration (If PAN is not available)	Declaration to be provided by RE if PAN of the individual is not available	Yes, If PAN is not available
8.	PEKRN	PAN Exempt Investor Category Number of the individual	No
9.	CKYC Number	CKYC Number of the Individual	No Declaration stating CKYC Number does not exist
10.	Declaration (If CKYC is not available)	Declaration to be provided by RE if CKYC Number of the individual is not available	Yes, If CKYC is not available
11.	Passport Number	Passport Number of the individual	No
12.	NREGA Card	NREGA Card number of the individual	No
13.	Voter ID	Voter ID number of the individual	No
14.	Drivers License Number	Driver's License ID of the individual	No
15.	NPR	National Population Registry of the individual	No
16.	Identity verified using Aadhaar ID	Identity verified using Aadhaar ID Flag	No

#### Table 89: KYC profile - Individual Non-customers



#	Column Name	Description	Mandatory
17.	DIN / DPIN	Director ID number in case the individual is a director	No
18.	Address Line1	Address Line1 as part of Individual's Address	No
19.	Locality	Locality as part of Individual's Address	No
20.	Country	Country as part of Individual's Address	No
21.	Pin Code	<ul> <li>Pin Code as part of Individual's Address</li> <li><u>Please Note:</u></li> <li>Portal:</li> <li>Indian Addresses: The Pin-code will be validated against metadata maintained by FIU and will be available as dropdown.</li> <li>Non-Indian Addresses: The Pin-code will be a free text field.</li> <li>Bulk files:</li> <li>Separate fields are provisioned for</li> </ul>	No
22.	State	Indian and Non-Indian addresses. State as part of Individual's Address Please Note: Portal: Indian Addresses: The State will be validated against metadata maintained by FIU and will be available as dropdown. Non-Indian Addresses: The State will be a free text field and mandatory field will become non-mandatory. Bulk files: Separate fields are provisioned for Indian and Non-Indian addresses.	No
23.	District	District as part of Individual's Address	No



#	Column Name	Description	Mandatory
		Please Note:	
		Portal:	
		Indian Addresses: The district will be validated against metadata maintained by FIU and will be available as dropdown.	
		Non-Indian Addresses: The district will be a free text field and mandatory field will become non-mandatory.	
		Bulk files:	
		Separate fields are provisioned for Indian and Non-Indian addresses.	
		City / Village / Town as part of Individual's Address	
		Please Note:	
		Portal:	
24.	City / Village / Town	Indian Addresses: The City / Village / Town will be validated against metadata maintained by FIU and will be available as dropdown.	No
		Non-Indian Addresses: The City / Village / Town will be a free text field and mandatory field will become non- mandatory.	
		Bulk files:	
		Separate fields are provisioned for Indian and Non-Indian addresses.	
25.	Secondary Address Line1	Address Line1 as part of Secondary Address of Entity	No
26.	Locality	Locality as part of Secondary Address of Entity	No
27.	Country	Country as part of Secondary Address of Entity	No



Column Name	Description	Mandatory
	Pin Code as part of Secondary Address of Entity Please Note:	
	Portal:	
Pin Code	Indian Addresses: The Pin-code will be validated against metadata maintained by FIU and will be available as dropdown.	No
	Non-Indian Addresses: The Pin-code will be a free text field.	
	Bulk files:	
	Separate fields are provisioned for Indian and Non-Indian addresses.	
	State as part of Secondary Address of Entity	
	Please Note:	
	Portal:	
State	Indian Addresses: The State will be validated against metadata maintained by FIU and will be available as dropdown.	No
	Non-Indian Addresses: The State will be a free text field.	
	Bulk files:	
	Separate fields are provisioned for Indian and Non-Indian addresses.	
	District as part of Secondary Address of Entity	
	Please Note:	
District	Portal:	No
	Indian Addresses: The district will be validated against metadata maintained by FIU and will be available as dropdown.	
	Pin Code	Pin Code as part of Secondary Address of EntityPlease Note: Portal: Indian Addresses: The Pin-code will be validated against metadata maintained by FIU and will be available as dropdown.Pin CodeBulk files: Separate fields are provisioned for Indian and Non-Indian addresses.State as part of Secondary Address of EntityPlease Note: Portal: Indian and Non-Indian addresses.State as part of Secondary Address of EntityPlease Note: Portal: Indian Addresses: The State will be validated against metadata maintained by FIU and will be available as dropdown.StateState as part of Secondary Address of EntityPlease Note: Portal: Indian Addresses: The State will be validated against metadata maintained by FIU and will be available as dropdown.StateDistrict as part of Secondary Address of EntityDistrictDistrict as part of Secondary Address of EntityDistrict as part of Secon



#	Column Name	Description	Mandatory
		Non-Indian Addresses: The district will be a free text field.	
		Bulk files:	
		Separate fields are provisioned for Indian and Non-Indian addresses.	
		City / Village / Town as part of Individual's Address	
		Please Note:	
		Portal:	
31.	City / Village / Town	Indian Addresses: The City / Village / Town will be validated against metadata maintained by FIU and will be available as dropdown.	No
		<b>Non-Indian Addresses:</b> The City / Village / Town will be a free text field	
		Bulk files:	
		Separate fields are provisioned for Indian and Non-Indian addresses.	
32.	Mobile Number	Mobile number of the individual	No

# 2.8.1.4 KYC Profile – Non-Individual Non-Customers (KCS2)

This table provides the format for reporting the KYC profile of non-individuals who are not the customers of the RE.

#	Column Name	Description	Mandatory
1.	Full Name	Full legal name of the Entity	Yes
2.	Company ID Type	Dropdown of Company ID Type (CIN/ FCRN/ LLPIN/ FLLPIN)	Yes, If Company ID Number is entered
3.	Company ID Number	Unique Company Identification number of the entity	No
4.	GSTIN	GSTIN of the entity	No
5.	PAN	PAN of the account holder	No



#	Column Name	Description	Mandatory
6.	Declaration (If PAN is not available)	Declaration to be provided by RE if PAN of the Entity is not available	Yes, If PAN is not available
7.	PEKRN	PAN Exempt Investor Category Number of the Entity	No
8.	Registered Address Line1	Address Line1 as part of Registered Address of Entity	No
9.	Locality	Locality as part of Registered Address of Entity	No
10.	Country	Country as part of Registered Address of Entity	No
		Pin Code as part of Registered Address of Entity	
		Please Note:	
		Portal:	
11.	Pin Code	Indian Addresses: The Pin-code will be validated against metadata maintained by FIU and will be available as dropdown.	No
		Non-Indian Addresses: The Pin-code will be a free text field.	
		Bulk files:	
		Separate fields are provisioned for Indian and Non-Indian addresses.	
		State as part of Registered Address of Entity	
		Please Note:	
		Portal:	
12.	State	Indian Addresses: The State will be validated against metadata maintained by FIU and will be available as dropdown.	No
		Non-Indian Addresses: The State will be a free text field.	
		Bulk files:	
	I		



#	Column Name	Description	Mandatory
		Separate fields are provisioned for Indian and Non-Indian addresses.	
		District as part of Registered Address of Entity	
		Please Note:	
		Portal:	
13.	District	Indian Addresses: The district will be validated against metadata maintained by FIU and will be available as dropdown.	No
		Non-Indian Addresses: The district will be a free text field.	
		Bulk files:	
		Separate fields are provisioned for Indian and Non-Indian addresses.	
		City / Village / Town as part of Registered Address of Entity	
		Please Note:	
		Portal:	
14.	City / Village / Town	Indian Addresses: The City / Village / Town will be validated against metadata maintained by FIU and will be available as dropdown.	No
		Non-Indian Addresses: The City / Village / Town will be a free text field	
		Bulk files:	
		Separate fields are provisioned for Indian and Non-Indian addresses.	
15.	Secondary Address Line1	Address Line1 as part of Secondary Address of Entity	No
16.	Locality	Locality as part of Secondary Address of Entity	No
17.	Country	Country as part of Secondary Address of Entity	No



	Description	Mandatory	
	Pin Code as part of Secondary Address of Entity <u>Please Note:</u>		
Pin Code	Indian Addresses: The Pin-code will be validated against metadata maintained by FIU and will be available as dropdown.	No	
	be a free text field.		
	Bulk files: Separate fields are provisioned for Indian and Non-Indian addresses.		
	State as part of Secondary Address of Entity		
	Please Note:		
State	Portal:		
	Indian Addresses: The State will be validated against metadata maintained by FIU and will be available as dropdown.	No	
	Non-Indian Addresses: The State will be a free text field.		
	Bulk files:		
	Separate fields are provisioned for Indian and Non-Indian addresses.		
	District as part of Seco Entity	District as part of Secondary Address of Entity	
	Please Note:		
District	Portal:	No	
	Indian Addresses: The district will be validated against metadata maintained by FIU and will be available as dropdown.		
	State	of EntityPlease Note:Portal:Indian Addresses: The Pin-code will be validated against metadata maintained by FIU and will be available as dropdown.Non-Indian Addresses: The Pin-code will be a free text field.Bulk files:Separate fields are provisioned for Indian and Non-Indian addresses.Piease Note:Please Note:Portal:Indian Addresses: The State will be validated against metadata maintained by FIU and will be available as dropdown.State as part of Secondary Address of EntityPiease Note:Portal:Indian Addresses: The State will be validated against metadata maintained by FIU and will be available as dropdown.StateState fields are provisioned for Indian and Non-Indian addresses.StateState fields are provisioned for Indian and Non-Indian addresses.StateDistrict as part of Secondary Address of EntityPiease Note:Portal:Itidian Addresses: The district will be validated against metadata maintained by FIU and will be available as dropdown.District as part of Secondary Address of EntityDistrict as part of Secondary Address of EntityPiral:Itidian Addresses: The district will be validated against metadata maintained by FIU and will be available as	



#	Column Name	Description	Mandatory
		Non-Indian Addresses: The district will be a free text field.	
		Bulk files:	
		Separate fields are provisioned for Indian and Non-Indian addresses.	
		City / Village / Town as part of Entity Address	
		Please Note:	
		Portal:	
21.	City / Village / Town	Indian Addresses: The City / Village / Town will be validated against metadata maintained by FIU and will be available as dropdown.	No
		<b>Non-Indian Addresses:</b> The City / Village / Town will be a free text field	
		Bulk files:	
		Separate fields are provisioned for Indian and Non-Indian addresses.	
22.	Mobile Number	Mobile number of the account holder (Option available to add multiple values)	No

### 2.8.2 Transaction Formats

# 2.8.2.1 UPI Payment (TS3)

This transaction profile will be filled in the scenario the RE wishes to report a UPI payment

#	Column Name	Description	Mandatory
1.	Relationship Flag	Flag Indicating the position of the customer in the reported transaction (Sender/Receiver)	Yes
2.	Transaction Date	Date of the transaction	Yes
3.	Transaction Time	Time of the transaction	No

#### Table 91: UPI Payment (TS3)



#	Column Name	Description	Mandatory
4.	Transaction ID	Unique Transaction ID	Yes
5.	Sender Name	Name of the entity sending the reported funds	No
6.	Beneficiary Name	Name of the entity receiving the reported funds	No
7.	Sender VPA	Unique VPA of the sender of the reported funds. Non-mandatory in case of incoming transactions	Yes, for Outgoing / Sender
8.	Declaration stating Sender VPA is not available	Declaration stating Sender VPA is not available	Yes, for Incoming / Receiver
9.	Sender Account number	Account Number of the sender of the reported funds	No
10.	Sender IFSC	Account IFSC Code of the sender of the reported funds	No
11.	Sender Mobile Number	Mobile number of the sender of the reported funds	No
12.	Beneficiary VPA	Unique VPA of the beneficiary of the reported funds	One of the two, Either Beneficiary Account Number or Beneficiary VPA is mandatory
13.	Beneficiary Account number	Account Number of the receiver of the reported funds	One of the two, Either Beneficiary Account Number or Beneficiary VPA is mandatory
14.	Beneficiary IFSC	Account IFSC code of the receiver of the reported funds	No
15.	Beneficiary Account branch code	Branch Code of the Account Number of the receiver of the reported funds	No
16.	Beneficiary Mobile Number	Mobile number of the beneficiary of the reported funds	No
17.	Transaction Type	Whether transaction was a debit or a credit transaction	Debit / Credit



#	Column Name	Description	Mandatory
			Automatically populated based on Relationship Flag. Debit for Relationship Flag = Sender and Credit for Relationship Flag = Receiver
18.	Transaction Amount	Amount of the transaction	Yes
19.	Narration	Purpose of the transaction	No
20.	Merchant Category Code	Merchant Category Code	No
21.	Beneficiary Account Type	Beneficiary Account Type (Consumer Account/Merchant Account/Pool Account/Virtual Account)	No

## 2.8.2.2 Wallet Payment (TS6)

This transaction profile will be filled in the scenario the RE wishes to report a Wallet payment

### Table 92: Wallet Payment (TS6)

#	Column Name	Description	Mandatory
1.	Transaction Date	Date of the transaction	Yes
2.	Transaction Time	Time of the transaction	No
3.	Transaction ID	Unique Transaction ID	Yes
4.	Sender Name	Name of the entity sending the reported funds	Yes
5.	Sender Mobile Number	Mobile number of the entity sending the reported funds	Yes
6.	Beneficiary Name	Name of the entity receiving the reported funds	Yes
7.	Beneficiary Mobile Number	Mobile number of the entity receiving the reported funds	Yes
8.	Transaction Amount	Amount of the transaction	Yes



#	Column Name	Description	Mandatory
9.	Narration	Purpose of the transaction	Yes

## 2.8.2.3 Cross Border Wire Transfer (CB1)

This transaction profile will be filled in the scenario a RE wishes to report a cross-border wire transfer.

#	Column Name	Description	Mandatory
1.	Transaction Date	Date of the transaction	Yes
2.	Transaction Time	Time of the transaction	No
3.	Transaction ID	Unique Transaction ID	Yes
4.	Amount in Transaction Currency	Amount of the transaction in Foreign Currency	Yes
5.	Transaction currency	Foreign Currency Code	Yes
6.	Amount in INR	Amount of the transaction in Indian Rupee	Yes
7.	Sender Name	Name of the entity sending the reported funds	Yes
8.	Sender Account Number	Account number of the entity sending the reported funds	Yes, if the Sender Identifier Type is Account Number
9.	Sender Identifier Number	ID number of the entity sending the reported funds	Yes, if the Sender Identifier Type is Other ID
10.	Sender Identifier Type	Identity Type of the Sender (Account number/ Address / PAN / Passport/ Others)	Yes
11.	Sender's Other Identifier Type	If Sender Identifier Type is 'Others', provide the description of the identifier type	Yes, if the Sender Identifier Type is 'Others'
12.	Beneficiary Name	Name of the entity receiving the reported funds	Yes

### Table 93: Cross Border Wire transfer (CB1)



#	Column Name	Description	Mandatory
13.	Beneficiary Account Number	Account number of the entity receiving the reported funds	Yes (Threshold)
14.	Beneficiary Identifier Type	Identity Type of the Beneficiary (Account number/ Address / PAN / Passport/Others)	Yes
15.	Beneficiary's Other Identifier Type	If Beneficiary Identifier Type is 'Others', provide the description of the identifier type	Yes, if the Beneficiary Identifier Type is 'Others'
16.	Beneficiary Identifier Number	ID number of the entity sending the reported funds	Yes, if the Beneficiary Identifier Type is PAN or Passport
17.	Sender Address 1	Sender Address 1 as part of address of the entity sending the reported funds.	Yes, if the Sender Identifier Type is Address
18.	Sender Address Locality	Sender Address Locality as part of address of the entity sending the reported funds	Yes, if the Sender Identifier Type is Address
19.	Sender Address Country	Sender Address Country as part of address of the entity sending the reported funds	Yes, if the Sender Identifier Type is Address
		Sender Address Pin Code as part of address of the entity sending the reported funds.	
		Please Note: Portal:	
20.	Sender Address Pin Code	Indian Addresses: The Pin-code will be validated against metadata maintained by FIU and will be available as dropdown.	Yes, if the Sender Identifier Type is Address
		Non-Indian Addresses: The Pin-code will be a free text field and mandatory field will become non-mandatory.	
		Bulk files:	



#	Column Name	Description	Mandatory
		Separate fields are provisioned for Indian and Non-Indian addresses.	
		Sender Address State as part of address of the entity sending the reported funds.	
		Portal:	
21.	Sender Address State	Indian Addresses: The State will be validated against metadata maintained by FIU and will be available as dropdown.	Yes, if the Sender Identifier Type
		Non-Indian Addresses: The State will be a free text field and mandatory field will become non-mandatory.	is Address
		Bulk files:	
		Separate fields are provisioned for Indian and Non-Indian addresses.	
	Sender Address District	Sender Address District as part of address of the entity sending the reported funds.	
		Please Note:	
		Portal:	
22.		Indian Addresses: The district will be validated against metadata maintained by FIU and will be available as dropdown.	Yes, if the Sender Identifier Type
		Non-Indian Addresses: The district will be a free text field and mandatory field will become non-mandatory.	is Address
		Bulk files:	
		Separate fields are provisioned for Indian and Non-Indian addresses.	
	Sender Address City	Sender Address City / Village / Town as part of address of the entity sending the reported funds.	Yes, if the Sender
23.	/ Village / Town	Please Note:	Identifier Type
		Portal:	is Address



#	Column Name	Description	Mandatory
		Indian Addresses: The City / Village / Town will be validated against metadata maintained by FIU and will be available as dropdown.	
		<b>Non-Indian Addresses:</b> The City / Village / Town will be a free text field and mandatory field will become non-mandatory.	
		Bulk files:	
		Separate fields are provisioned for Indian and Non-Indian addresses.	
24.	Beneficiary Address 1	Beneficiary Address 1 as part of address of the entity receiving the reported funds.	Yes, if the Beneficiary Identifier Type is Address
25.	Beneficiary Address Locality	Beneficiary Address Locality as part of address of the entity receiving the reported funds	Yes, if the Beneficiary Identifier Type is Address
26.	Beneficiary Address Country	Beneficiary Address Country as part of address of the entity receiving the reported funds	Yes, if the Beneficiary Identifier Type is Address
		Beneficiary Address Pin Code as part of address of the entity receiving the reported funds.	
		Please Note:	
		Portal:	
27.	Beneficiary Address Pin Code	Indian Addresses: The Pin-code will be validated against metadata maintained by FIU and will be available as dropdown.	Yes, if the Beneficiary Identifier Type
		Non-Indian Addresses: The Pin-code will be a free text field and mandatory field will become non-mandatory.	is Address
		Bulk files:	
		Separate fields are provisioned for Indian and Non-Indian addresses.	
28.	Beneficiary Address State	Beneficiary Address State as part of address of the entity receiving the reported funds.	Yes, if the Beneficiary



#	Column Name	Description	Mandatory
		Please Note:	Identifier Type is Address
		Portal:	is Address
		Indian Addresses: The State will be validated against metadata maintained by FIU and will be available as dropdown.	
		Non-Indian Addresses: The State will be a free text field and mandatory field will become non- mandatory.	
		Bulk files:	
		Separate fields are provisioned for Indian and Non-Indian addresses.	
		Beneficiary Address District as part of address of the entity receiving the reported funds.	
		Please Note:	
	Beneficiary Address District	Portal:	
29.		Indian Addresses: The district will be validated against metadata maintained by FIU and will be available as dropdown.	Yes, if the Beneficiary Identifier Type
		Non-Indian Addresses: The district will be a free text field and mandatory field will become non-mandatory.	is Address
		Bulk files:	
		Separate fields are provisioned for Indian and Non-Indian addresses.	
		Beneficiary Address City / Village / Town as part of address of the entity receiving the reported funds.	
		Please Note:	
		Portal:	Yes, if the
30.	Beneficiary Address City / Village / Town	Indian Addresses: The City / Village / Town will be validated against metadata maintained by FIU and will be available as dropdown.	Beneficiary Identifier Type is Address
		<b>Non-Indian Addresses</b> : The City / Village / Town will be a free text field and mandatory field will become non-mandatory.	



#	Column Name	Description	Mandatory
		Bulk files: Separate fields are provisioned for Indian and Non-Indian addresses.	
31.	OBO Name	Name of any involved third parties on behalf of whom the transfer is conducted. In CB1 bulk upload template, the field name in column header is 'Name'	No
32.	Address Line 1	Address Line1 as part of Address of any involved OBO parties	No
33.	Country	Locality as part of Address of any involved OBO parties	No
34.	PIN Code	Country as part of Address of any involved OBO parties	No
35.	Locality	<ul> <li>Pin Code as part of Address of any involved OBO parties</li> <li>Please Note:</li> <li>Portal:</li> <li>Indian Addresses: The Pin-code will be validated against metadata maintained by FIU and will be available as dropdown.</li> <li>Non-Indian Addresses: The Pin-code will be a free text field.</li> <li>Bulk files:</li> <li>Separate fields are provisioned for Indian and Non-Indian addresses.</li> </ul>	No
36.	State	State as part of Address of any involved OBO parties Please Note: Portal: Indian Addresses: The State will be validated against metadata maintained by FIU and will be available as dropdown.	No



#	Column Name	Description	Mandatory
		<b>Non-Indian Addresses</b> : The State will be a free text field and mandatory field will become non-mandatory.	
		Bulk files:	
		Separate fields are provisioned for Indian and Non-Indian addresses.	
		District as part of Address of any involved OBO parties	
		Please Note:	
		Portal:	
37.	District	Indian Addresses: The district will be validated against metadata maintained by FIU and will be available as dropdown.	No
		Non-Indian Addresses: The district will be a free text field and mandatory field will become non-mandatory.	
		Bulk files:	
		Separate fields are provisioned for Indian and Non-Indian addresses.	
		City / Village / Town as part of Address of any involved OBO parties	
		Please Note:	
		Portal:	
38.	City / Village / Town	Indian Addresses: The City / Village / Town will be validated against metadata maintained by FIU and will be available as dropdown.	No
		<b>Non-Indian Addresses:</b> The City / Village / Town will be a free text field and mandatory field will become non-mandatory.	
		Bulk files:	
		Separate fields are provisioned for Indian and Non-Indian addresses.	
39.	OBO ID	ID of any involved OBO parties.	No



#	Column Name	Description	Mandatory
		In CB1 bulk upload template, the field name in column header is 'ID'	
40.	Sender Bank BIC	BIC of the sender bank	BIC or Bank Name to be provided mandatorily for Sender bank
41.	Sender Bank Name	Name of the sender bank	BIC or Bank Name to be provided mandatorily for Sender bank
42.	Beneficiary Bank BIC	BIC of the beneficiary bank	BIC or Bank Name to be provided mandatorily for Beneficiary bank
43.	Beneficiary Bank Name	Name of the beneficiary bank	BIC or Bank Name to be provided mandatorily for Beneficiary bank
44.	Sender Correspondent Bank BIC	BIC of the sender correspondent bank, if applicable	No
45.	Sender Correspondent Bank Name	Name of the sender correspondent bank, if applicable	No
46.	Beneficiary Correspondent Bank BIC	BIC of the beneficiary correspondent bank, if applicable	No
47.	Beneficiary Correspondent Bank Name	Name of the beneficiary correspondent bank, if applicable	No



#	Column Name	Description	Mandatory
48.	Third Reimbursement Institute Bank BIC	BIC of the third reimbursement institute bank, if applicable	No
49.	Third Reimbursement Institute Bank Name	Name of the third reimbursement institute bank, if applicable	No
50.	Intermediary Institute Bank BIC	BIC of the intermediary institute bank, if applicable	No
51.	Intermediary Institute Bank Name	Name of the intermediary institute bank, if applicable	No
52.	Transaction origin Country	Country of origin of the reported transaction	Yes
53.	Transaction Destination Country	Destination country of the reported transaction	Yes
54.	Transaction institution	Name of the Financial institution conducting the reported transaction	Yes
55.	Purpose Code (RBI Code) *	Code depicting the purpose of the reported transaction	Yes
56.	Swift Message Code	Code of the SWIFT message (MT103, MT202, MT202 COV etc.)	No
57.	Swift Message Text	Text of the SWIFT message	No

## 2.8.2.4 General Transaction Format (GT1)

This format will be used in scenarios where the above-mentioned reporting formats do not apply.

_ / /	- /		_	(
Table 94: (	General	Transaction	Format	(GT1)

#	Column Name	Description	Mandatory
1.	Relationship Flag	Flag indicating the relationship that the entity in the report maintains with the RE(Customer/Non-Customer)	Yes
2.	Transaction Date	Date of the transaction	Yes
3.	Transaction Time	Time of the transaction	No
4.	Transaction ID	Unique Transaction ID	Yes



#	Column Name	Description	Mandatory
5.	Sender Name	Name of the entity sending the reported funds (Not Available Flag)	Yes (Threshold)
6.	Sender Account Number	Account number of the entity sending the reported funds (Not Available Flag)	Yes (Threshold)
7.	Sender Mobile Number	Mobile number of the sender of the reported funds	Yes (Threshold)
8.	Sender IFSC	IFSC Code/ branch ID of the sender of the reported funds (Not Available Flag)	Yes (Threshold)
9.	Beneficiary Name	Name of the entity receiving the reported funds (Not Available Flag)	Yes (Threshold)
10.	Beneficiary Mobile Number	Mobile number of the beneficiary of the reported funds	Yes (Threshold)
11.	Beneficiary Account Number	Account number of the entity receiving the reported funds (Not Available Flag)	Yes (Threshold)
12.	Beneficiary IFSC	IFSC code/ Branch ID of the receiver of the reported funds (Not Available Flag)	Yes (Threshold)
13.	Instrument Type	What instrument/ channel was used to conduct the transaction (Cash / Cheque / DD / POS / Card/Internet Banking/Internal Transfer/Clearing Houser/E-Commerce)	Yes
14.	Instrument ID Number	ID of the instrument used to conduct the reported transaction	Yes, if the instrument type is / Cheque / DD / POS / Card
15.	Instrument IssuerName of the Institute which issued the InstrumInstitute Nameused to conduct the reported transaction		No
16.	Purpose of Transaction	Purpose of the transaction	No
17.	Amount (INR)     Amount of the transaction in Indian Rupee		Yes
18.	Amount (FC)	Amount of the transaction in FC (if applicable)	No
19.	FC Code	FC Code (if applicable)	No
20.	Transaction Type	Indicates if the transaction is credit or debit.	No
			I



### 2.8.3 Grounds of Suspicion (GS1)

Initial Display will show the KYC Profile. All but the last field will be Auto Populated by the system and will be non-editable in the GoS format.


#	Column Name	Description	Mandatory
1.	Name	Name of the entity to be reported	Auto Populated
2.	Address		Auto Populated
3.	PAN (mandatory) PAN to be provided or bank to attest 'not available'	PAN of the entity to be reported.	Auto Populated
4.	Unique ID (CKYC/GSTN/CIN)		Auto Populated
5.	Risk		Auto Populated
6.	Profession/ LOB		Auto Populated
7.	Income (per year)		Auto Populated
8.	Role (Main / associate)	If there are multiple entities mentioned in the STR the PO would identify the main person and the associated persons	To be filled by PO

Table 95: Grounds of Suspicion - KYC (GS1)

The second part will display the transactions which were reported. These transactions will be Auto Populated by the system and will be non-editable in the GoS format.

Table 96:	Grounds	of Suspicion - T	ransactions	(GS1)

Type of Transaction	Debit	Credit	Total Transaction Count	Amount (in INR)
Cash				
Card				
IMPS				
UPI				



Type of Transaction	Debit	Credit	Total Transaction Count	Amount (in INR)
NEFT/RTGS				
CBWT				
General Transaction				

The third part will display the Account Details of all reported accounts in the following format. These fields will be Auto Populated by the system and will be non-editable in the GoS format.

Table	97: Grounds of Suspicion - Account Details (GS1	!)

	Field	Description	Mandatory
Account number		Reported account Number	Auto Populated
Total debit in last 12	Number of transactions	Number of Debit transactions in the 12 months preceding the first reported transaction	Auto Populated
months	Amount (in INR)	Total amount of debit transactions in the 12 months preceding the first reported transaction	Auto Populated
Total credit in last 12	Number of transactions	Number of credit transactions in the 12 months preceding the first reported transaction	Auto Populated
months	Amount (in INR)	Total amount of credit transactions in the 12 months preceding the first reported transaction	Auto Populated
Tatal assh	Number of transactions	Number of cash transactions in the 12 months preceding the first reported transaction	Auto Populated
Total cash transactions in last 12 months	Deposit Amount (in INR)	Total credit amount in the 12 months preceding the first reported transaction	Auto Populated
	Withdrawal Amount (in INR)	Total debit amount in cash in the 12 months preceding the first reported transaction	Auto Populated

RE will be required to mention the below details of the fund flow on the reported transactions

#### Table 98: Grounds of Suspicion - Fund Flow (GS1)

Field	Description	Mandatory
Source of Funds	From whom did the concerned entity receive the funds which were reported	Yes
Destination of funds	To whom did the concerned entity send the funds which were reported	Yes

### RE will then be required to add tags to the report depending on suspicions

#### Table 99: Grounds of Suspicion - Tagging (GS1)

Field	Description	Mandatory
Suspicion due to	<ul> <li>A choice will need to be made from the 4 main sources of suspicion</li> <li>Proceeds of crime</li> <li>Unusual or complex transactions</li> <li>No economic rationale or bonafide purposes</li> <li>(Suspicion of) financing of terrorism</li> </ul>	Yes
Source of alert	A choice will need to be made from the 10 main sources of STR trigger	Yes
Red Flag Indicator	A choice will need to be made from a list which will be available as a drop down based on source selected above, as per applicable RE category	Yes
Type of suspicion	A choice will need to be made from a high-level dictionary which will be provided, with an option to add a new tag with approval of FIU	Yes

RE will then respond to queries that would be system generated based on the alerts selected above. RE will also add the detailed narration and if available, attachments.

### Table 100: Grounds of Suspicion: Queries, Attachment and Narration (GS1)

Field	Description	Mandatory
Queries (One or more)	Based on the tags submitted under "Type of suspicion" by the RE, the system would prompt a set of relevant queries for the RE to answer. These queries would help the FIU understand the case better and support the respective LEA.	No



Field	Description	Mandatory
Narration	RE will be required to enter a narration, explaining the RE's point of view, explaining the reasons leading to the suspicion on the entity. This free text will be limited to 20,000 characters and will be expected to have the details of the entity, his suspicious activities and any information which might be relevant to the report	Yes
Attachments	RE will have an option to attach any documents to the report which may help the FIU or the relevant LEA in processing the report. Up to 5 attachments will be allowed to be attached, size of each not exceeding 5MB	Yes

## 2.9 Reporting Formats for Property Registrar

This transaction profile will be filled in the scenario the RE wishes to report a property transaction

## 2.9.1 Combined KYC and Transaction Profile (PT1)

Table 101: Property transaction	reporting format (PT1)
---------------------------------	------------------------

#	Column Name	Description	Mandatory
1.	Unique Transaction Record Number	Unique transaction ID	Yes
2.	Transaction Date	Date of the transaction	Yes
3.	Buyer Name	Name of the entity purchasing the property	Yes
4.	Buyer PAN	PAN of the entity purchasing the property	Yes (Threshold)
5.	Declaration (If buyer PAN is not available)	Declaration to be provided by RE if Buyer PAN is not available	Yes, If Buyer PAN is not available
6.	Buyer PEKRN	PEKRN of the entity purchasing the property	No
7.	Buyer Address	Buyer Address Line 1 of the entity purchasing the property	Yes
8.	Buyer Locality	Buyer Address Locality of the entity purchasing the property	Yes



#	Column Name	Description	Mandatory
9.	Buyer Country	Buyer Address Country of the entity purchasing the property	Yes
10.	Buyer Pin Code	Buyer Address Pin Code of the entity purchasing the property. Please Note: Portal: Indian Addresses: The Pin-code will be validated against metadata maintained by FIU and will be available as dropdown. Non-Indian Addresses: The Pin-code will be a free text field and mandatory field will become non- mandatory. Bulk files:	Yes
		Separate fields are provisioned for Indian and Non- Indian addresses.	
		Buyer Address State of the entity purchasing the property.	
		<u>Please Note:</u> Portal:	
11.	Buyer State	Indian Addresses: The State will be validated against metadata maintained by FIU and will be available as dropdown.	Yes
		Non-Indian Addresses: The State will be a free text field and mandatory field will become non-mandatory.	
		Bulk files:	
		Separate fields are provisioned for Indian and Non- Indian addresses.	
	Dunca District	Buyer Address District of the entity purchasing the property.	
12.	Buyer District	Please Note:	Yes
		Portal:	



#	Column Name	Description	Mandatory
		Indian Addresses: The district will be validated against metadata maintained by FIU and will be available as dropdown.	
		Non-Indian Addresses: The district will be a free text field and mandatory field will become non-mandatory.	
		Bulk files:	
		Separate fields are provisioned for Indian and Non- Indian addresses.	
		Buyer Address City / Village / Town of the entity purchasing the property.	
		Please Note:	
		Portal:	
13.	Buyer City / Village / Town	Indian Addresses: The City / Village / Town will be validated against metadata maintained by FIU and will be available as dropdown.	Yes
	5,	<b>Non-Indian Addresses:</b> The City / Village / Town will be a free text field and mandatory field will become non-mandatory.	
		Bulk files:	
		Separate fields are provisioned for Indian and Non- Indian addresses.	
14.	Buyer Entity Type	Entity Type of the buyer	Yes
15.	Seller Name	Name of the entity selling the property	Yes
16.	Seller PAN	PAN of the entity selling the property	Yes (Threshold)
17.	Declaration (If Seller PAN is not available)	Declaration to be provided by RE if Seller PAN is not available	Yes, If Seller PAN is not available
18.	Seller PEKRN	PEKRN of the entity selling the property	No
19.	Seller Address Line1	Seller Address 1 of the entity selling the property	Yes
20.	Seller Address Locality	Seller Address Locality of the entity selling the property	Yes



#	Column Name	Description	Mandatory
21.	Seller Address Country	Seller Address Country of the entity selling the property	Yes
22.	Seller Address Pin Code	Seller Address Pin Code of the entity selling the property. Please Note: Portal: Indian Addresses: The Pin-code will be validated against metadata maintained by FIU and will be available as dropdown. Non-Indian Addresses: The Pin-code will be a free text field and mandatory field will become non- mandatory. Bulk files: Separate fields are provisioned for Indian and Non- Indian addresses.	Yes
23.	Seller Address State	Seller Address State of the entity selling the property.Please Note:Portal:Indian Addresses: The State will be validated against metadata maintained by FIU and will be available as dropdown.Non-Indian Addresses: The State will be a free text field and mandatory field will become non- mandatory.Bulk files:Separate fields are provisioned for Indian and Non- Indian addresses.	Yes
24.	Seller Address District	Seller Address District of the entity selling the property. <u>Please Note:</u> Portal:	Yes



#	Column Name	Description	Mandatory
		Indian Addresses: The district will be validated against metadata maintained by FIU and will be available as dropdown.	
		Non-Indian Addresses: The district will be a free text field and mandatory field will become non-mandatory.	
		Bulk files:	
		Separate fields are provisioned for Indian and Non- Indian addresses.	
		Seller Address City / Village / Town of the entity selling the property.	
		Please Note:	
		Portal:	
25.	Seller City / Village / Town	Indian Addresses: The City / Village / Town will be validated against metadata maintained by FIU and will be available as dropdown.	Yes
		<b>Non-Indian Addresses:</b> The City / Village / Town will be a free text field and mandatory field will become non-mandatory.	
		Bulk files:	
		Separate fields are provisioned for Indian and Non- Indian addresses.	
26.	Seller Entity Type	Entity Type of the seller	Yes
27.	Property Registration ID	Unique property ID	No
28.	Property Address Line1	Property Address 1 of the property being sold	Yes
29.	Property Address Locality	Property Address Locality of the property being sold	Yes
30.	Property Address Country	Property Address Country of the property being sold	Yes
31.	Property Address Pin Code	Property Address Pin Code of the property being sold. Please Note:	Yes



#	Column Name	Description	Mandatory
		<ul> <li>Portal:</li> <li>Indian Addresses: The Pin-code will be validated against metadata maintained by FIU and will be available as dropdown.</li> <li>Non-Indian Addresses: The Pin-code will be a free text field and mandatory field will become nonmandatory.</li> <li>Bulk files:</li> <li>Separate fields are provisioned for Indian and Non-</li> </ul>	
32.	Property Address State	Indian addresses. Property Address State of the property being sold. Please Note: Portal: Indian Addresses: The State will be validated against metadata maintained by FIU and will be available as dropdown. Non-Indian Addresses: The State will be a free text field and mandatory field will become non- mandatory. Bulk files: Separate fields are provisioned for Indian and Non- Indian addresses.	Yes
33.	Property Address District	<ul> <li>Property Address District of the property being sold.</li> <li><u>Please Note:</u></li> <li>Portal:</li> <li>Indian Addresses: The district will be validated against metadata maintained by FIU and will be available as dropdown.</li> <li>Non-Indian Addresses: The district will be a free text field and mandatory field will become nonmandatory.</li> <li>Bulk files:</li> </ul>	Yes



#	Column Name	Description	Mandatory
		Separate fields are provisioned for Indian and Non- Indian addresses.	
	Property Address	Property Address City / Village / Town of the property being sold. <u>Please Note:</u> Portal: Indian Addresses: The City / Village / Town will be validated against metadata maintained by FIU and	
34.	City / Village / Town	will be available as dropdown. Non-Indian Addresses: The City / Village / Town will be a free text field and mandatory field will become non-mandatory.	Yes
		Bulk files: Separate fields are provisioned for Indian and Non- Indian addresses.	
35.	Mode of Transaction	What instrument/channel was used to conduct the transaction	No
36.	Transaction Amount	Amount of the transaction	Yes
37.	Transaction Address Line1	Transaction Address Line 1 of the of the office/branch where transaction took place	Yes
38.	Transaction Address Locality	Transaction Address Locality of the of the office/branch where transaction took place	Yes
39.	Transaction Address Country	Transaction Address Country of the of the office/branch where transaction took place	Yes
		Transaction Address Pin Code of the of the office/branch where transaction took place.	
40.	Transaction Address Pin Code	Portal: Indian Addresses: The Pin-code will be validated against metadata maintained by FIU and will be available as dropdown.	Yes



#	Column Name	Description	Mandatory
		Non-Indian Addresses: The Pin-code will be a free text field and mandatory field will become non-mandatory.	
		Bulk files:	
		Separate fields are provisioned for Indian and Non- Indian addresses.	
		Transaction Address State of the of the office/branch where transaction took place.	
		Please Note:	
		Portal:	
41.	Transaction Address State	Indian Addresses: The State will be validated against metadata maintained by FIU and will be available as dropdown.	Yes
		Non-Indian Addresses: The State will be a free text field and mandatory field will become non-mandatory.	
		Bulk files:	
		Separate fields are provisioned for Indian and Non- Indian addresses.	
		Transaction Address District of the of the office/branch where transaction took place.	
		Please Note:	
		Portal:	
42.	Transaction Address District	<b>Indian Addresses:</b> The district will be validated against metadata maintained by FIU and will be available as dropdown.	Yes
		Non-Indian Addresses: The district will be a free text field and mandatory field will become non-mandatory.	
		Bulk files:	
		Separate fields are provisioned for Indian and Non- Indian addresses.	



#	Column Name	Description	Mandatory
43.	Transaction Address City / Village / Town	<ul> <li>Transaction Address City / Village / Town of the of the office/branch where transaction took place.</li> <li><u>Please Note:</u></li> <li>Portal:</li> <li>Indian Addresses: The City / Village / Town will be validated against metadata maintained by FIU and will be available as dropdown.</li> <li>Non-Indian Addresses: The City / Village / Town will be a free text field and mandatory field will become non-mandatory.</li> <li>Bulk files:</li> <li>Separate fields are provisioned for Indian and Non-Indian addresses.</li> </ul>	Yes

## 2.10 Reporting Format for Money Transfer Services

This format will be used by MTSS to report CTR and suspicious transactions

### 2.10.1 Combined KYC and Transaction profile (MT1)

#### Table 102: MTSS reporting formats (MT1)

#	Column Name	Description	Mandatory
1.	UCIC	Customer ID to be provided if available	No
2.	Sender Name	Name of the entity sending the reported funds	Yes
3.	Sender Address Line1	Sender Address 1 of the entity sending the reported funds	Yes (Threshold)
4.	Sender Locality	Sender Address Locality of the entity sending the reported funds	Yes (Threshold)
5.	Sender Pin Code	Sender Address Pin Code of the entity sending the reported funds. <u>Please Note:</u> Portal:	Yes (Threshold)



#	Column Name	Description	Mandatory
		Indian Addresses: The Pin-code will be validated against metadata maintained by FIU and will be available as dropdown.	
		Non-Indian Addresses: The Pin-code will be a free text field and mandatory field will become non-mandatory.	
		Bulk files:	
		Separate fields are provisioned for Indian and Non-Indian addresses.	
6.	Sender State	Sender Address State of the entity sending the reported funds.	
		Please Note:	
		Portal:	
		Indian Addresses: The State will be validated against metadata maintained by FIU and will be available as dropdown.	Yes (Threshold)
		Non-Indian Addresses: The State will be a free text field and mandatory field will become non-mandatory.	
		Bulk files:	
		Separate fields are provisioned for Indian and Non-Indian addresses.	
	Sender District	Sender Address District of the entity sending the reported funds.	
		Please Note:	
7.		Portal:	
		Indian Addresses: The district will be validated against metadata maintained by FIU and will be available as dropdown.	Yes (Threshold)
		Non-Indian Addresses: The district will be a free text field and mandatory field will become non-mandatory.	



#	Column Name	Description	Mandatory
		Bulk files: Separate fields are provisioned for Indian and Non-Indian addresses.	
8.		Sender Address City / Village / Town of the entity sending the reported funds.	
	Sender City / Village / Town	Please Note:	Yes (Threshold)
		Portal:	
		Indian Addresses: The City / Village / Town will be validated against metadata maintained by FIU and will be available as dropdown.	
		Non-Indian Addresses: The City / Village / Town will be a free text field and mandatory field will become non- mandatory.	
		Bulk files:	
		Separate fields are provisioned for Indian and Non-Indian addresses.	
9.	Sender Country	Country of the sender of reported funds	Yes (Threshold)
10.	Sender Mobile Number	Mobile number of the sender of the reported funds	Yes (Threshold)
11.	Beneficiary Name	Name of the entity receiving the reported funds	Yes
12.	Beneficiary Address 1	Beneficiary Address 1 as part of address of the entity receiving the reported funds.	Yes (Threshold)
13.	Beneficiary Address Locality	Beneficiary Address Locality as part of address of the entity receiving the reported funds	Yes (Threshold)
14.	Beneficiary Address Pin Code	Beneficiary Address Pin Code as part of address of the entity receiving the reported funds. Please Note:	Yes (Threshold)



#	Column Name	Description	Mandatory
		Portal: Indian Addresses: The Pin-code will be validated against metadata maintained by FIU and will be available as dropdown.	
		Non-Indian Addresses: The Pin-code will be a free text field and mandatory field will become non-mandatory.	
		Bulk files:	
		Separate fields are provisioned for Indian and Non-Indian addresses.	
	Beneficiary Address State	Beneficiary Address State as part of address of the entity receiving the reported funds.	
		Please Note:	
		Portal:	
15.		Indian Addresses: The State will be validated against metadata maintained by FIU and will be available as dropdown.	Yes (Threshold)
		Non-Indian Addresses: The State will be a free text field and mandatory field will become non-mandatory.	
		Bulk files:	
		Separate fields are provisioned for Indian and Non-Indian addresses.	
16.	Beneficiary Address District	Beneficiary Address District as part of address of the entity receiving the reported funds.	
		Please Note:	
		Portal:	Yes (Threshold)
		Indian Addresses: The district will be validated against metadata maintained by FIU and will be available as dropdown.	



#	Column Name	Description	Mandatory
		Non-Indian Addresses: The district will be a free text field and mandatory field will become non-mandatory.	
		Bulk files: Separate fields are provisioned for Indian and Non-Indian addresses.	
		Beneficiary Address City / Village / Town as part of address of the entity receiving the reported funds.	
		Please Note:	
		Portal:	
17.	Beneficiary Address City / Village / Town	Indian Addresses: The City / Village / Town will be validated against metadata maintained by FIU and will be available as dropdown.	Yes (Threshold)
		Non-Indian Addresses: The City / Village / Town will be a free text field and mandatory field will become non- mandatory.	
		Bulk files:	
		Separate fields are provisioned for Indian and Non-Indian addresses.	
18.	Beneficiary ID Type	ID used by the beneficiary of the reported funds	Yes (Threshold)
19.	Beneficiary ID Number	ID Number of the beneficiary of the reported funds	Yes (Threshold)
20.	Identity verified using Aadhaar ID	Identity verified using Aadhaar ID Flag	No
21.	Beneficiary Country	Country of the beneficiary of reported funds	No
22.	Beneficiary Mobile Number	Mobile number of the beneficiary of the reported funds	Yes (Threshold)
23.	Money Transfer Control Number	Unique Transaction ID	Yes



#	Column Name	Description	Mandatory
24.	Transaction Date	Date of the transaction	Yes
25.	Transaction Time	Time of the transaction	No
26.	Amount in Transaction Currency	Amount of the transaction	Yes
27.	Transaction currency Code	Foreign Currency Code	Yes
28.	Amount in INR	Amount of the transaction	Yes
29.	Sender Agent ID	Agent ID of the sender	Yes
30.	Sender Agent Country	Country of the sender's Agent	No
31.	Sender Agent Address Line1	Sender Address 1 of the Sender's Agent	Yes (Threshold)
32.	Sender Agent Locality	Sender Address Locality of the Sender's Agent	Yes (Threshold)
33.	Sender Agent Pin Code	Sender Address Pin Code of the Sender's Agent. Please Note: Portal: Indian Addresses: The Pin-code will be validated against metadata maintained by FIU and will be available as dropdown. Non-Indian Addresses: The Pin-code will be a free text field and mandatory field will become non-mandatory. Bulk files: Separate fields are provisioned for Indian and Non-Indian addresses.	Yes (Threshold)
34.	Sender Agent State	Sender Address State of the Sender's Agent. <u>Please Note:</u> Portal: Indian Addresses: The State will be validated against metadata	Yes (Threshold)



#	Column Name	Description	Mandatory
		maintained by FIU and will be available as dropdown. <b>Non-Indian Addresses:</b> The State will	
		be a free text field and mandatory field will become non-mandatory.	
		Bulk files:	
		Separate fields are provisioned for Indian and Non-Indian addresses.	
		Sender Address District of the Sender's Agent.	
		Please Note:	
		Portal:	
35.	Sender Agent District	Indian Addresses: The district will be validated against metadata maintained by FIU and will be available as dropdown.	Yes (Threshold)
		Non-Indian Addresses: The district will be a free text field and mandatory field will become non-mandatory.	
		Bulk files:	
		Separate fields are provisioned for Indian and Non-Indian addresses.	
		Sender Address City / Village / Town of the Sender's Agent.	
		Please Note:	
		Portal:	
36.	Sender Agent City / Village / Town	Indian Addresses: The City / Village / Town will be validated against metadata maintained by FIU and will be available as dropdown.	Yes (Threshold)
		Non-Indian Addresses: The City / Village / Town will be a free text field and mandatory field will become non- mandatory.	
		Bulk files:	



#	Column Name	Description	Mandatory
		Separate fields are provisioned for Indian and Non-Indian addresses.	
37.	Pay-out Mode	What instrument/channel was used to conduct the transaction (Cash / Cheque / DD / Card / Transfer)	Yes
38.	Pay-out Account Number	Account Number of the account the final Pay-out was made to	Yes, If Pay-Out Mode is Transfer
39.	Pay-out IFSC	Account IFSC code of the account the final Pay-out was made to	Yes, If Pay-Out Mode is Transfer
40.	Pay-out Date	Date of the Final Pay-out	Yes
41.	Pay-out Address Line1	Address Line1 as part of the final pay- out Address	Yes
42.	Pay-out Locality	Locality as part of the final pay-out Address	Yes
43.	Pay-out Country	Country as part of the final pay-out Address	Yes
44.	Pay-out Pin Code	<ul> <li>Pin Code of the final pay-out Address</li> <li>Please Note:</li> <li>Portal:</li> <li>Indian Addresses: The Pin-code will be validated against metadata maintained by FIU and will be available as dropdown.</li> <li>Non-Indian Addresses: The Pin-code will be a free text field and mandatory field will become non-mandatory.</li> <li>Bulk files:</li> <li>Separate fields are provisioned for Indian and Non-Indian addresses.</li> </ul>	Yes
45.	Pay-out State	State of the final pay-out Address <u>Please Note:</u> Portal: Indian Addresses: The State will be validated against metadata	Yes



#	Column Name	Description	Mandatory
		maintained by FIU and will be available as dropdown.	
		Non-Indian Addresses: The State will be a free text field and mandatory field will become non-mandatory.	
		Bulk files:	
		Separate fields are provisioned for Indian and Non-Indian addresses.	
		District of the final pay-out Address	
		Please Note:	
		Portal:	
46.	Pay-out District	Indian Addresses: The district will be validated against metadata maintained by FIU and will be available as dropdown.	Yes
		Non-Indian Addresses: The district will be a free text field and mandatory field will become non-mandatory.	
		Bulk files:	
		Separate fields are provisioned for Indian and Non-Indian addresses.	
		City / Village / Town of the final pay- out Address	
		Please Note:	
		Portal:	
47.	Pay-out City / Village / Town	Indian Addresses: The City / Village / Town will be validated against metadata maintained by FIU and will be available as dropdown.	Yes
		<b>Non-Indian Addresses:</b> The City / Village / Town will be a free text field and mandatory field will become non- mandatory.	
		Bulk files:	



#	Column Name	Description	Mandatory
		Separate fields are provisioned for Indian and Non-Indian addresses.	
48.	Payee Agent Network	Agent who made the final pay-out	Yes
49.	Payee Agent ID	ID of the Agent who made the final pay-out	Yes
50.	Payee Agent Address Line1	Address Line1 of the Agent who made the final pay-out	Yes
51.	Payee Agent Locality	Locality of the Agent who made the final pay-out	Yes
52.	Payee Agent Country	Country of the Agent who made the final pay-out	Yes
		Pin Code of the Agent who made the final pay-out	
		Please Note:	
		Portal:	
53.	Payee Agent Pin Code	Indian Addresses: The Pin-code will be validated against metadata maintained by FIU and will be available as dropdown.	Yes
		Non-Indian Addresses: The Pin-code will be a free text field and mandatory field will become non-mandatory.	
		Bulk files:	
		Separate fields are provisioned for Indian and Non-Indian addresses.	
		State of the Agent who made the final pay-out	
		Please Note:	
54.	Payee Agent State	Portal:	Yes
		Indian Addresses: The State will be validated against metadata maintained by FIU and will be available as dropdown.	



#	Column Name	Description	Mandatory
		<ul> <li>Non-Indian Addresses: The State will be a free text field and mandatory field will become non-mandatory.</li> <li>Bulk files:</li> <li>Separate fields are provisioned for</li> </ul>	
		Indian and Non-Indian addresses. District of the Agent who made the final pay-out	
55.	Payee Agent District	Please Note: Portal: Indian Addresses: The district will be validated against metadata maintained by FIU and will be available as dropdown.	Yes
		Non-Indian Addresses: The district will be a free text field and mandatory field will become non-mandatory. Bulk files:	
		Separate fields are provisioned for Indian and Non-Indian addresses.	
		City / Village / Town of the Agent who made the final pay-out	
		<u>Please Note:</u> Portal: Indian Addresses: The City / Village /	
56.	Payee Agent City / Village / Town	Town will be validated against metadata maintained by FIU and will be available as dropdown.	Yes
		Non-Indian Addresses: The City / Village / Town will be a free text field and mandatory field will become non- mandatory.	
		Bulk files: Separate fields are provisioned for Indian and Non-Indian addresses.	



#	Column Name	Description	Mandatory
57.	Transaction Purpose Code	Purpose of the transaction	Yes
58.	Transaction Purpose Code Description	Description of the purpose of the transaction	Yes

## 2.10.2 Combined KYC and Transaction Bulk Reporting Format (MT2)

This format will be used by MTSS to file bulk reports

#### Table 103: MTSS Bulk reporting Format (MT2)

#	Column Name	Description	Mandatory
1.	Money Transfer Control Number	Money Transfer Control Number	Yes
2.	Transaction Date	Date the Reported transaction was initiated	Yes
3.	Transaction Time	Time of the Reported transaction	No
4.	Pay Date	Date the transaction was paid out	Yes
5.	Amount in INR	Amount of the transaction in INR	Yes
6.	Sender Name	Name of the sender	Yes
7.	Sender Address Line 1	Sender Address Line 1 as part of Sender's Address	No
8.	Sender Locality	Sender Address Locality as part of Sender's Address	No
9.	Sender Country	Sender Address Country as part of Sender's Address	No
10.	Sender Pin Code	Sender Address Pin Code as part of Sender's Address Please Note: <b>Portal:</b> <b>Indian Addresses:</b> The Pin-code will be validated against metadata maintained by FIU and will be available as dropdown.	No



#	Column Name	Description	Mandatory
		Non-Indian Addresses: The Pin-code will be a free text field and mandatory field will become non-mandatory.	
		Bulk files:	
		Separate fields are provisioned for Indian and Non-Indian addresses.	
		Sender Address State as part of Sender's Address.	
		Please Note:	
		Portal:	
11.	Sender State	Indian Addresses: The State will be validated against metadata maintained by FIU and will be available as dropdown.	No
		Non-Indian Addresses: The State will be a free text field and mandatory field will become non-mandatory.	
		Bulk files:	
		Separate fields are provisioned for Indian and Non-Indian addresses.	
		Sender Address District as part of Sender's Address.	
		Please Note:	
		Portal:	
12.	Sender District	Indian Addresses: The district will be validated against metadata maintained by FIU and will be available as dropdown.	No
		Non-Indian Addresses: The district will be a free text field and mandatory field will become non-mandatory.	
		Bulk files:	
		Separate fields are provisioned for Indian and Non-Indian addresses.	
13.	Sender City / Village / Town	Sender Address City / Village / Town as part of Sender's Address.	No



#	Column Name	Description	Mandatory
		Please Note:	
		Portal:	
		Indian Addresses: The City / Village / Town will be validated against metadata maintained by FIU and will be available as dropdown.	
		Non-Indian Addresses: The City / Village / Town will be a free text field and mandatory field will become non-mandatory.	
		Bulk files:	
		Separate fields are provisioned for Indian and Non-Indian addresses.	
14.	Beneficiary Name	Name of the beneficiary	Yes
15.	Beneficiary Address Line 1	Beneficiary Address Line 1 as part of Beneficiary's Address	No
16.	Beneficiary Locality	Beneficiary Address Locality as part of Beneficiary's Address	No
17.	Beneficiary Country	Beneficiary Address Country as part of Beneficiary's Address	No
		Beneficiary Address Pin Code as part of Beneficiary's Address	
		Please Note:	
		Portal:	
18.	Beneficiary Pin Code	Indian Addresses: The Pin-code will be validated against metadata maintained by FIU and will be available as dropdown.	No
		Non-Indian Addresses: The Pin-code will be a free text field and mandatory field will become non-mandatory.	
		Bulk files:	
		Separate fields are provisioned for Indian and Non-Indian addresses.	
19.	Beneficiary State	Beneficiary Address State as part of Beneficiary's Address.	No



#	Column Name	Description	Mandatory
		Please Note:	
		Portal:	
		Indian Addresses: The State will be validated against metadata maintained by FIU and will be available as dropdown.	
		Non-Indian Addresses: The State will be a free text field and mandatory field will become non-mandatory.	
		Bulk files:	
		Separate fields are provisioned for Indian and Non-Indian addresses.	
		Beneficiary Address District as part of Beneficiary's Address.	
		Please Note:	
		Portal:	
20.	Beneficiary District	<b>Indian Addresses:</b> The district will be validated against metadata maintained by FIU and will be available as dropdown.	No
		<b>Non-Indian Addresses:</b> The district will be a free text field and mandatory field will become non-mandatory.	
		Bulk files:	
		Separate fields are provisioned for Indian and Non-Indian addresses.	
		Beneficiary Address City / Village / Town as part of Beneficiary's Address.	
	Beneficiary City / Village / Town	Please Note:	
21.		Portal:	
		Indian Addresses: The City / Village / Town will be validated against metadata maintained by FIU and will be available as dropdown.	No
		<b>Non-Indian Addresses:</b> The City / Village / Town will be a free text field and mandatory field will become non-mandatory.	



#	Column Name	Description	Mandatory
		Bulk files:	
		Separate fields are provisioned for Indian and Non-Indian addresses.	
22.	Beneficiary Mobile	Mobile number of the beneficiary	No
23.	Beneficiary Date of Birth	Date of birth of the beneficiary	No
24.	Beneficiary ID Type	ID used by the beneficiary	Yes
25.	Beneficiary ID Number	ID number of the ID used by the beneficiary	Yes
26.	Agent Name	Name of the pay agent	Yes
27.	Agent Code	Code Number of the pay agent	Yes
28.	Agent Address Line 1	Agent Address Line 1 as part of Agent's Address	No
29.	Agent Locality	Agent Address Locality as part of Agent's Address	No
30.	Agent Country	Agent Address Country as part of Agent's Address	No
		Agent Address Pin Code as part of Agent's Address	
		Please Note:	
		Portal:	
31.	Agent Pin Code	Indian Addresses: The Pin-code will be validated against metadata maintained by FIU and will be available as dropdown.	No
		Non-Indian Addresses: The Pin-code will be a free text field and mandatory field will become non-mandatory.	
		Bulk files:	
		Separate fields are provisioned for Indian and Non-Indian addresses.	
		Agent Address State as part of Agent's Address.	
32.	Agent State	Please Note:	No
		Portal:	



#	Column Name	Description	Mandatory
		Indian Addresses: The State will be validated against metadata maintained by FIU and will be available as dropdown.	
		Non-Indian Addresses: The State will be a free text field and mandatory field will become non-mandatory.	
		Bulk files:	
		Separate fields are provisioned for Indian and Non-Indian addresses.	
		Agent Address District as part of Agent's Address.	
		Please Note:	
		Portal:	
33.	Agent District	Indian Addresses: The district will be validated against metadata maintained by FIU and will be available as dropdown.	No
		Non-Indian Addresses: The district will be a free text field and mandatory field will become non-mandatory.	
		Bulk files:	
		Separate fields are provisioned for Indian and Non-Indian addresses.	
		Agent Address City / Village / Town as part of Agent's Address.	
		Please Note:	
		Portal:	
34.	Agent City / Village / Town	Indian Addresses: The City / Village / Town will be validated against metadata maintained by FIU and will be available as dropdown.	No
		Non-Indian Addresses: The City / Village / Town will be a free text field and mandatory field will become non-mandatory.	
		Bulk files:	



#	Column Name	Description	Mandatory
		Separate fields are provisioned for Indian and Non-Indian addresses.	

## 2.10.3 Grounds of Suspicion (GS1)

Initial Display will show the KYC Profile. All but the last field will be Auto Populated by the system and will be non-editable in the GoS format.

#	Column Name	Description	Mandatory
1.	Name	Name of the entity to be reported	Auto Populated
2.	Address		Auto Populated
3.	PAN (mandatory) PAN to be provided or bank to attest 'not available'	PAN of the entity to be reported.	Auto Populated
4.	Unique ID (CKYC/GSTN/CIN)		Auto Populated
5.	Risk		Auto Populated
6.	Profession/ LOB		Auto Populated
7.	Income (per year)		Auto Populated
8.	Role (Main / associate)	If there are multiple entities mentioned in the STR the PO would identify the main person and the associated persons	To be filled by PO

Table 104: Grounds of Suspicion - KYC (G	51)
--	-----

The second part will display the transactions which were reported. These transactions will be Auto Populated by the system and will be non-editable in the GoS format.

Type of Transaction	Debit	Credit	Total Transaction Count	Amount (in INR)
Cash				
Card				
IMPS				
UPI				
NEFT/RTGS				
CBWT				
General Transaction				

Table 105: Grounds of Suspicion - Transactions (GS1)

## RE will be required to mention the below details of the fund flow on the reported transactions

#### Table 106: Grounds of Suspicion - Fund Flow (GS1)

Field	Description	Mandatory
Source of Funds	From whom did the concerned entity receive the funds which were reported	Yes
Destination of funds	To whom did the concerned entity send the funds which were reported	Yes

## RE will then be required to add tags to the report depending on suspicions

#### Table 107: Grounds of Suspicion - Tagging (GS1)

Field	Description	Mandatory
Suspicion due to	<ul> <li>A choice will need to be made from the 4 main sources of suspicion</li> <li>Proceeds of crime</li> <li>Unusual or complex transactions</li> <li>No economic rationale or bonafide purposes</li> <li>(Suspicion of) financing of terrorism</li> </ul>	Yes
Source of alert	A choice will need to be made from the 10 main sources of STR trigger	Yes



Field	Description	Mandatory
Red Flag Indicator	A choice will need to be made from a list which will be available as a drop down based on source selected above, as per applicable RE category	Yes
Type of Suspicion	A choice will need to be made from a high-level dictionary which will be provided, with an option to add a new tag with approval of FIU	Yes

RE will then respond to queries that would be system generated based on the alerts selected above. RE will also add the detailed narration and if available, attachments.

Field	Description	Mandatory
Queries (One or more)	Based on the tags submitted under "Type of suspicion" by the RE, the system would prompt a set of relevant queries for the RE to answer. These queries would help the FIU understand the case better and support the respective LEA.	No
Narration	RE will be required to enter a narration, explaining the RE's point of view, explaining the reasons leading to the suspicion on the entity. This free text will be limited to 20,000 characters and will be expected to have the details of the entity, his suspicious activities and any information which might be relevant to the report	Yes
Attachments	RE will have an option to attach any documents to the report which may help the FIU or the relevant LEA in processing the report. Up to 5 attachments will be allowed to be attached, size of each not exceeding 5MB	Yes

# 2.11 Reporting Format for Card Service Operators

This reporting format is to be used by card service operators to report STR, CTR transactions and Bulk Data Upload:



## 2.11.1 Combined KYC and Transaction Profile (TS11)

#### Table 109: Card service operators (TS11)

#	Column Name	Description	Mandatory
1.	Transaction Date	Date of the transaction	Yes
2.	Transaction Time	Time of the transaction	No
3.	Transaction ID	Unique Transaction ID	Yes
4.	Name	Name of the Customer	No
5.	Card Number	Card number of the card used to conduct transaction	Yes
6.	Masked/Non-Masked	Whether the card number provided is complete or masked.	Yes
7.	Merchant Name	Name of the merchant through whom the reported transaction was conducted	Yes, for PoS transactions
8.	Merchant ID	ID of the merchant through whom the reported transaction was conducted	Yes, for PoS transactions
9.	Merchant PoS/ATM ID	PoS/ATM ID of the machine at which the reported transaction was conducted	No
10.	Merchant Country	Country of operation of the merchant through whom the reported transaction was conducted	No
11.	Merchant Category Code	Category code of the merchant through whom the reported transaction was conducted	No
12.	Address Line 1	Address Line1 as part of Address of the merchant through whom the reported transaction was conducted	No
13.	Locality	Locality as part of Address of the merchant through whom the reported transaction was conducted	No
14.	Country	Country as part of Address of the merchant through whom the reported transaction was conducted	No
15.	PIN Code	Pin Code as part of Address of the merchant through whom the reported transaction was conducted <b>Please Note:</b>	No



#	Column Name	Description	Mandatory	
	Portal:			
		Indian Addresses: The Pin-code will be validated against metadata maintained by FIU and will be available as dropdown.		
	Non-Indian Addresses: The Pin-code will b text field.			
		Bulk files:		
		Separate fields are provisioned for Indian and Non-Indian addresses.		
		State as part of Address of the merchant through whom the reported transaction was conducted		
		Please Note:		
		Portal:		
16.	State	Indian Addresses: The State will be validated against metadata maintained by FIU and will be available as dropdown.	No	
		Non-Indian Addresses: The State will be a free text field and mandatory field will become non-mandatory.		
		Bulk files:		
		Separate fields are provisioned for Indian and Non-Indian addresses.		
		District as part of Address of the merchant through whom the reported transaction was conducted		
		Please Note:		
		Portal:		
17.	District	Indian Addresses: The district will be validated against metadata maintained by FIU and will be available as dropdown.	No	
		Non-Indian Addresses: The district will be a free text field and mandatory field will become non-mandatory.		
		Bulk files:		
1	I			



# Column Name		Description	Mandatory	
		Separate fields are provisioned for Indian and Non-Indian addresses.		
		City / Village / Town as part of Address of the merchant through whom the reported transaction was conducted		
		Please Note:		
		Portal:		
18.	City / Village / Town	Indian Addresses: The City / Village / Town will be validated against metadata maintained by FIU and will be available as dropdown.	No	
		Non-Indian Addresses: The City / Village / Town will be a free text field and mandatory field will become non-mandatory.		
		Bulk files:		
		Separate fields are provisioned for Indian and Non-Indian addresses.		
19.	Acquiring Bank	Name of the acquiring bank	Yes	
20.	Issuing Country	The country where the card was issued	No	
21.	Issuing Bank	Name of the bank that issued the card	No	
22.	Transaction Type	Whether the transaction was a Reversal / Charge / ATM Cash Withdrawal / Cash Deposit at ATM / POS / Merchant Payment – Online / Cash repayment / Non-cash repayment / Others	Yes	
23.	Other Transaction Type	If 'Transaction type' is selected as 'Others'.	Yes, if 'Transaction type' is selected as 'Others'	
24.	Amount in FC	Amount of the transaction in Foreign Currency	No	
25.	Transaction Currency Code	Currency Code of the FC in which transaction was done.	Yes	
26.	Amount in INR	Amount of the transaction in Indian Rupee	Yes	



# 2.11.2 Grounds of Suspicion (GS1)

Initial Display will show the KYC Profile. All but the last field will be Auto Populated by the system and will be non-editable in the GoS format.

#	Column Name	Description	Mandatory
1.	Name	Name of the entity to be reported	Auto Populated
2.	Address		Auto Populated
3.	PAN (mandatory) PAN to be provided or bank to attest 'not available'	PAN of the entity to be reported.	Auto Populated
4.	Unique ID (CKYC/GSTN/CIN)		Auto Populated
5.	Risk		Auto Populated
6.	Profession/ LOB		Auto Populated
7.	Income (per year)		Auto Populated
8.	Role (Main / associate)	If there are multiple entities mentioned in the STR the PO would identify the main person and the associated persons	To be filled by PO

Table 110: Grounds of Suspicion - KYC (GS1)

The second part will display the transactions which were reported. These transactions will be Auto Populated by the system and will be non-editable in the GoS format.

Table 111: Grounds of Suspicion - Transactions (GS1)	

Type of Transaction	Debit	Credit	Total Transaction Count	Amount (in INR)
Cash				
Card				
IMPS				
UPI				

Type of Transaction	Debit	Credit	Total Transaction Count	Amount (in INR)
NEFT/RTGS				
CBWT				
General Transaction				

## RE will be required to mention the below details of the fund flow on the reported transactions

## Table 112: Grounds of Suspicion - Fund Flow (GS1)

Field	Description	Mandatory
Source of Funds	From whom did the concerned entity receive the funds which were reported	Yes
Destination of funds	To whom did the concerned entity send the funds which were reported	Yes

# RE will then be required to add tags to the report depending on suspicions

#### Table 113: Grounds of Suspicion - Tagging (GS1)

Field	Description	Mandatory
	A choice will need to be made from the 4 main sources of suspicion	
Suspicion due to	<ul> <li>Proceeds of crime</li> <li>Unusual or complex transactions</li> <li>No economic rationale or bonafide purposes</li> <li>(Suspicion of) financing of terrorism</li> </ul>	Yes
Source of alert	A choice will need to be made from the 10 main sources of STR trigger	Yes
Red Flag Indicator	A choice will need to be made from a list which will be available as a drop down based on source selected above, as per applicable RE category	Yes
Type of SuspicionA choice will need to be made from a high-level dictionary which will be provided, with an option to add a new tag with approval of FIU		Yes

RE will then respond to queries that would be system generated based on the alerts selected above. RE will also add the detailed narration and if available, attachments.

Field	Description	Mandatory
Queries (One or more)	Based on the tags submitted under "Type of suspicion" by the RE, the system would prompt a set of relevant queries for the RE to answer. These queries would help the FIU understand the case better and support the respective LEA.	No
Narration	RE will be required to enter a narration, explaining the RE's point of view, explaining the reasons leading to the suspicion on the entity. This free text will be limited to 20,000 characters and will be expected to have the details of the entity, his suspicious activities and any information which might be relevant to the report	Yes
Attachments	RE will have an option to attach any documents to the report which may help the FIU or the relevant LEA in processing the report. Up to 5 attachments will be allowed to be attached, size of each not exceeding 5MB	Yes

## 2.12 Reporting Formats for Casinos

This section covers the reporting formats for Casinos. As per the codification provided in Table 1, this will be split into multiple formats covering KYC, transaction formats and GoS (for STR reporting).

## 2.12.1 KYC Formats

This section covers the KYC formats for non-customers, to be reported by Casinos.

## 2.12.1.1 KYC Profile – Individual Non-Customers (KCS1)

This table provides the format for reporting the KYC profile of individuals who are not the customers of the RE.

#	Column Name	Description	Mandatory
1.	First Name	First name of the individual	Yes
2.	Middle Name	Middle name of the individual	No

#### Table 115: KYC profile - Individual Non-customers



#	Column Name	Description	Mandatory
3.	Last Name	Last name of the individual	No
4.	Declaration (If Last name is not available)	Declaration to be provided by RE if Last Name of the individual is not available	Yes, if Last name is not available
5.	Date of Birth	Date of Birth of the individual	No
6.	PAN	PAN of the account	No
7.	Declaration (If PAN is not available)	Declaration to be provided by RE if PAN of the individual is not available	Yes, If PAN is not available
8.	PEKRN	PAN Exempt Investor Category Number of the individual	No
			No
9.	CKYC Number	CKYC Number of the Individual	Declaration stating CKYC Number does not exist
10.	Declaration (If CKYC is not available)	Declaration to be provided by RE if CKYC Number of the individual is not available	Yes, If CKYC is not available
11.	Passport Number	Passport Number of the individual	No
12.	NREGA Card	NREGA Card number of the individual	No
13.	Voter ID	Voter ID number of the individual	No
14.	Drivers License Number	Driver's License ID of the individual	No
15.	NPR	National Population Registry of the individual	No
16.	Identity verified using Aadhaar ID	Identity verified using Aadhaar ID Flag	No
17.	DIN / DPIN	Director ID number in case the individual is a director	No
18.	Address Line1	Address Line1 as part of Individual's Address	No
19.	Locality	Locality as part of Individual's Address	No
20.	Country	Country as part of Individual's Address	No
21.	Pin Code	Pin Code as part of Individual's Address	No



#	Column Name	Description	Mandatory
		Please Note:	
		Portal:	
		Indian Addresses: The Pin-code will be validated against metadata maintained by FIU and will be available as dropdown.	
		Non-Indian Addresses: The Pin-code will be a free text field.	
		Bulk files:	
		Separate fields are provisioned for Indian and Non-Indian addresses.	
		State as part of Individual's Address	
		Please Note:	
		Portal:	
22.	State	Indian Addresses: The State will be validated against metadata maintained by FIU and will be available as dropdown.	No
		Non-Indian Addresses: The State will be a free text field and mandatory field will become non-mandatory.	
		Bulk files:	
		Separate fields are provisioned for Indian and Non-Indian addresses.	
		District as part of Individual's Address	
		Please Note:	
		Portal:	
23.	District	Indian Addresses: The district will be validated against metadata maintained by FIU and will be available as dropdown.	No
		Non-Indian Addresses: The district will be a free text field and mandatory field will become non-mandatory.	



#	Column Name	Description	Mandatory
		Bulk files: Separate fields are provisioned for Indian and Non-Indian addresses.	
		City / Village / Town as part of Individual's Address	
		Please Note:	
		Portal:	
24.	City / Village / Town	Indian Addresses: The City / Village / Town will be validated against metadata maintained by FIU and will be available as dropdown.	No
		Non-Indian Addresses: The City / Village / Town will be a free text field and mandatory field will become non- mandatory.	
		Bulk files:	
		Separate fields are provisioned for Indian and Non-Indian addresses.	
25.	Secondary Address Line1	Address Line1 as part of Secondary Address of Entity	No
26.	Locality	Locality as part of Secondary Address of Entity	No
27.	Country	Country as part of Secondary Address of Entity	No
		Pin Code as part of Secondary Address of Entity	
		Please Note:	
		Portal:	
28.	Pin Code	Indian Addresses: The Pin-code will be validated against metadata maintained by FIU and will be available as dropdown.	No
		Non-Indian Addresses: The Pin-code will be a free text field.	



#	Column Name	Description	Mandatory
		Bulk files:	
		Separate fields are provisioned for Indian and Non-Indian addresses.	
		State as part of Secondary Address of Entity	
		Please Note:	
		Portal:	
29.	State	Indian Addresses: The State will be validated against metadata maintained by FIU and will be available as dropdown.	No
		Non-Indian Addresses: The State will be a free text field.	
		Bulk files:	
		Separate fields are provisioned for Indian and Non-Indian addresses.	
	District	District as part of Secondary Address of Entity	
		Please Note:	
		Portal:	
30.		Indian Addresses: The district will be validated against metadata maintained by FIU and will be available as dropdown.	No
		Non-Indian Addresses: The district will be a free text field.	
		Bulk files:	
		Separate fields are provisioned for Indian and Non-Indian addresses.	
		City / Village / Town as part of Individual's Address	
31.	City / Village / Town	Please Note:	No
		Portal:	



#	Column Name	Description	Mandatory
		Indian Addresses: The City / Village / Town will be validated against metadata maintained by FIU and will be available as dropdown.	
		<b>Non-Indian Addresses:</b> The City / Village / Town will be a free text field	
		Bulk files:	
		Separate fields are provisioned for Indian and Non-Indian addresses.	
32.	Mobile Number	Mobile number of the individual	No

## 2.12.1.2 KYC Profile – Non-Individual Non-Customers (KCS2)

This table provides the format for reporting the KYC profile of non-individuals who are not the customers of the RE.

#	Column Name	Description	Mandatory
1.	Full Name	Full legal name of the Entity	Yes
2.	Company ID Type	Dropdown of Company ID Type (CIN/ FCRN/ LLPIN/ FLLPIN)	Yes, If Company ID Number is entered
3.	Company ID Number	Unique Company Identification number of the entity	No
4.	GSTIN	GSTIN of the entity	No
5.	PAN	PAN of the account holder	No
6.	Declaration (If PAN is not available)	Declaration to be provided by RE if PAN of the Entity is not available	Yes, If PAN is not available
7.	PEKRN	PAN Exempt Investor Category Number of the Entity	No
8.	Registered Address Line1	Address Line1 as part of Registered Address of Entity	No
9.	Locality	Locality as part of Registered Address of Entity	No

Table 116: KYC profile - Non-individual Non-customers



#	Column Name	Description	Mandatory
10.	Country	Country as part of Registered Address of Entity	No
		Pin Code as part of Registered Address of Entity	
		Please Note:	
		Portal:	
11.	Pin Code	Indian Addresses: The Pin-code will be validated against metadata maintained by FIU and will be available as dropdown.	No
		Non-Indian Addresses: The Pin-code will be a free text field.	
		Bulk files:	
		Separate fields are provisioned for Indian and Non-Indian addresses.	
	State	State as part of Registered Address of Entity	
		Please Note:	
		Portal:	
12.		Indian Addresses: The State will be validated against metadata maintained by FIU and will be available as dropdown.	No
		Non-Indian Addresses: The State will be a free text field.	
		Bulk files:	
		Separate fields are provisioned for Indian and Non-Indian addresses.	
		District as part of Registered Address of Entity	
13.	District	Please Note:	No
		Portal:	
		Indian Addresses: The district will be validated against metadata maintained	



#	Column Name	Description	Mandatory
		by FIU and will be available as dropdown.	
		Non-Indian Addresses: The district will be a free text field.	
		Bulk files:	
		Separate fields are provisioned for Indian and Non-Indian addresses.	
		City / Village / Town as part of Registered Address of Entity	
		Please Note:	
		Portal:	
14.	City / Village / Town	Indian Addresses: The City / Village / Town will be validated against metadata maintained by FIU and will be available as dropdown.	No
		Non-Indian Addresses: The City / Village / Town will be a free text field	
		Bulk files:	
		Separate fields are provisioned for Indian and Non-Indian addresses.	
15.	Secondary Address Line1	Address Line1 as part of Secondary Address of Entity	No
16.	Locality	Locality as part of Secondary Address of Entity	No
17.	Country	Country as part of Secondary Address of Entity	No
		Pin Code as part of Secondary Address of Entity	
		Please Note:	
18.	Pin Code	Portal:	No
		Indian Addresses: The Pin-code will be validated against metadata maintained by FIU and will be available as dropdown.	



#	Column Name	Description	Mandatory
		Non-Indian Addresses: The Pin-code will be a free text field.	
		Bulk files:	
		Separate fields are provisioned for Indian and Non-Indian addresses.	
		State as part of Secondary Address of Entity	
		Please Note:	
		Portal:	
19.	State	Indian Addresses: The State will be validated against metadata maintained by FIU and will be available as dropdown.	No
		Non-Indian Addresses: The State will be a free text field.	
		Bulk files:	
		Separate fields are provisioned for Indian and Non-Indian addresses.	
		District as part of Secondary Address of Entity	
		Please Note:	
		Portal:	
20.	District	Indian Addresses: The district will be validated against metadata maintained by FIU and will be available as dropdown.	No
		Non-Indian Addresses: The district will be a free text field.	
		Bulk files:	
		Separate fields are provisioned for Indian and Non-Indian addresses.	
21.	City / Village / Town	City / Village / Town as part of Entity Address	No



#	Column Name	Description	Mandatory
		Please Note:	
		Portal:	
		Indian Addresses: The City / Village / Town will be validated against metadata maintained by FIU and will be available as dropdown.	
		Non-Indian Addresses: The City / Village / Town will be a free text field	
		Bulk files:	
		Separate fields are provisioned for Indian and Non-Indian addresses.	
22.	Mobile Number	Mobile number of the account holder (Option available to add multiple values)	No

#### 2.12.2 Transaction Formats

## 2.12.2.1 STR Transaction Format - STR (TS12)

This transaction format is to be used by casinos to report suspicious transactions

Table 117: STR - Casinos (TS12)

#	Column Name	Description	Mandatory
1.	Transaction ID	Unique transaction ID number	Yes
2.	Transaction Date	Date of the transaction	Yes
3.	Transaction Time	Time of the transaction	No
4.	Mode of transaction	What instrument/channel was used to conduct the transaction	Yes
5.	Instrument ID/Card Number/ Acc. No VPA/ MMID/ Cash	The ID of the instrument used to conduct the transaction	No
6.	IFSC	The IFSC code of the account, if the transaction is routed through a bank account	No
7.	Transaction Amount	Amount of the transaction	Yes
8.	Email ID	Email ID of the customer	No



#	Column Name	Description	Mandatory
9.	Transaction type	Whether transaction was a pay-in or a pay-out transaction	Yes

## 2.12.2.2 CTR Transaction Format - CTR (TC3)

This transaction format is to be used by casinos to report Cash transactions

#	Column Name	Description	Mandatory
1.	Transaction ID	Unique transaction ID number	Yes
2.	Transaction Date	Date of the transaction	Yes
3.	Transaction Time	Time of the transaction	No
4.	Name	Name of the customer	Yes
5.	Address	Address (Line1, Locality, City, District, State, Country, Pin Code) of the Customer (Two addresses can be provided)	No
6.	Amount	Amount of the reported transaction	Yes
7.	Email ID	Email ID of the entity	No
8.	Transaction Type	Is the transaction Pay-in or Pay-out	Yes

#### Table 118: Combines KYC and Transaction Profile - CTR (TC3)

## 2.12.2.3 CBWTR Transaction Format - CBWTR (CB2)

This transaction format is to be used by casinos to report Cross Border transactions

Table 119: Combined KYC and Transaction Profile - CBWTR (CB2)

#	Column Name	Description	Mandatory
1.	Transaction ID	Unique transaction ID number	Yes
2.	Transaction Date	Date of the transaction	Yes
3.	Transaction Time	Time of the transaction	No
4.	Name	Name of the customer	Yes
5.	Address	Address (Line1, Locality, City, District, State, Country, Pin Code) of the	Yes, one address is mandatory



#	Column Name	Description	Mandatory
		Customer (Two addresses can be provided)	
6.	Mode of transaction	What instrument/channel was used to conduct the transaction	Yes
7.	Instrument ID/Card Number/ Acc. No/ VPA/ MMID	The ID of the instrument used to conduct the transaction	Yes
8.	IFSC	IFSC code of the branch related to the transaction	Yes
9.	Transaction Amount	Amount of the transaction	Yes
10.	Email ID	Email ID of the customer	No
11.	Transaction type	Whether transaction was a pay-in or a pay-out transaction	Yes

# 2.12.3 Grounds of Suspicion (GS1)

Initial Display will show the KYC Profile. All but the last field will be Auto Populated by the system and will be non-editable in the GoS format.

#	Column Name	Description	Mandatory
1.	Name	Name of the entity to be reported	Auto Populated
2.	Address		Auto Populated
3.	PAN (mandatory) PAN to be provided or bank to attest 'not available'	PAN of the entity to be reported.	Auto Populated
4.	Unique ID (CKYC/GSTN/CIN)		Auto Populated
5.	Risk		Auto Populated
6.	Profession/ LOB		Auto Populated

Table 120: Grounds of Suspicion - KYC (GS1)



#	Column Name	Description	Mandatory
7.	Income (per year)		Auto Populated
8.	Role (Main / associate)	If there are multiple entities mentioned in the STR the PO would identify the main person and the associated persons	To be filled by PO

The second part will display the transactions which were reported. These transactions will be Auto Populated by the system and will be non-editable in the GoS format.

Type of Transaction	Debit	Credit	Transaction Count	Amount (in INR)
Cash				
Card				
IMPS				
UPI				
NEFT/RTGS				
CBWT				
General Transaction				

Table 121: Grounds of Suspicion - Transactions (GS1)

## RE will be required to mention the below details of the fund flow on the reported transactions

Table 122: Grounds of Suspicion - Fund Flow (GS1)

Field	Description	Mandatory
Source of Funds	From whom did the concerned entity receive the funds which were reported	Yes
Destination of funds	To whom did the concerned entity send the funds which were reported	Yes

RE will then be required to add tags to the report depending on suspicions

Field	Description	Mandatory
Suspicion due to	A choice will need to be made from the 4 main sources of suspicion - Proceeds of crime - Unusual or complex transactions - No economic rationale or bonafide purposes - (Suspicion of) financing of terrorism	Yes
Source of alert	- (Suspicion of) financing of terrorism A choice will need to be made from the 10 main sources of STR trigger	Yes
Red Flag IndicatorA choice will need to be made from a list which will be available as a drop down based on source selected above, as per applicable RE category		Yes
Type of SuspicionA choice will need to be made from a high-level dictionary which will be provided, with an option to add a new tag with approval of FIU		Yes

Table 123: Grounds of Suspicion - Tagging (GS1)

RE will then respond to queries that would be system generated based on the alerts selected above. RE will also add the detailed narration and if available, attachments.

Field	Description	Mandatory
Queries (One or more)	Based on the tags submitted under "Type of suspicion" by the RE, the system would prompt a set of relevant queries for the RE to answer. These queries would help the FIU understand the case better and support the respective LEA.	No
Narration	RE will be required to enter a narration, explaining the RE's point of view, explaining the reasons leading to the suspicion on the entity. This free text will be limited to 20,000 characters and will be expected to have the details of the entity, his suspicious activities and any information which might be relevant to the report	Yes
Attachments	RE will have an option to attach any documents to the report which may help the FIU or the relevant LEA in processing the report.	Yes

## Table 124: Grounds of Suspicion: Queries, Attachment and Narration (GS1)



Field Description		Mandatory
	Up to 5 attachments will be allowed to be attached, size of each not exceeding 5MB	

## 2.13 Reporting Formats for FI/NBFC/Others

#### 2.13.1 KYC Formats

This section covers the KYC formats, for both customers and non-customers, to be reported by NBFCs.

2.13.1.1 KYC Profile – Individuals (KC1)

This table provides the format for reporting the KYC profile of individual customers.

Table 125: KYC profile - individuals (KC1)

#	Column Name	Description	Mandatory
	Individual Details		

1.	First name	First name of the account holder	Yes
2.	Middle name	Middle name of the account holder	No
3.	Last name	Last name of the account holder	No, with declaration stating Last name does not exist
4.	Declaration (If Last name is not available)	Declaration to be provided by RE if Last Name of the account Holder is not available	Yes, if Last name is not available
5.	Gender	Gender of the account holder	Yes
6.	Nationality	Nationality of the account holder	Yes
7.	Name of Father	Account Holder's Father's Name	No
8.	Name of Mother	Account Holder's Mother's Name	No
9.	Spouse/Partner Name	Account Holder's Spouse's/Partner's Name	No
10.	Mobile Number	Mobile number of the account holder	Yes (Threshold)
11.	Alternate Mobile Number	Mobile number of the account holder	No
12.	Telephone Number	Landline Phone Number of the account holder	No
13.	Email ID	E-Mail ID of the account holder	No



#	Column Name	Description	Mandatory
14.	Date of Birth	Date of Birth of the account holder	Yes
15.	Primary Address 1	Primary Address 1 as part of primary address.	Yes
16.	Primary Address Locality	Primary Address Locality as part of primary address	Yes
17.	Primary Address Country	Primary Address Country as part of primary address	Yes
		Primary Address Pin Code as part of primary address.	
		Please Note:	
		Portal:	
18.	Primary Address Pin Code	Indian Addresses: The Pin-code will be validated against metadata maintained by FIU and will be available as dropdown.	Yes
		<b>Non-Indian Addresses:</b> The Pin-code will be a free text field and mandatory field will become non-mandatory.	
		Bulk files:	
		Separate fields are provisioned for Indian and Non-Indian addresses.	
		Primary Address State as part of primary address.	
		Please Note:	
		Portal:	
19.	Primary Address State	Indian Addresses: The State will be validated against metadata maintained by FIU and will be available as dropdown.	Yes
		Non-Indian Addresses: The State will be a free text field and mandatory field will become non-mandatory.	
		Bulk files:	



#	Column Name	Description	Mandatory
		Separate fields are provisioned for Indian and Non-Indian addresses.	
20.	Primary Address District	Primary Address District as part of primary address.         Please Note:         Portal:         Indian Addresses: The district will be validated against metadata maintained by FIU and will be available as dropdown.	Yes
		Non-Indian Addresses: The district will be a free text field and mandatory field will become non-mandatory.	
		Bulk files:	
		Separate fields are provisioned for Indian and Non-Indian addresses.	
	Primary Address City / Village / Town	Primary Address City / Village / Town as part of primary address.	
		Please Note:	
		Portal:	
21.		Indian Addresses: The City / Village / Town will be validated against metadata maintained by FIU and will be available as dropdown.	Yes
		Non-Indian Addresses: The City / Village / Town will be a free text field and mandatory field will become non- mandatory.	
		Bulk files:	
		Separate fields are provisioned for Indian and Non-Indian addresses.	
22.	Secondary Address 1	Secondary Address 1 as part of Secondary address	No



#	Column Name	Description	Mandatory
23.	Secondary Address Locality	Secondary Address Locality as part of Secondary address	No
24.	Secondary Address Country	Secondary Address Country as part of Secondary address	No
		Secondary Address Pin Code as part of Secondary address.	
		Please Note:	
		Portal:	
25.	Secondary Address Pin Code	Indian Addresses: The Pin-code will be validated against metadata maintained by FIU and will be available as dropdown.	No
		Non-Indian Addresses: The Pin-code will be a free text field and mandatory field will become non-mandatory.	
		Bulk files:	
		Separate fields are provisioned for Indian and Non-Indian addresses.	
		Secondary Address State as part of Secondary address.	
		Please Note:	
		Portal:	
26.	Secondary Address State	Indian Addresses: The Pin-code will be validated against metadata maintained by FIU and will be available as dropdown.	No
		Non-Indian Addresses: The Pin-code will be a free text field and mandatory field will become non-mandatory.	
		Bulk files:	
		Separate fields are provisioned for Indian and Non-Indian addresses.	
27.	Secondary Address District	Secondary Address District as part of Secondary address.	No



#	Column Name	Description	Mandatory
		Please Note:	
		Portal:	
		Indian Addresses: The Pin-code will be validated against metadata maintained by FIU and will be available as dropdown.	
		<b>Non-Indian Addresses:</b> The Pin-code will be a free text field and mandatory field will become non-mandatory.	
		Bulk files:	
		Separate fields are provisioned for Indian and Non-Indian addresses.	
		Secondary Address City / Village / Town as part of Secondary address.	
		Please Note:	
		Portal:	
28.	Secondary Address City / Village / Town	Indian Addresses: The Pin-code will be validated against metadata maintained by FIU and will be available as dropdown.	No
		<b>Non-Indian Addresses:</b> The Pin-code will be a free text field and mandatory field will become non-mandatory.	
		Bulk files:	
		Separate fields are provisioned for Indian and Non-Indian addresses.	

# Individual Identifiers

29.	UCIC	Unique Customer Identification Code	Yes
30.	PAN	PAN of the account holder	Yes (Threshold)
31.	Declaration (If PAN is not available)	Declaration to be provided by RE if PAN of the account Holder is not available	Yes, If PAN is not available
32.	PEKRN	PAN Exempt Investor Category Number of the account holder	No



#	Column Name	Description	Mandatory
33.	CKYC number	CKYC Number of the account holder	Yes (Threshold) in case PAN doesn't exist for the customer. No, in case of legacy customers
34.	Declaration (If CKYC is not available)	Declaration to be provided by RE if CKYC Number of the account Holder is not available	Yes, If CKYC is not available
35.	Passport Number	Passport Number of the account holder	Mandatory if the customer is NRE/NRO One out of the 6 (Passport/ NREGA card/ Voter ID/ Driver's License/ NPR/ Identity verified using Aadhaar ID) is mandatory in case both PAN and CKYC are not available. OVD list is subject to the regulatory body of the concerned RE
36.	NREGA Card	NREGA Card number of the account holder	One out of the 6 (Passport/ NREGA card/ Voter ID/ Driver's License/ NPR/ Identity verified using Aadhaar ID) is mandatory in case both PAN and CKYC are not available. OVD list is subject to the regulatory body of the concerned RE
37.	Voter ID	Voter ID number of the account holder	One out of the 6 (Passport/ NREGA card/ Voter ID/ Driver's License/ NPR/ Identity verified using Aadhaar ID) is mandatory in case



#	Column Name	Description	Mandatory
			both PAN and CKYC are not available.
			OVD list is subject to the regulatory body of the concerned RE
38.	Drivers License Number	Driver's License ID of the account holder	One out of the 6 (Passport/ NREGA card/ Voter ID/ Driver's License/ NPR/ Identity verified using Aadhaar ID) is mandatory in case both PAN and CKYC are not available.
			OVD list is subject to the regulatory body of the concerned RE
39.	NPR	National Population Registry of the account holder	One out of the 6 (Passport/ NREGA card/ Voter ID/ Driver's License/ NPR/ Identity verified using Aadhaar ID) is mandatory in case both PAN and CKYC are not available.
			OVD list is subject to the regulatory body of the concerned RE
40.	Identity verified using Aadhaar ID	Identity verified using Aadhaar ID Flag	One out of the 6 (Passport/ NREGA card/ Voter ID/ Driver's License/ NPR/ Identity verified using Aadhaar ID) is mandatory in case both PAN and CKYC are not available.
			OVD list is subject to the regulatory body of the concerned RE



#	Column Name	Description	Mandatory
41.	Other Identifier Name	If identifier other than PAN / CKYC / Passport/ NREGA card/ Voter ID/ Driver's License/ NPR/ Identity verified using Aadhaar ID is used for KYC, specify the name of the identifier.	If identifier other than PAN / CKYC / Passport/ NREGA card/ Voter ID/ Driver's License/ NPR/ Identity verified using Aadhaar ID is used for KYC.
42.	Other Identifier Number	If identifier other than PAN / CKYC / Passport/ NREGA card/ Voter ID/ Driver's License/ NPR/ Identity verified using Aadhaar ID is used for KYC, specify the number of the identifier.	If identifier other than PAN / CKYC / Passport/ NREGA card/ Voter ID/ Driver's License/ NPR/ Identity verified using Aadhaar ID is used for KYC.
43.	DIN/DPIN	Director ID number in case the individual is a director	No

# Individual Profile

44.	Customer Type	Type of individual is the customer. If the customer type is selected as 'Other', RE should provide the other customer type	Yes
45.	Other Customer Type	If the customer type is selected as 'Other', then RE needs to enter in this field.	Yes, If the customer type is selected as 'Other'
46.	Customer ID	Customer ID assigned to customer	Yes
47.	Employer Name	Name of the individual's employer	No
48.	Employer Address 1	Employer Address 1 as part of Address of the employer of the individual	No
49.	Employer Address Locality	Employer Address Locality as part of Address of the employer of the individual	No
50.	Employer Address Country	Employer Address Country as part of Address of the employer of the individual	No
51.	Employer Address Pin Code	Employer Address Pin Code as part of Address of the employer of the individual.	No



#	Column Name	Description	Mandatory
		Please Note:	
		Portal:	
		Indian Addresses: The Pin-code will be validated against metadata maintained by FIU and will be available as dropdown.	
		Non-Indian Addresses: The Pin-code will be a free text field.	
		Bulk files:	
		Separate fields are provisioned for Indian and Non-Indian addresses.	
		Employer Address State as part of Address of the employer of the individual.	
		Please Note:	
		Portal:	
52.	Employer Address State	Indian Addresses: The State will be validated against metadata maintained by FIU and will be available as dropdown.	No
		Non-Indian Addresses: The State will be a free text field.	
		Bulk files:	
		Separate fields are provisioned for Indian and Non-Indian addresses.	
		Employer Address District as part of Address of the employer of the individual.	
		Please Note:	
53.	Employer Address District	Portal:	No
		Indian Addresses: The district will be validated against metadata maintained by FIU and will be available as dropdown.	



#	Column Name	Description	Mandatory
		<b>Non-Indian Addresses:</b> The district will be a free text field.	
		Bulk files:	
		Separate fields are provisioned for Indian and Non-Indian addresses.	
		Employer Address City / Village / Town.	
		Please Note:	
		Portal:	
54.	Employer Address City / Village / Town	Indian Addresses: The City / Village / Town will be validated against metadata maintained by FIU and will be available as dropdown.	No
		Non-Indian Addresses: The Pin-code will be a free text field.	
		Bulk files:	
		Separate fields are provisioned for Indian and Non-Indian addresses.	
		Type of Business/Occupation	
55.	Occupation	Individual's business/Occupation (Private Sector, Self Employed, Government sector - Public, Government Sector - Central, Government sector - State Professional, Retired, Housewife, Student, Others (Along with a free text field).	No
56.	Other Occupation	If Type of Business/Occupation is selected as 'Others', then RE needs to enter in this field.	Yes, If Occupation is selected as 'Others'
57.	Date of Customer On- boarding	Date on which the customer first opened an account with the RE	Yes
58.	Annual Income (INR)	Customer's annual income	No
59.	Customer Risk Level	Risk level assigned to the customer as per last risk assessment (Low/ Medium/ High)	Yes



#	Column Name	Description	Mandatory
60.	Date of last KYC / re-KYC	Most recent date on which the KYC of the customer was conducted	Yes
	Account Details	To be filled for every account held by the reported customer within the RE	
61.	Account Type	The type of the account needs to be selected	Yes
62.	Account Number	Account numbers of the account held by the customer.	Yes
63.	Account Status	Status of the account (Active/ Dormant/ Closed/Inactive/Blocked/Frozen)	Yes
64.	Reason for Account Freeze	Specify the reason of Account Freeze	Yes, if Account Status=Frozen
65.	Date of Account Opening	Date of the opening of the account	Yes
66.	Date of Account Closing	Date of closing of the account	Yes, In case of Closed accounts
67.	Branch Code of Account	ID of the branch on which the account was opened	Yes
68.	No Of Debits (In last 12 months)	Number of Debit transactions in the 12 months preceding the first reported transaction	Yes
69.	Total Debit Amount (In last 12 months)	Total amount of debit transactions in the 12 months preceding the first reported transaction	Yes
70.	No Of Credits (In last 12 months)	Number of credit transactions in the 12 months preceding the first reported transaction	Yes
71.	Total Credit Amount (In last 12 months)	Total amount of credit transactions in the 12 months preceding the first reported transaction	Yes
72.	No Of Cash Transaction (In last 12 months)	Number of cash transactions in the 12 months preceding the first reported transaction	Yes
73.	Total Cash Deposit (In last 12 months)	Total credit amount in the 12 months preceding the first reported transaction	Yes



#	Column Name	Description	Mandatory
74.	Total Cash Withdrawal (In last 12 months)	Total debit amount in cash in the 12 months preceding the first reported transaction	Yes

# Account Person Relation The customers and non-customers should be linked to the account

75.	Account Number	Will be dropdown of the already entered Account Number in the Account Details	Yes
76.	Relationship Type	How the customer / non-customer is related to the mentioned account number (Primary Account Holder, Secondary Account Holder, Authorised Signatory, Beneficiary, Nominee, Guarantor)	Yes
77.	Individual / Non-Individual	Specify if the KYC of the linked person is individual or non-individual	Yes
78.	Unique Reference Number	Specify the UCIC of the KYC of the linked person	Yes, if the linked person is a customer
79.	Name of non-customer	Specify the name of the non-customer, the details need to be provided as simplified KYC	Yes, if the linked person is a non-customer

# 2.13.1.2 KYC Profile – Non-Individual (KC2)

This table provides the format for reporting the KYC profile of Non-Individual customers.

Table 126: KYC Profile - Non-Individual (KC2)

#	Column Name	Description	Mandatory
	Entity profile		

1.	UCIC	Unique customer ID number	Yes
2.	Entity Name	Name of the Entity	Yes
3.	Mobile Number	Mobile number of the account holder	Yes (Threshold)
4.	Telephone Number	Landline phone number of the entity	No



#	Column Name	Description	Mandatory
5.	Email ID	Email ID of the customer	No
6.	Company website	Link to the official company website	No
7.	Address Line1	Address Line1 as part of Trading address of the entity.	Yes
8.	Locality	Locality as part of Trading address of the entity.	Yes
9.	Country	Country as part of Trading address of the entity.	Yes
		Pin Code as part of Trading address of the entity.	
		Please Note:	
		Portal:	
10.	Pin Code	Indian Addresses: The Pin-code will be validated against metadata maintained by FIU and will be available as dropdown.	Yes
		Non-Indian Addresses: The Pin-code will be free text field.	
		Bulk files:	
		Separate fields are provisioned for Indian and Non-Indian addresses.	
		State as part of Trading address of the entity.	
		Please Note:	
		Portal:	
11.	State	Indian Addresses: The State will be validated against metadata maintained by FIU and will be available as dropdown.	Yes
		Non-Indian Addresses: The State will be a free text field and mandatory field will become non-mandatory.	
		Bulk files:	



#	Column Name	Description	Mandatory
		Separate fields are provisioned for Indian and Non-Indian addresses.	
	District	District as part of Trading address of the entity. Please Note:	
12.		Portal: Indian Addresses: The district will be validated against metadata maintained by FIU and will be available as dropdown.	Yes
		Non-Indian Addresses: The district will be a free text field and mandatory field will become non-mandatory.	
		Bulk files:	
		Separate fields are provisioned for Indian and Non-Indian addresses.	
		City / Village / Town as part of Trading address of the entity.	
		Please Note:	
		Portal:	
13.	City / Village / Town	Indian Addresses: The City / Village / Town will be validated against metadata maintained by FIU and will be available as dropdown.	Yes
		Non-Indian Addresses: The City / Village / Town will be a free text field and mandatory field will become non- mandatory.	
		Bulk files:	
		Separate fields are provisioned for Indian and Non-Indian addresses.	
14.	Customer Type	What type of entity is the customer (LLC/ Pvt. Limited/ HUF/ Partnership/Etc.)	Yes



#	Column Name	Description	Mandatory
		If the customer type is selected as 'Other', RE should provide the other customer type	
15.	Other Customer Type	If the customer type is selected as 'Other', RE should provide the other customer type	Yes, If the customer type is selected as 'Other'
16.	Customer Risk Level	Risk level assigned to the customer as per most recent risk assessment (Low/ Medium/ High)	Yes
17.	On-boarding Date	Date of the onboarding of the account holder	Yes
18.	Last KYC Date	Date of the most recent KYC assessment of the customer	Yes
19.	Date of Incorporation	Date of incorporation of the customer	No
20.	Registered Address Line1	Address Line1 as part of Registered Address of Entity	Yes (Threshold)
21.	Registered Locality	Locality as part of Registered Address of Entity	Yes (Threshold)
22.	Registered Country	Country as part of Registered Address of Entity	Yes (Threshold)
		Pin Code as part of Registered Address of Entity	
		Please Note:	
23.	Registered Pin Code	Portal: Indian Addresses: The Pin-code will be validated against metadata maintained by FIU and will be available as dropdown. Non-Indian Addresses: The Pin-code will	Yes (Threshold)
		be a free text field. Bulk files:	
		Separate fields are provisioned for Indian and Non-Indian addresses.	




#	Column Name	Description	Mandatory
	Registered State	State as part of Registered Address of Entity <u>Please Note:</u>	
24.		Portal: Indian Addresses: The State will be validated against metadata maintained by FIU and will be available as dropdown.	Yes (Threshold)
		Non-Indian Addresses: The State will be a free text field.	
		Bulk files:	
		Separate fields are provisioned for Indian and Non-Indian addresses.	
	Registered District	District as part of Registered Address of Entity	
		Please Note:	
		Portal:	
25.		Indian Addresses: The district will be validated against metadata maintained by FIU and will be available as dropdown.	Yes (Threshold)
		Non-Indian Addresses: The district will be a free text field.	
		Bulk files:	
		Separate fields are provisioned for Indian and Non-Indian addresses.	
		City / Village / Town as part of Registered Address of Entity	
		Please Note:	
26.	Registered City / Village / Town	Portal:	Yes (Threshold)
	viiiage / 10wii	Indian Addresses: The City / Village / Town will be validated against metadata maintained by FIU and will be available as dropdown.	



#	Column Name	Description	Mandatory
		Non-Indian Addresses: The City / Village / Town will be a free text field	
		Bulk files:	
		Separate fields are provisioned for Indian and Non-Indian addresses.	
27.	FCRA Status	Whether the account held is registered with FCRA (Yes/ No/ Not Available)	Yes
28.	FCRA Registration Number	FCRA Registration number of the account	Yes, if FCRA status is 'Yes'
29.	FCRA Registration State	State of FCRA registration of the account	Yes, if FCRA status is 'Yes'
30.	Lines of Business	Customer's line of Business	Yes (Threshold)
31.	Declaration (If UBO is not available)	If UBO is available, KYC details should be provided and linked to the Account with Relationship Type as 'UBO' in Account Person Relation or Policy Person Relation If the UBO (Ultimate Beneficiary owners) is not available, a declaration must be provided.	Yes (Threshold), when applicable

# **Entity Identifiers**

32.	Company ID Type	Dropdown of the Unique ID (CIN / FCRN / LLPIN / FLLPIN / SEBI ID)	Yes, If Company ID Number is entered
33.	Company ID Number	Unique ID Number assigned to the customer (CIN / FCRN / LLPIN / FLLPIN / SEBI ID)	One out of the 5 identifiers (Unique Identification number, GSTIN, PAN, TAN, No identifier available) is mandatory
34.	GSTIN	GST ID number of the entity	One out of the 5 identifiers (Unique Identification number, GSTIN, PAN, TAN, No identifier available) is mandatory



#	Column Name	Description	Mandatory
35.	PAN	PAN of the entity	One out of the 5 identifiers (Unique Identification number, GSTIN, PAN, TAN, No identifier available) is mandatory Declaration stating PAN does not exist
36.	Declaration (If PAN is	Declaration to be provided by RE if PAN	Yes, If PAN is not
	not available)	of the entity is not available	available
37.	PEKRN	PEKRN of the entity	No
38.	TAN	TAN of the entity	One out of the 5 identifiers (Unique Identification number, GSTIN, PAN, TAN, No identifier available) is mandatory
39.	No identifier available	No identifier available Flag to be checked if No identifier is available for the Entity	One out of the 5 identifiers (Unique Identification number, GSTIN, PAN, TAN, No identifier available) is mandatory Threshold Based
			mandatory
40.	Other Identifier Name	If identifier other than Unique Identification number, GSTIN, PAN, TAN is used for KYC, specify the name of the identifier.	If identifier other than Unique Identification number, GSTIN, PAN, TAN is used for KYC.
41.	Other Identifier Number	If identifier other than Unique Identification number, GSTIN, PAN, TAN is used for KYC, specify the number of the identifier.	If identifier other than Unique Identification number, GSTIN, PAN, TAN is used for KYC.
42.	IEC	Import export code of the account holder	No



#	Column Name	Description	Mandatory
		If IEC is not available, declaration should be provided that it is not available.	
43.	Declaration (If IEC is not available)	Declaration to be provided by RE if IEC of the entity is not available	Yes, If IEC is not available
	Account Details	To be filled for every account held by the reported customer within the RE	
44.	Account Type	The type of the account needs to be selected	Yes
45.	Account Number	Account numbers of the account held by the customer.	Yes
46.	Account Status	Status of the account (Active/ Dormant/ Closed/Inactive/Blocked/Frozen)	Yes
47.	Reason for Account Freeze	Specify the reason of Account Freeze	Yes, if Account Status=Frozen
48.	Date of Account Opening	Date of the opening of the account	Yes
49.	Date of Account Closing	Date of closing of the account	Yes, In case of Closed accounts
50.	Branch Code of Account	ID of the branch on which the account was opened	Yes
51.	No Of Debits (In last 12 months)	Number of Debit transactions in the 12 months preceding the first reported transaction	Yes
52.	Total Debit Amount (In last 12 months)	Total amount of debit transactions in the 12 months preceding the first reported transaction	Yes
53.	No Of Credits (In last 12 months)	Number of credit transactions in the 12 months preceding the first reported transaction	Yes
54.	Total Credit Amount (In last 12 months)	Total amount of credit transactions in the 12 months preceding the first reported transaction	Yes
55.	No Of Cash Transaction (In last 12 months)	Number of cash transactions in the 12 months preceding the first reported transaction	Yes



#	Column Name	Description	Mandatory
56.	Total Cash Deposit (In last 12 months)	Total credit amount in the 12 months preceding the first reported transaction	Yes
57.	Total Cash Withdrawal (In last 12 months)	Total debit amount in cash in the 12 months preceding the first reported transaction	Yes

## Account Person Relationship

The customers and non-customers should be linked to the account

58.	Account Number	Will be dropdown of the already entered Account Number in the Account Details	Yes
59.	Relationship Type	How the customer / non-customer is related to the mentioned account number (Primary Account Holder, Secondary Account Holder, Authorised Signatory, Beneficiary, Nominee, Guarantor)	Yes
60.	Individual / Non- Individual	Specify if the KYC of the linked person is individual or non-individual	Yes
61.	Unique Reference Number	Specify the UCIC of the KYC of the linked person	Yes, if the linked person is a customer
62.	Name of non- customer	Specify the name of the non-customer, the details need to be provided as simplified KYC	Yes, if the linked person is a non-customer

## 2.13.1.3 KYC Profile – Individual Non-Customers (KCS1)

This table provides the format for reporting the KYC profile of individuals who are not the customers of the RE.

#	Column Name	Description	Mandatory
1.	First Name	First name of the individual	Yes
2.	Middle Name	Middle name of the individual	No
3.	Last Name	Last name of the individual	No

## Table 127: KYC profile - Individual Non-customers



#	Column Name	Description	Mandatory
4.	Declaration (If Last name is not available)	Declaration to be provided by RE if Last Name of the individual is not available	Yes, if Last name is not available
5.	Date of Birth	Date of Birth of the individual	No
6.	PAN	PAN of the account	No
7.	Declaration (If PAN is not available)	Declaration to be provided by RE if PAN of the individual is not available	Yes, If PAN is not available
8.	PEKRN	PAN Exempt Investor Category Number of the individual	No
9.	CKYC Number	CKYC Number of the Individual	No Declaration stating CKYC Number does not exist
10.	Declaration (If CKYC is not available)	Declaration to be provided by RE if CKYC Number of the individual is not available	Yes, If CKYC is not available
11.	Passport Number	Passport Number of the individual	No
12.	NREGA Card	NREGA Card number of the individual	No
13.	Voter ID	Voter ID number of the individual	No
14.	Drivers License Number	Driver's License ID of the individual	No
15.	NPR	National Population Registry of the individual	No
16.	Identity verified using Aadhaar ID	Identity verified using Aadhaar ID Flag	No
17.	DIN / DPIN	Director ID number in case the individual is a director	No
18.	Address Line1	Address Line1 as part of Individual's Address	No
19.	Locality	Locality as part of Individual's Address	No
20.	Country	Country as part of Individual's Address	No
21.	Pin Code	Pin Code as part of Individual's Address <u>Please Note:</u>	No



#	Column Name	Description	Mandatory
		<ul> <li>Portal:</li> <li>Indian Addresses: The Pin-code will be validated against metadata maintained by FIU and will be available as dropdown.</li> <li>Non-Indian Addresses: The Pin-code will be a free text field.</li> <li>Bulk files:</li> <li>Separate fields are provisioned for</li> </ul>	
		Indian and Non-Indian addresses. State as part of Individual's Address	
		<u>Please Note:</u> Portal:	
22.	State	Indian Addresses: The State will be validated against metadata maintained by FIU and will be available as dropdown.	No
		Non-Indian Addresses: The State will be a free text field and mandatory field will become non-mandatory.	
		Bulk files:	
		Separate fields are provisioned for Indian and Non-Indian addresses.	
		District as part of Individual's Address	
		Please Note:	
		Portal:	
23.	District	Indian Addresses: The district will be validated against metadata maintained by FIU and will be available as dropdown.	No
		Non-Indian Addresses: The district will be a free text field and mandatory field will become non-mandatory.	
		Bulk files:	



#	Column Name	Description	Mandatory
		Separate fields are provisioned for Indian and Non-Indian addresses.	
		City / Village / Town as part of Individual's Address	
		Please Note:	
		Portal:	
24.	City / Village / Town	Indian Addresses: The City / Village / Town will be validated against metadata maintained by FIU and will be available as dropdown.	No
		Non-Indian Addresses: The City / Village / Town will be a free text field and mandatory field will become non- mandatory.	
		Bulk files:	
		Separate fields are provisioned for Indian and Non-Indian addresses.	
25.	Secondary Address Line1	Address Line1 as part of Secondary Address of Entity	No
26.	Locality	Locality as part of Secondary Address of Entity	No
27.	Country	Country as part of Secondary Address of Entity	No
		Pin Code as part of Secondary Address of Entity	
		Please Note:	
		Portal:	
28.	Pin Code	Indian Addresses: The Pin-code will be validated against metadata maintained by FIU and will be available as dropdown.	No
		Non-Indian Addresses: The Pin-code will be a free text field.	
		Bulk files:	



#	Column Name	Description	Mandatory
		Separate fields are provisioned for Indian and Non-Indian addresses.	
		State as part of Secondary Address of Entity	
		Please Note:	
		Portal:	
29.	State	Indian Addresses: The State will be validated against metadata maintained by FIU and will be available as dropdown.	No
		Non-Indian Addresses: The State will be a free text field.	
		Bulk files:	
		Separate fields are provisioned for Indian and Non-Indian addresses.	
		District as part of Secondary Address of Entity	
		Please Note:	
		Portal:	
30.	District	Indian Addresses: The district will be validated against metadata maintained by FIU and will be available as dropdown.	No
		Non-Indian Addresses: The district will be a free text field.	
		Bulk files:	
		Separate fields are provisioned for Indian and Non-Indian addresses.	
	City / Village / Town	City / Village / Town as part of Individual's Address	
31.		Please Note:	No
		Portal:	
		Indian Addresses: The City / Village / Town will be validated against metadata	



#	Column Name	Description	Mandatory
		maintained by FIU and will be available as dropdown.	
		<b>Non-Indian Addresses:</b> The City / Village / Town will be a free text field	
		Bulk files:	
		Separate fields are provisioned for Indian and Non-Indian addresses.	
32.	Mobile Number	Mobile number of the individual	No

## 2.13.1.4 KYC Profile – Non-Individual Non-Customers (KCS2)

This table provides the format for reporting the KYC profile of non-individuals who are not the customers of the RE.

#	Column Name	Description	Mandatory
1.	Full Name	Full legal name of the Entity	Yes
2.	Company ID Type	Dropdown of Company ID Type (CIN/ FCRN/ LLPIN/ FLLPIN)	Yes, If Company ID Number is entered
3.	Company ID Number	Unique Company Identification number of the entity	No
4.	GSTIN	GSTIN of the entity	No
5.	PAN	PAN of the account holder	No
6.	Declaration (If PAN is not available)	Declaration to be provided by RE if PAN of the Entity is not available	Yes, If PAN is not available
7.	PEKRN	PAN Exempt Investor Category Number of the Entity	No
8.	Registered Address Line1	Address Line1 as part of Registered Address of Entity	No
9.	Locality	Locality as part of Registered Address of Entity	No
10.	Country	Country as part of Registered Address of Entity	No

#### Table 128: KYC profile - Non-individual Non-customers



#	Column Name	Description	Mandatory
		Pin Code as part of Registered Address of Entity <u>Please Note:</u>	
		Portal:	
11.	Pin Code	Indian Addresses: The Pin-code will be validated against metadata maintained by FIU and will be available as dropdown.	No
		Non-Indian Addresses: The Pin-code will be a free text field.	
		Bulk files:	
		Separate fields are provisioned for Indian and Non-Indian addresses.	
		State as part of Registered Address of Entity	
		Please Note:	
		Portal:	
12.	State	Indian Addresses: The State will be validated against metadata maintained by FIU and will be available as dropdown.	No
		Non-Indian Addresses: The State will be a free text field.	
		Bulk files:	
		Separate fields are provisioned for Indian and Non-Indian addresses.	
		District as part of Registered Address of Entity	
		Please Note:	
13.	District	Portal:	No
		Indian Addresses: The district will be validated against metadata maintained by FIU and will be available as dropdown.	



#	Column Name	Description	Mandatory
		Non-Indian Addresses: The district will be a free text field.	
		Bulk files:	
		Separate fields are provisioned for Indian and Non-Indian addresses.	
		City / Village / Town as part of Registered Address of Entity	
		Please Note:	
		Portal:	
14.	City / Village / Town	Indian Addresses: The City / Village / Town will be validated against metadata maintained by FIU and will be available as dropdown.	No
		Non-Indian Addresses: The City / Village / Town will be a free text field	
		Bulk files:	
		Separate fields are provisioned for Indian and Non-Indian addresses.	
15.	Secondary Address Line1	Address Line1 as part of Secondary Address of Entity	No
16.	Locality	Locality as part of Secondary Address of Entity	No
17.	Country	Country as part of Secondary Address of Entity	No
		Pin Code as part of Secondary Address of Entity	
		Please Note:	
		Portal:	
18.	Pin Code	Indian Addresses: The Pin-code will be validated against metadata maintained by FIU and will be available as dropdown.	No
		Non-Indian Addresses: The Pin-code will be a free text field.	



#	Column Name	Description	Mandatory
		Bulk files: Separate fields are provisioned for Indian and Non-Indian addresses.	
		State as part of Secondary Address of Entity	
		Please Note:	
		Portal:	
19.	State	Indian Addresses: The State will be validated against metadata maintained by FIU and will be available as dropdown.	No
		Non-Indian Addresses: The State will be a free text field.	
		Bulk files:	
		Separate fields are provisioned for Indian and Non-Indian addresses.	
		District as part of Secondary Address of Entity	
		Please Note:	
		Portal:	
20.	District	Indian Addresses: The district will be validated against metadata maintained by FIU and will be available as dropdown.	No
		Non-Indian Addresses: The district will be a free text field.	
		Bulk files:	
		Separate fields are provisioned for Indian and Non-Indian addresses.	
		City / Village / Town as part of Entity Address	
21.	City / Village / Town	Please Note:	No
		Portal:	



#	Column Name	Description	Mandatory
		Indian Addresses: The City / Village / Town will be validated against metadata maintained by FIU and will be available as dropdown.	
		<b>Non-Indian Addresses:</b> The City / Village / Town will be a free text field	
		Bulk files:	
		Separate fields are provisioned for Indian and Non-Indian addresses.	
22.	Mobile Number	Mobile number of the account holder (Option available to add multiple values)	No

## 2.13.2 Transaction Formats

## 2.13.2.1 STR Transaction Format (TS10)

This format will be used by uncategorized NBFCs to report suspicious transactions.

#	Column Name	Description	Mandatory
1.	Relationship Flag	Flag Indicating the position of the customer in the reported transaction (Sender/Receiver)	Yes
2.	Transaction Date	Date of the transaction	Yes
3.	Transaction Time	Time of the transaction	No
4.	Transaction ID	Unique Transaction ID	Yes
5.	Customer Name	Name of the entity sending the reported funds	No
6.	Customer Related Account Number	Account number of the entity sending the reported funds	No
7.	Customer Related IFSC/Branch ID/MICR	IFSC Code/Branch ID/MICR of the sender of the reported funds	No
8.	Customer Mobile Number	Mobile number of the beneficiary of the reported funds	No



#	Column Name	Description	Mandatory
9.	Transaction Purpose	Purpose of the transaction (Free text - Max 100 characters)	Yes
10.	Transaction Mode	What instrument/channel was used to conduct the transaction	Yes
11.	Transaction Amount	Amount of the transaction	Yes
12.	Transaction Branch ID	ID of the branch at which transaction was conducted in the case where Payment Mode is <b>Cash</b>	Yes, if Payment Mode is cash
13.	Instrument ID	ID of the instrument used to conduct transaction in the case where payment mode is <b>Cheque/DD/Card Number</b>	Yes, if Payment mode is cheque/DD/Card/ POS
14.	IFSC	IFSC Number(s) on which the reported transaction(s) took place in case payment mode is <b>NEFT/RTGS</b>	Yes, if Payment mode is NEFT/RTGS
15.	Account Number	Account Number(s) on which the reported transaction(s) took place in case payment mode is <b>NEFT/RTGS</b>	Yes, if Payment mode is NEFT/RTGS
16.	VPA	Unique VPA of the entity conducting the reported transaction in case payment mode is UPI	Yes, if Payment mode is UPI
17.	Wallet Name	Name of the wallet used for the transaction in case payment mode is <b>Wallet</b>	Yes, if Payment mode is Wallet

# 2.13.2.2 General Transaction Format (GT1)

This format will be used in scenarios where the above-mentioned reporting formats do not apply.

T.1.1. 120.	~	T	<b>F</b>	(CT1)
Table 130: 0	penerai	iransaction	Format	(GII)

#	Column Name	Description	Mandatory
1.	Relationship Flag	Flag indicating the relationship that the entity in the report maintains with the RE(Customer/Non-Customer)	Yes
2.	Transaction Date	Date of the transaction	Yes
3.	Transaction Time	Time of the transaction	No
4.	Transaction ID	Unique Transaction ID	Yes



#	Column Name	Description	Mandatory
5.	Sender Name	Name of the entity sending the reported funds (Not Available Flag)	Yes (Threshold)
6.	Sender Account Number	Account number of the entity sending the reported funds (Not Available Flag)	Yes (Threshold)
7.	Sender Mobile Number	Mobile number of the sender of the reported funds	Yes (Threshold)
8.	Sender IFSC	IFSC Code/ branch ID of the sender of the reported funds (Not Available Flag)	Yes (Threshold)
9.	Beneficiary Name	Name of the entity receiving the reported funds (Not Available Flag)	Yes (Threshold)
10.	Beneficiary Mobile Number	Mobile number of the beneficiary of the reported funds	Yes (Threshold)
11.	Beneficiary Account Number	Account number of the entity receiving the reported funds (Not Available Flag)	Yes (Threshold)
12.	Beneficiary IFSC	IFSC code/ Branch ID of the receiver of the reported funds (Not Available Flag)	Yes (Threshold)
13.	Instrument Type	What instrument/ channel was used to conduct the transaction (Cash / Cheque / DD / POS / Card/Internet Banking/Internal Transfer/Clearing Houser/E-Commerce)	Yes
14.	Instrument ID Number	ID of the instrument used to conduct the reported transaction	Yes, if the instrument type is / Cheque / DD / POS / Card
15.	Instrument IssuerName of the Institute which issued the InstrumentInstitute Nameused to conduct the reported transaction		No
16.	Purpose of Transaction	Purpose of the transaction	No
17.	Amount (INR)     Amount of the transaction in Indian Rupee		Yes
18.	Amount (FC)Amount of the transaction in FC (if applicable)		No
19.	FC Code	FC Code (if applicable)	No
20.	Transaction Type     Indicates if the transaction is credit or debit.		No
	I	1	1



## 2.13.2.3 Cash at Branch (TC2)

This transaction profile will be filled in the scenario the RE wishes to report a cash transaction conducted at a branch.

#	Column Name	Mandatory	
1.	Relationship FlagFlag Indicating the relationship the entity in the report maintains with the RE (Customer/Non- Customer)		Yes
2.	Transaction ID Unique Transaction ID		Yes
3.	Transaction Date	Date of the transaction	Yes
4.	Transaction Time	Time of the transaction	No
5.	Account Number Account Number(s) on which the reported transaction(s) took place		Yes, for customers
6.	Transaction Amount	Amount Withdrawn/Deposited	Yes
7.	Deposit/Withdrawal	Whether the reported transaction was a deposit or a withdrawal	Yes
8.	Non-customer Reference Number	Identify the non-customer details	Yes, for Non- customers
9.	Instrument Type	What instrument was used to conduct the transaction (Cash, DD, Cheque, Card)	Yes
10.	Instrument ID	ID of the instrument used to conduct the transaction	Yes, if the instrument type is Card
11.	Transaction Branch Code	ID of the branch where the transaction was conducted	Yes
12.	Third party PAN (Non-Customer)	PAN of the entity conducting the transaction in the case where the entity is not a customer of the RE	Yes, for Non- customers
13.	Declaration (If Third party PAN is not available) Declaration to be provided by RE if Third party PAN is not available		Yes, If PAN is not available
14.	Branch Code of Account	Branch code of the account	Yes, for customers

#### Table 131: Cash at Branch (TC2)



## 2.13.3 Grounds of Suspicion (GS1)

Initial Display will show the KYC Profile. All but the last field will be Auto Populated by the system and will be non-editable in the GoS format.

#	Column Name	Description	Mandatory
1.	Name	Name of the entity to be reported	Auto Populated
2.	Address		Auto Populated
3.	PAN (mandatory) PAN to be provided or bank to attest 'not available'	PAN of the entity to be reported.	Auto Populated
4.	Unique ID (CKYC/GSTN/CIN)		Auto Populated
5.	Risk		Auto Populated
6.	Profession/ LOB		Auto Populated
7.	Income (per year)		Auto Populated
8.	Role (Main / associate)	If there are multiple entities mentioned in the STR the PO would identify the main person and the associated persons	To be filled by PO

Table 132: Grounds og	f Suspicion - KYC (GS1)
-----------------------	-------------------------

The second part will display the transactions which were reported. These transactions will be Auto Populated by the system and will be non-editable in the GoS format.

	Table 133: Grounds of Suspicion - Transactions (GS1)
--	--

Type of Transaction	Debit	Credit	Transaction Count	Amount (in INR)
Cash				
Card				
IMPS				
UPI				

Type of Transaction	Debit	Credit	Transaction Count	Amount (in INR)
NEFT/RTGS				
CBWT				
General Transaction				

The third part will display the Account Details of all reported accounts in the following format. These fields will be Auto Populated by the system and will be non-editable in the GoS format.

Table 134: Grounds	of Suspicion -	- Transactions	(GS1)
--------------------	----------------	----------------	-------

Field		Description	Mandatory
Account number		Reported account Number	Auto Populated
Total debit in last 12	Number of transactions	Number of Debit transactions in the 12 months preceding the first reported transaction	Auto Populated
months	Amount (in INR)	Total amount of debit transactions in the 12 months preceding the first reported transaction	Auto Populated
Total credit in last 12	Number of transactions	Number of credit transactions in the 12 months preceding the first reported transaction	Auto Populated
months	Amount (in INR)	Total amount of credit transactions in the 12 months preceding the first reported transaction	Auto Populated
Tatal and	Number of transactions	Number of cash transactions in the 12 months preceding the first reported transaction	Auto Populated
Total cash transactions in last 12 months	Deposit Amount (in INR)	Total credit amount in the 12 months preceding the first reported transaction	Auto Populated
	Withdrawal Amount (in INR)	Total debit amount in cash in the 12 months preceding the first reported transaction	Auto Populated

RE will be required to mention the below details of the fund flow on the reported transactions

#### Table 135: Grounds of Suspicion - Fund Flow (GS1)

Field	Description	Mandatory
Source of Funds	From whom did the concerned entity receive the funds which were reported	Yes
Destination of funds	To whom did the concerned entity send the funds which were reported	Yes

## RE will then be required to add tags to the report depending on suspicions

#### Table 136: Grounds of Suspicion - Tagging (GS1)

Field	Description	Mandatory
Suspicion due to	A choice will need to be made from the 4 main sources of suspicion - Proceeds of crime - Unusual or complex transactions - No economic rationale or bonafide purposes - (Suspicion of) financing of terrorism	
Source of alert	A choice will need to be made from the 10 main sources of STR trigger	Yes
Red Flag IndicatorA choice will need to be made from a list which will be available as a drop down based on source selected above, as per applicable RE category		Yes
Type of SuspicionA choice will need to be made from a high-level dictionary which will be provided, with an option to add a new tag with approval of FIU		Yes

RE will then respond to queries that would be system generated based on the alerts selected above. RE will also add the detailed narration and if available, attachments.

#### Table 137: Grounds of Suspicion: Queries, Attachment and Narration (GS1)

Field	Description	Mandatory
Queries (One or more)	Based on the tags submitted under "Type of suspicion" by the RE, the system would prompt a set of relevant queries for the RE to answer. These queries would help the FIU understand the case better and support the respective LEA.	No



Field	Description	Mandatory
Narration	RE will be required to enter a narration, explaining the RE's point of view, explaining the reasons leading to the suspicion on the entity. This free text will be limited to 20,000 characters and will be expected to have the details of the entity, his suspicious activities and any information which might be relevant to the report	Yes
Attachments	RE will have an option to attach any documents to the report which may help the FIU or the relevant LEA in processing the report. Up to 5 attachments will be allowed to be attached, size of each not exceeding 5MB	Yes

## 2.14 Reporting Formats for Department of Posts

This section covers the reporting formats for Department of Posts. As per the codification provided in Table 1, this will be split into multiple formats covering Banks and MTSS, transaction formats and GoS (for STR reporting).

#### 2.14.1 KYC Formats

This section covers the KYC formats, for both customers and non-customers, to be reported by banks.

2.14.1.1 KYC Profile – Individuals (KC1)

This table provides the format for reporting the KYC profile of individual customers.

Table 138: KYC profile - individuals (KC1)

#	Column Name	Description	Mandatory		
	Individual Details				
1.	First name	First name of the account holder	Yes		
2.	Middle name	Middle name of the account holder	No		
3.	Last name	Last name of the account holder	No, with declaration stating Last name does not exist		
4.	Declaration (If Last name is not available)	Declaration to be provided by RE if Last Name of the account Holder is not available	Yes, if Last name is not available		
5.	Gender	Gender of the account holder	Yes		



#	Column Name	Description	Mandatory
6.	Nationality	Nationality of the account holder	Yes
7.	Name of Father	Account Holder's Father's Name	No
8.	Name of Mother	Account Holder's Mother's Name	No
9.	Spouse/Partner Name	Account Holder's Spouse's/Partner's Name	No
10.	Mobile Number	Mobile number of the account holder	Yes (Threshold)
11.	Alternate Mobile Number	Mobile number of the account holder	No
12.	Telephone Number	Landline Phone Number of the account holder	No
13.	Email ID	E-Mail ID of the account holder	No
14.	Date of Birth	Date of Birth of the account holder	Yes
15.	Primary Address 1	Primary Address 1 as part of primary address.	Yes
16.	Primary Address Locality	Primary Address Locality as part of primary address	Yes
17.	Primary Address Country	Primary Address Country as part of primary address	Yes
		Primary Address Pin Code as part of primary address.	
		Please Note:	
		Portal:	
18.	Primary Address Pin Code	Indian Addresses: The Pin-code will be validated against metadata maintained by FIU and will be available as dropdown.	Yes
		Non-Indian Addresses: The Pin-code will be a free text field and mandatory field will become non-mandatory.	
		Bulk files:	
		Separate fields are provisioned for Indian and Non-Indian addresses.	



#	Column Name	Description	Mandatory
		Primary Address State as part of primary address.	
		Please Note:	
19.	Primary Address State	Portal: Indian Addresses: The State will be validated against metadata maintained by FIU and will be available as dropdown.	Yes
		Non-Indian Addresses: The State will be a free text field and mandatory field will become non-mandatory.	
		Bulk files:	
		Separate fields are provisioned for Indian and Non-Indian addresses.	
		Primary Address District as part of primary address.	
	Primary Address District	Please Note:	
		Portal:	
20.		Indian Addresses: The district will be validated against metadata maintained by FIU and will be available as dropdown.	Yes
		Non-Indian Addresses: The district will be a free text field and mandatory field will become non-mandatory.	
		Bulk files:	
		Separate fields are provisioned for Indian and Non-Indian addresses.	
	Primary Address City / Village / Town	Primary Address City / Village / Town as part of primary address.	
21.		Please Note:	Yes
Ζ1.		Portal:	
		Indian Addresses: The City / Village / Town will be validated against	



#	Column Name	Description	Mandatory
		metadata maintained by FIU and will be available as dropdown.	
		Non-Indian Addresses: The City / Village / Town will be a free text field and mandatory field will become non- mandatory.	
		Bulk files:	
		Separate fields are provisioned for Indian and Non-Indian addresses.	
22.	Secondary Address 1	Secondary Address 1 as part of Secondary address	No
23.	Secondary Address Locality	Secondary Address Locality as part of Secondary address	No
24.	Secondary Address Country	Secondary Address Country as part of Secondary address	No
		Secondary Address Pin Code as part of Secondary address.	
		Please Note:	
		Portal:	
25.	Secondary Address Pin Code	Indian Addresses: The Pin-code will be validated against metadata maintained by FIU and will be available as dropdown.	No
		Non-Indian Addresses: The Pin-code will be a free text field and mandatory field will become non-mandatory.	
		Bulk files:	
		Separate fields are provisioned for Indian and Non-Indian addresses.	
		Secondary Address State as part of Secondary address.	
26.	Secondary Address State	Please Note:	No
		Portal:	



#	Column Name	Description	Mandatory
		Indian Addresses: The Pin-code will be validated against metadata maintained by FIU and will be available as dropdown.	
		Non-Indian Addresses: The Pin-code will be a free text field and mandatory field will become non-mandatory.	
		Bulk files:	
		Separate fields are provisioned for Indian and Non-Indian addresses.	
		Secondary Address District as part of Secondary address.	
		Please Note:	
		Portal:	
27.	Secondary Address District	Indian Addresses: The Pin-code will be validated against metadata maintained by FIU and will be available as dropdown.	No
		Non-Indian Addresses: The Pin-code will be a free text field and mandatory field will become non-mandatory.	
		Bulk files:	
		Separate fields are provisioned for Indian and Non-Indian addresses.	
		Secondary Address City / Village / Town as part of Secondary address.	
		Please Note:	
		Portal:	
28.	Secondary Address City / Village / Town	Indian Addresses: The Pin-code will be validated against metadata maintained by FIU and will be available as dropdown.	No
		Non-Indian Addresses: The Pin-code will be a free text field and mandatory field will become non-mandatory.	



ſ	#	Column Name	Description	Mandatory
			Bulk files:	
			Separate fields are provisioned for Indian and Non-Indian addresses.	

### Individual Identifiers

29.	UCIC	Unique Customer Identification Code	Yes
30.	PAN	PAN of the account holder	Yes (Threshold)
31.	Declaration (If PAN is not available)	Declaration to be provided by RE if PAN of the account Holder is not available	Yes, If PAN is not available
32.	PEKRN	PAN Exempt Investor Category Number of the account holder	No
33.	CKYC number	CKYC Number of the account holder	Yes (Threshold) in case PAN doesn't exist for the customer. No, in case of legacy customers
34.	Declaration (If CKYC is not available)	Declaration to be provided by RE if CKYC Number of the account Holder is not available	Yes, If CKYC is not available
35.	Passport Number	Passport Number of the account holder	Mandatory if the customer is NRE/NRO One out of the 6 (Passport/ NREGA card/ Voter ID/ Driver's License/ NPR/ Identity verified using Aadhaar ID) is mandatory in case both PAN and CKYC are not available. OVD list is subject to the regulatory body of the concerned RE
36.	NREGA Card	NREGA Card number of the account holder	One out of the 6 (Passport/ NREGA card/ Voter ID/ Driver's License/ NPR/ Identity verified using Aadhaar



#	Column Name	Description	Mandatory
			ID) is mandatory in case both PAN and CKYC are not available.
			OVD list is subject to the regulatory body of the concerned RE
37.	Voter ID	Voter ID number of the account holder	One out of the 6 (Passport/ NREGA card/ Voter ID/ Driver's License/ NPR/ Identity verified using Aadhaar ID) is mandatory in case both PAN and CKYC are not available.
			OVD list is subject to the regulatory body of the concerned RE
38.	Drivers License Number	Driver's License ID of the account holder	One out of the 6 (Passport/ NREGA card/ Voter ID/ Driver's License/ NPR/ Identity verified using Aadhaar ID) is mandatory in case both PAN and CKYC are not available.
			OVD list is subject to the regulatory body of the concerned RE
39.	NPR	National Population Registry of the account holder	One out of the 6 (Passport/ NREGA card/ Voter ID/ Driver's License/ NPR/ Identity verified using Aadhaar ID) is mandatory in case both PAN and CKYC are not available.
			OVD list is subject to the regulatory body of the concerned RE



#	Column Name	Description	Mandatory
40.	Identity verified using Aadhaar ID	Identity verified using Aadhaar ID Flag	One out of the 6 (Passport/ NREGA card/ Voter ID/ Driver's License/ NPR/ Identity verified using Aadhaar ID) is mandatory in case both PAN and CKYC are not available.
			OVD list is subject to the regulatory body of the concerned RE
41.	Other Identifier Name	If identifier other than PAN / CKYC / Passport/ NREGA card/ Voter ID/ Driver's License/ NPR/ Identity verified using Aadhaar ID is used for KYC, specify the name of the identifier.	If identifier other than PAN / CKYC / Passport/ NREGA card/ Voter ID/ Driver's License/ NPR/ Identity verified using Aadhaar ID is used for KYC.
42.	Other Identifier Number	If identifier other than PAN / CKYC / Passport/ NREGA card/ Voter ID/ Driver's License/ NPR/ Identity verified using Aadhaar ID is used for KYC, specify the number of the identifier.	If identifier other than PAN / CKYC / Passport/ NREGA card/ Voter ID/ Driver's License/ NPR/ Identity verified using Aadhaar ID is used for KYC.
43.	DIN/DPIN	Director ID number in case the individual is a director	No

### Individual Profile

44.	Customer Type	Type of individual is the customer. If the customer type is selected as 'Other', RE should provide the other customer type	Yes
45.	Other Customer Type	If the customer type is selected as 'Other', then RE needs to enter in this field.	Yes, If the customer type is selected as 'Other'
46.	Customer ID	Customer ID assigned to customer	Yes
47.	Employer Name	Name of the individual's employer	No



#	Column Name	Description	Mandatory
48.	Employer Address 1	Employer Address 1 as part of Address of the employer of the individual	No
49.	Employer Address Locality	Employer Address Locality as part of Address of the employer of the individual	No
50.	Employer Address Country	Employer Address Country as part of Address of the employer of the individual	No
		Employer Address Pin Code as part of Address of the employer of the individual.	
		Please Note:	
		Portal:	
51.	Employer Address Pin Code	Indian Addresses: The Pin-code will be validated against metadata maintained by FIU and will be available as dropdown.	No
		Non-Indian Addresses: The Pin-code will be a free text field.	
		Bulk files:	
		Separate fields are provisioned for Indian and Non-Indian addresses.	
		Employer Address State as part of Address of the employer of the individual.	
		Please Note:	
		Portal:	
52.	Employer Address State	Indian Addresses: The State will be validated against metadata maintained by FIU and will be available as dropdown.	No
		Non-Indian Addresses: The State will be a free text field.	
		Bulk files:	



#	Column Name	Description	Mandatory
		Separate fields are provisioned for Indian and Non-Indian addresses.	
		Employer Address District as part of Address of the employer of the individual.	
		<u>Please Note:</u>	
53.	Employer Address District	Portal: Indian Addresses: The district will be validated against metadata maintained by FIU and will be available as dropdown.	No
		Non-Indian Addresses: The district will be a free text field.	
		Bulk files:	
		Separate fields are provisioned for Indian and Non-Indian addresses.	
		Employer Address City / Village / Town.	
		Please Note:	
		Portal:	
54.	Employer Address City / Village / Town	Indian Addresses: The City / Village / Town will be validated against metadata maintained by FIU and will be available as dropdown.	No
		Non-Indian Addresses: The Pin-code will be a free text field.	
		Bulk files:	
		Separate fields are provisioned for Indian and Non-Indian addresses.	
		Type of Business/Occupation	
55.	Occupation	Individual's business/Occupation (Private Sector, Self Employed, Government sector - Public, Government Sector - Central, Government sector - State Professional,	No



#	Column Name	Description	Mandatory
		Retired, Housewife, Student, Others (Along with a free text field).	
56.	Other Occupation	If Type of Business/Occupation is selected as 'Others', then RE needs to enter in this field.	Yes, If Occupation is selected as 'Others'
57.	Date of Customer On- boarding	Date on which the customer first opened an account with the RE	Yes
58.	Annual Income (INR)	Customer's annual income	No
59.	Customer Risk Level	Risk level assigned to the customer as per last risk assessment (Low/ Medium/ High)	Yes
60.	Date of last KYC / re-KYC	Most recent date on which the KYC of the customer was conducted	Yes
	Account Details	To be filled for every account held by the reported customer within the RE	
61.	Account Type	The type of the account needs to be selected	Yes
62.	Account Number	Account numbers of the account held by the customer.	Yes
63.	Account Status	Status of the account (Active/ Dormant/ Closed/Inactive/Blocked/Frozen)	Yes
64.	Reason for Account Freeze	Specify the reason of Account Freeze	Yes, if Account Status=Frozen
65.	Date of Account Opening	Date of the opening of the account	Yes
66.	Date of Account Closing	Date of closing of the account	Yes, In case of Closed accounts
67.	Branch Code of Account	ID of the branch on which the account was opened	Yes
68.	No Of Debits (In last 12 months)	Number of Debit transactions in the 12 months preceding the first reported transaction	Yes

Total amount of debit transactions in

the 12 months preceding the first

reported transaction

69.

months)

Total Debit Amount (In last 12

Yes



#	Column Name	Description	Mandatory
70.	No Of Credits (In last 12 months)	Number of credit transactions in the 12 months preceding the first reported transaction	Yes
71.	Total Credit Amount (In last 12 months)	Total amount of credit transactions in the 12 months preceding the first reported transaction	Yes
72.	No Of Cash Transaction (In last 12 months)	Number of cash transactions in the 12 months preceding the first reported transaction	Yes
73.	Total Cash Deposit (In last 12 months)	Total credit amount in the 12 months preceding the first reported transaction	Yes
74.	Total Cash Withdrawal (In last 12 months)	Total debit amount in cash in the 12 months preceding the first reported transaction	Yes

Account Person Relation	The customers and non-customers
Account Person Relation	should be linked to the account

75.	Account Number	Will be dropdown of the already entered Account Number in the Account Details	Yes
76.	Relationship Type	How the customer / non-customer is related to the mentioned account number (Primary Account Holder, Secondary Account Holder, Authorised Signatory, Beneficiary, Nominee, Guarantor)	Yes
77.	Individual / Non-Individual	Specify if the KYC of the linked person is individual or non-individual	Yes
78.	Unique Reference Number	Specify the UCIC of the KYC of the linked person	Yes, if the linked person is a customer
79.	Name of non-customer	Specify the name of the non-customer, the details need to be provided as simplified KYC	Yes, if the linked person is a non-customer

## 2.14.1.2 KYC Profile – Non-Individual (KC2)

This table provides the format for reporting the KYC profile of Non-Individual customers.



Table 139: KYC Profile - Non-Individual (KC2)

#	Column Name	Description	Mandatory
	Entity profile		
1.	UCIC	Unique customer ID number	Yes
2.	Entity Name	Name of the Entity	Yes
3.	Mobile Number	Mobile number of the account holder	Yes (Threshold)
4.	Telephone Number	Landline phone number of the entity	No
5.	Email ID	Email ID of the customer	No
6.	Company website	Link to the official company website	No
7.	Address Line1	Address Line1 as part of Trading address of the entity.	Yes
8.	Locality	Locality as part of Trading address of the entity.	Yes
9.	Country	Country as part of Trading address of the entity.	Yes
10.	Pin Code	<ul> <li>Pin Code as part of Trading address of the entity.</li> <li><u>Please Note:</u></li> <li>Portal:</li> <li>Indian Addresses: The Pin-code will be validated against metadata maintained by FIU and will be available as dropdown.</li> <li>Non-Indian Addresses: The Pin-code will be a free text field.</li> <li>Bulk files:</li> <li>Separate fields are provisioned for Indian and Non-Indian addresses.</li> </ul>	Yes
11.	State	State as part of Trading address of the entity. <u>Please Note:</u> Portal:	Yes




#	Column Name	Description	Mandatory
		Indian Addresses: The State will be validated against metadata maintained by FIU and will be available as dropdown.	
		Non-Indian Addresses: The State will be a free text field and mandatory field will become non-mandatory.	
		Bulk files:	
		Separate fields are provisioned for Indian and Non-Indian addresses.	
		District as part of Trading address of the entity.	
		Please Note:	
		Portal:	
12.	District	Indian Addresses: The district will be validated against metadata maintained by FIU and will be available as dropdown.	Yes
		Non-Indian Addresses: The district will be a free text field and mandatory field will become non-mandatory.	
		Bulk files:	
		Separate fields are provisioned for Indian and Non-Indian addresses.	
		City / Village / Town as part of Trading address of the entity.	
		Please Note:	
13.	City / Village / Town	Portal:	
		Indian Addresses: The City / Village / Town will be validated against metadata maintained by FIU and will be available as dropdown.	Yes
		Non-Indian Addresses: The City / Village / Town will be a free text field and	



#	Column Name	Description	Mandatory
		mandatory field will become non- mandatory.	
		Bulk files:	
		Separate fields are provisioned for Indian and Non-Indian addresses.	
14.	Customer Type	What type of entity is the customer (LLC/ Pvt. Limited/ HUF/ Partnership/Etc.) If the customer type is selected as 'Other', RE should provide the other customer type	Yes
15.	Other Customer Type	If the customer type is selected as 'Other', RE should provide the other customer type	Yes, If the customer type is selected as 'Other'
16.	Customer Risk Level	Risk level assigned to the customer as per most recent risk assessment (Low/ Medium/ High)	Yes
17.	On-boarding Date	Date of the onboarding of the account holder	Yes
18.	Last KYC Date	Date of the most recent KYC assessment of the customer	Yes
19.	Date of Incorporation	Date of incorporation of the customer	No
20.	Registered Address Line1	Address Line1 as part of Registered Address of Entity	Yes (Threshold)
21.	Registered Locality	Locality as part of Registered Address of Entity	Yes (Threshold)
22.	Registered Country	Country as part of Registered Address of Entity	Yes (Threshold)
		Pin Code as part of Registered Address of Entity	
23.	Registered Pin Code	Please Note:	Yes (Threshold)
23.		Portal:	· · · · · ·
		Indian Addresses: The Pin-code will be validated against metadata maintained	



#	Column Name	Description	Mandatory
		by FIU and will be available as dropdown.	
		Non-Indian Addresses: The Pin-code will be a free text field.	
		Bulk files:	
		Separate fields are provisioned for Indian and Non-Indian addresses.	
		State as part of Registered Address of Entity	
		Please Note:	
		Portal:	
24.	Registered State	Indian Addresses: The State will be validated against metadata maintained by FIU and will be available as dropdown.	Yes (Threshold)
		Non-Indian Addresses: The State will be a free text field.	
		Bulk files:	
		Separate fields are provisioned for Indian and Non-Indian addresses.	
		District as part of Registered Address of Entity	
		Please Note:	
		Portal:	
25.	Registered District	Indian Addresses: The district will be validated against metadata maintained by FIU and will be available as dropdown.	Yes (Threshold)
		Non-Indian Addresses: The district will be a free text field.	
		Bulk files:	
		Separate fields are provisioned for Indian and Non-Indian addresses.	



#	Column Name	Description	Mandatory
		City / Village / Town as part of Registered Address of Entity	
		Please Note:	
		Portal:	
26.	Registered City / Village / Town	Indian Addresses: The City / Village / Town will be validated against metadata maintained by FIU and will be available as dropdown.	Yes (Threshold)
		Non-Indian Addresses: The City / Village / Town will be a free text field	
		Bulk files:	
		Separate fields are provisioned for Indian and Non-Indian addresses.	
27.	FCRA Status	Whether the account held is registered with FCRA (Yes/ No/ Not Available)	Yes
28.	FCRA Registration Number	FCRA Registration number of the account	Yes, if FCRA status is 'Yes'
29.	FCRA Registration State	State of FCRA registration of the account	Yes, if FCRA status is 'Yes'
30.	Lines of Business	Customer's line of Business	Yes (Threshold)
31.	Declaration (If UBO is not available)	If UBO is available, KYC details should be provided and linked to the Account with Relationship Type as 'UBO' in Account Person Relation or Policy Person Relation If the UBO (Ultimate Beneficiary owners) is not available, a declaration must be provided.	Yes (Threshold), when applicable

# Entity Identifiers

32.	Company ID Type	Dropdown of the Unique ID (CIN / FCRN / LLPIN / FLLPIN / SEBI ID)	Yes, If Company ID Number is entered
33.	Company ID Number	Unique ID Number assigned to the customer (CIN / FCRN / LLPIN / FLLPIN / SEBI ID)	One out of the 5 identifiers (Unique Identification number, GSTIN, PAN, TAN, No



#	Column Name	Description	Mandatory
			identifier available) is mandatory
34.	GSTIN	GST ID number of the entity	One out of the 5 identifiers (Unique Identification number, GSTIN, PAN, TAN, No identifier available) is mandatory
35.	PAN	PAN of the entity	One out of the 5 identifiers (Unique Identification number, GSTIN, PAN, TAN, No identifier available) is mandatory Declaration stating PAN does not exist
36.	Declaration (If PAN is not available)	Declaration to be provided by RE if PAN of the entity is not available	Yes, If PAN is not available
37.	PEKRN	PEKRN of the entity	No
38.	TAN	TAN of the entity	One out of the 5 identifiers (Unique Identification number, GSTIN, PAN, TAN, No identifier available) is mandatory
39.	No identifier available	No identifier available Flag to be checked if No identifier is available for the Entity	One out of the 5 identifiers (Unique Identification number, GSTIN, PAN, TAN, No identifier available) is mandatory Threshold Based mandatory
40.	Other Identifier Name	If identifier other than Unique Identification number, GSTIN, PAN, TAN is used for KYC, specify the name of the identifier.	If identifier other than Unique Identification number, GSTIN, PAN, TAN is used for KYC.



#	Column Name	Description	Mandatory
41.	Other Identifier Number	If identifier other than Unique Identification number, GSTIN, PAN, TAN is used for KYC, specify the number of the identifier.	If identifier other than Unique Identification number, GSTIN, PAN, TAN is used for KYC.
42.	IEC	Import export code of the account holder If IEC is not available, declaration should be provided that it is not available.	No
43.	Declaration (If IEC is not available)	Declaration to be provided by RE if IEC of the entity is not available	Yes, If IEC is not available
	Account Details	To be filled for every account held by the reported customer within the RE	
44.	Account Type	The type of the account needs to be selected	Yes
45.	Account Number	Account numbers of the account held by the customer.	Yes
46.	Account Status	Status of the account (Active/ Dormant/ Closed/Inactive/Blocked/Frozen)	Yes
47.	Reason for Account Freeze	Specify the reason of Account Freeze	Yes, if Account Status=Frozen
48.	Date of Account Opening	Date of the opening of the account	Yes
49.	Date of Account Closing	Date of closing of the account	Yes, In case of Closed accounts
50.	Branch Code of Account	ID of the branch on which the account was opened	Yes
51.	No Of Debits (In last 12 months)	Number of Debit transactions in the 12 months preceding the first reported transaction	Yes
52.	Total Debit Amount (In last 12 months)	Total amount of debit transactions in the 12 months preceding the first reported transaction	Yes
53.	No Of Credits (In last 12 months)	Number of credit transactions in the 12 months preceding the first reported transaction	Yes



#	Column Name	Description	Mandatory
54.	Total Credit Amount (In last 12 months)	Total amount of credit transactions in the 12 months preceding the first reported transaction	Yes
55.	No Of Cash Transaction (In last 12 months)	Number of cash transactions in the 12 months preceding the first reported transaction	Yes
56.	Total Cash Deposit (In last 12 months)	Total credit amount in the 12 months preceding the first reported transaction	Yes
57.	Total Cash Withdrawal (In last 12 months)	Total debit amount in cash in the 12 months preceding the first reported transaction	Yes

## Account Person Relationship

The customers and non-customers should be linked to the account

58.	Account Number	Will be dropdown of the already entered Account Number in the Account Details	Yes
59.	Relationship Type	How the customer / non-customer is related to the mentioned account number (Primary Account Holder, Secondary Account Holder, Authorised Signatory, Beneficiary, Nominee, Guarantor)	Yes
60.	Individual / Non- Individual	Specify if the KYC of the linked person is individual or non-individual	Yes
61.	Unique Reference Number	Specify the UCIC of the KYC of the linked person	Yes, if the linked person is a customer
62.	Name of non- customer	Specify the name of the non-customer, the details need to be provided as simplified KYC	Yes, if the linked person is a non-customer

## 2.14.1.3 KYC Profile – Individuals (KC3)

This table provides the format for reporting the KYC profile of individual customers.



Table 140: KYC profile - individuals (KC3)

#	Column Name	Description	Mandatory
	Individual Details	I	
1.	First name	First name of the account holder	Yes
2.	Middle name	Middle name of the account holder	No
3.	Last name	Last name of the account holder	No, with declaration stating Last name does not exist
4.	Declaration (If Last	Declaration to be provided by RE if Last	Yes, if Last name is not
4.	name is not available)	Name of the account Holder is not available	available
5.	Gender	Gender of the account holder	Yes
6.	Nationality	Nationality of the account holder	Yes
7.	Name of Father	Account Holder's Father's Name	No
8.	Name of Mother	Account Holder's Mother's Name	No
9.	Spouse/Partner Name	Account Holder's Spouse's/Partner's Name	No
10.	Mobile Number	Mobile number of the account holder	Yes (Threshold)
11.	Alternate Mobile Number	Mobile number of the account holder	No
12.	Telephone Number	Landline Phone Number of the account holder	No
13.	Email ID	E-Mail ID of the account holder	No
14.	Date of Birth	Date of Birth of the account holder	Yes
15.	Primary Address 1	Primary Address 1 as part of primary address.	Yes
16.	Primary Address Locality	Primary Address Locality as part of primary address	Yes
17.	Primary Address Country	Primary Address Country as part of primary address	Yes
	Primary Address Pin	Primary Address Pin Code as part of primary address.	Yes
18.	Code	Please Note:	
		Portal:	



#	Column Name	Description	Mandatory
		Indian Addresses: The Pin-code will be validated against metadata maintained by FIU and will be available as dropdown.	
		<b>Non-Indian Addresses:</b> The Pin-code will be a free text field and mandatory field will become non-mandatory.	
		Bulk files:	
		Separate fields are provisioned for Indian and Non-Indian addresses.	
		Primary Address State as part of primary address.	Yes
		Please Note:	
		Portal:	
19.	Primary Address State	Indian Addresses: The State will be validated against metadata maintained by FIU and will be available as dropdown.	
		<b>Non-Indian Addresses:</b> The State will be a free text field and mandatory field will become non-mandatory.	
		Bulk files:	
		Separate fields are provisioned for Indian and Non-Indian addresses.	
		Primary Address District as part of primary address.	Yes
		Please Note:	
		Portal:	
20.	Primary Address District	Indian Addresses: The district will be validated against metadata maintained by FIU and will be available as dropdown.	
		<b>Non-Indian Addresses:</b> The district will be a free text field and mandatory field will become non-mandatory.	
		Bulk files:	



#	Column Name	Description	Mandatory
		Separate fields are provisioned for Indian and Non-Indian addresses.	
		Primary Address City / Village / Town as part of primary address. <u>Please Note:</u>	Yes
		Portal:	
21.	Primary Address City / Village / Town	Indian Addresses: The City / Village / Town will be validated against metadata maintained by FIU and will be available as dropdown.	
		<b>Non-Indian Addresses:</b> The City / Village / Town will be a free text field and mandatory field will become non-mandatory.	
		Bulk files:	
		Separate fields are provisioned for Indian and Non-Indian addresses.	
22.	Secondary Address 1	Secondary Address 1 as part of Secondary address	No
23.	Secondary Address Locality	Secondary Address Locality as part of Secondary address	No
24.	Secondary Address Country	Secondary Address Country as part of Secondary address	No
		Secondary Address Pin Code as part of Secondary address.	No
		Please Note:	
		Portal:	
25.	Secondary Address Pin Code	Indian Addresses: The Pin-code will be validated against metadata maintained by FIU and will be available as dropdown.	
		<b>Non-Indian Addresses:</b> The Pin-code will be a free text field and mandatory field will become non-mandatory.	
		Bulk files:	



#	Column Name	Description	Mandatory
		Separate fields are provisioned for Indian and Non-Indian addresses.	
		Secondary Address State as part of Secondary address. <u>Please Note:</u>	No
		Portal:	
26.	Secondary Address State	Indian Addresses: The Pin-code will be validated against metadata maintained by FIU and will be available as dropdown.	
		Non-Indian Addresses: The Pin-code will be a free text field and mandatory field will become non-mandatory.	
		Bulk files:	
		Separate fields are provisioned for Indian and Non-Indian addresses.	
		Secondary Address District as part of Secondary address.	No
		Please Note:	
		Portal:	
27.	Secondary Address District	Indian Addresses: The Pin-code will be validated against metadata maintained by FIU and will be available as dropdown.	
		Non-Indian Addresses: The Pin-code will be a free text field and mandatory field will become non-mandatory.	
		Bulk files:	
		Separate fields are provisioned for Indian and Non-Indian addresses.	
	Secondary Address City	Secondary Address City / Village / Town as part of Secondary address.	No
28.	/ Village / Town	Please Note:	
		Portal:	



#	Column Name	Description	Mandatory
		Indian Addresses: The Pin-code will be validated against metadata maintained by FIU and will be available as dropdown.	
		Non-Indian Addresses: The Pin-code will be a free text field and mandatory field will become non-mandatory.	
		Bulk files:	
		Separate fields are provisioned for Indian and Non-Indian addresses.	

## Individual Identifiers

29.	UCIC	Unique Customer Identification Code	Yes
30.	PAN	PAN of the account holder	Yes (Threshold)
31.	Declaration (If PAN is not available)	Declaration to be provided by RE if PAN of the account Holder is not available	Yes, If PAN is not available
32.	PEKRN	PAN Exempt Investor Category Number of the account holder	No
33.	CKYC number	CKYC Number of the account holder	Yes (Threshold) in case PAN doesn't exist for the customer. No, in case of legacy customers
34.	Declaration (If CKYC is not available)	Declaration to be provided by RE if CKYC Number of the account Holder is not available	Yes, If CKYC is not available
35.	Passport Number	Passport Number of the account holder	Mandatory if the customer is NRE/NRO One out of the 6 (Passport/ NREGA card/ Voter ID/ Driver's License/ NPR/ Identity verified using Aadhaar ID) is mandatory in case both PAN and CKYC are not available.



#	Column Name	Description	Mandatory
			OVD list is subject to the regulatory body of the concerned RE
36.	NREGA Card	NREGA Card number of the account holder	One out of the 6 (Passport/ NREGA card/ Voter ID/ Driver's License/ NPR/ Identity verified using Aadhaar ID) is mandatory in case both PAN and CKYC are not available.
			OVD list is subject to the regulatory body of the concerned RE
37.	Voter ID	Voter ID number of the account holder	One out of the 6 (Passport/ NREGA card/ Voter ID/ Driver's License/ NPR/ Identity verified using Aadhaar ID) is mandatory in case both PAN and CKYC are not available. OVD list is subject to the regulatory body of the concerned RE
38.	Drivers License Number	Driver's License ID of the account holder	One out of the 6 (Passport/ NREGA card/ Voter ID/ Driver's License/ NPR/ Identity verified using Aadhaar ID) is mandatory in case both PAN and CKYC are not available.
			OVD list is subject to the regulatory body of the concerned RE
39.	NPR	National Population Registry of the account holder	One out of the 6 (Passport/ NREGA card/ Voter ID/ Driver's License/ NPR/ Identity



#	Column Name	Description	Mandatory
			verified using Aadhaar ID) is mandatory in case both PAN and CKYC are not available. OVD list is subject to the regulatory body of the concerned RE
40.	Identity verified using Aadhaar ID	Identity verified using Aadhaar ID Flag	One out of the 6 (Passport/ NREGA card/ Voter ID/ Driver's License/ NPR/ Identity verified using Aadhaar ID) is mandatory in case both PAN and CKYC are not available. OVD list is subject to the regulatory body of the concerned RE
41.	DIN/DPIN	Director ID number in case the individual is a director	No

# Individual Profile

42.	Customer Type	Type of individual is the customer. If the customer type is selected as 'Other', RE should provide the other customer type	Yes
43.	Other Customer Type	If the customer type is selected as 'Other', then RE needs to enter in this field.	Yes, If the customer type is selected as 'Other'
44.	Customer ID	Customer ID assigned to customer	Yes
45.	Employer Name	Name of the individual's employer	No
46.	Employer Address 1	Employer Address 1 as part of Address of the employer of the individual	No
47.	Employer Address Locality	Employer Address Locality as part of Address of the employer of the individual	No
48.	Employer Address Country	Employer Address Country as part of Address of the employer of the individual	No



#	Column Name	Description	Mandatory
		Employer Address Pin Code as part of Address of the employer of the individual.	No
		Please Note:	
		Portal:	
49.	Employer Address Pin Code	Indian Addresses: The Pin-code will be validated against metadata maintained by FIU and will be available as dropdown.	
		Non-Indian Addresses: The Pin-code will be a free text field.	
		Bulk files:	
		Separate fields are provisioned for Indian and Non-Indian addresses.	
		Employer Address State as part of Address of the employer of the individual.	No
		Please Note:	
		Portal:	
50.	Employer Address State	Indian Addresses: The State will be validated against metadata maintained by FIU and will be available as dropdown.	
		Non-Indian Addresses: The State will be a free text field.	
		Bulk files:	
		Separate fields are provisioned for Indian and Non-Indian addresses.	
		Employer Address District as part of Address of the employer of the individual.	No
		Please Note:	
	Employer Address	Portal:	
51.	District	Indian Addresses: The district will be validated against metadata maintained by FIU and will be available as dropdown.	
		Non-Indian Addresses: The district will be a free text field.	



#	Column Name	Description	Mandatory
		Bulk files:	
		Separate fields are provisioned for Indian and Non-Indian addresses.	
		Employer Address City / Village / Town.	No
		Please Note:	
		Portal:	
52.	Employer Address City / Village / Town	Indian Addresses: The City / Village / Town will be validated against metadata maintained by FIU and will be available as dropdown.	
		<b>Non-Indian Addresses:</b> The Pin-code will be a free text field.	
		Bulk files:	
		Separate fields are provisioned for Indian and Non-Indian addresses.	
		Type of Business/Occupation	
53.	Occupation	Individual's business/Occupation (Private Sector, Self Employed, Government sector - Public, Government Sector - Central, Government sector - State Professional, Retired, Housewife, Student, Others (Along with a free text field).	No
54.	Other Occupation	If Type of Business/Occupation is selected as 'Others', then RE needs to enter in this field.	Yes, If Occupation is selected as 'Others'
55.	Date of Customer On- boarding	Date on which the customer first opened an account with the RE	Yes
56.	Annual Income (INR)	Customer's annual income	No
57.	Customer Risk Level	Risk level assigned to the customer as per last risk assessment (Low/ Medium/ High)	Yes
58.	Date of last KYC / re- KYC	Most recent date on which the KYC of the customer was conducted	Yes
	Policy Profile	To be filled for every Policy held by the reported customer within the RE	



#	Column Name	Description	Mandatory
59.	Policy Type	Type of policy of all the policies held by the customer	Yes
60.	Policy Number	Policy Numbers of all the policies held by the customer	Yes
61.	Policy Status	Status of the policy (Active, Dormant, Closed)	Yes
62.	Date of policy opening	Starting date of the policy	Yes
63.	Date of policy closing	Closing date of the policy	Yes, In case of closed accounts
64.	Branch code of policy	Branch ID where policy was started	Yes
65.	Mandate Account Number	Account number related to the policy, which pays the premium	Yes
66.	Mandate Account IFSC	Account IFSC of the account related to the policy, which pays the premium	Yes
67.	Mandate Account Number Name	Account Name related to the policy, which pays the premium	Yes
68.	No Of Debits (In last 12 months)	Number of Debit transactions in the 12 months preceding the first reported transaction	Yes
69.	Total Debit Amount (In last 12 months)	Total amount of debit transactions in the 12 months preceding the first reported transaction	Yes
70.	No Of Credits (In last 12 months)	Number of credit transactions in the 12 months preceding the first reported transaction	Yes
71.	Total Credit Amount (In last 12 months)	Total amount of credit transactions in the 12 months preceding the first reported transaction	Yes
72.	No Of Cash Transaction (In last 12 months)	Number of cash transactions in the 12 months preceding the first reported transaction	Yes
73.	Total Cash Deposit (In last 12 months)	Total credit amount in the 12 months preceding the first reported transaction	Yes
74.	Total Cash Withdrawal (In last 12 months)	Total debit amount in cash in the 12 months preceding the first reported transaction	Yes



#	Column Name	Description	Mandatory
	Policy Person Relationship	The customers and non-customers should be linked to the policy	
75.	Policy Number	Policy Numbers of all the policies held by the customer	Yes
76.	Relationship Type	How the customer / non-customer is related to the mentioned Policy number (Primary Account Holder, Secondary Account Holder, Authorised Signatory, Beneficiary, Nominee, Guarantor)	Yes
77.	Individual / Non- Individual	Specify if the KYC of the linked person is individual or non-individual	Yes
78.	Unique Reference Number	Specify the UCIC of the KYC of the linked person	Yes, if the linked person is a customer
79.	Name of non-customer	Specify the name of the non-customer, the details need to be provided as simplified KYC	Yes, if the linked person is a non-customer

# 2.14.1.4 KYC Profile – Entities (KC4)

This table provides the format for reporting the KYC profile of entities customers.

#### Table 141: KYC Profile - Entities (KC4)

#	Column Name	Description	Mandatory
	Entity profile		

1.	UCIC	Unique customer ID number	Yes
2.	Entity Name	Name of the Entity	Yes
3.	Mobile Number	Mobile number of the account holder	Yes (Threshold)
4.	Telephone Number	Landline phone number of the entity	No
5.	Email ID	Email ID of the customer	No
6.	Company website	Link to the official company website	No



#	Column Name	Description	Mandatory
7.	Address Line1	Address Line1 as part of Trading address of the entity.	Yes
8.	Locality	Locality as part of Trading address of the entity.	Yes
9.	Country	Country as part of Trading address of the entity.	Yes
		Pin Code as part of Trading address of the entity.	
		Please Note:	
		Portal:	
10.	Pin Code	Indian Addresses: The Pin-code will be validated against metadata maintained by FIU and will be available as dropdown.	Yes
		Non-Indian Addresses: The Pin-code will be a free text field.	
		Bulk files:	
		Separate fields are provisioned for Indian and Non-Indian addresses.	
		State as part of Trading address of the entity.	
		Please Note:	
		Portal:	
11.	State	Indian Addresses: The State will be validated against metadata maintained by FIU and will be available as dropdown.	Yes
		Non-Indian Addresses: The State will be a free text field and mandatory field will become non-mandatory.	
		Bulk files:	
		Separate fields are provisioned for Indian and Non-Indian addresses.	



#	Column Name	Description	Mandatory
		District as part of Trading address of the entity. Please Note:	
		Portal:	
12.	District	Indian Addresses: The district will be validated against metadata maintained by FIU and will be available as dropdown.	Yes
		Non-Indian Addresses: The district will be a free text field and mandatory field will become non-mandatory.	
		Bulk files:	
		Separate fields are provisioned for Indian and Non-Indian addresses.	
		City / Village / Town as part of Trading address of the entity.	
		Please Note:	
		Portal:	
13.	City / Village / Town	Indian Addresses: The City / Village / Town will be validated against metadata maintained by FIU and will be available as dropdown.	Yes
		<b>Non-Indian Addresses:</b> The City / Village / Town will be a free text field and mandatory field will become non- mandatory.	
		Bulk files:	
		Separate fields are provisioned for Indian and Non-Indian addresses.	
14.	Customer Type	What type of entity is the customer (LLC/ Pvt. Limited/ HUF/ Partnership/Etc.)	Yes
14.	Customer Type	If the customer type is selected as 'Other', RE should provide the other customer type	Yes



#	Column Name	Description	Mandatory
15.	Other Customer Type	If the customer type is selected as 'Other', RE should provide the other customer type	Yes, If the customer type is selected as 'Other'
16.	Customer Risk Level	Risk level assigned to the customer as per most recent risk assessment (Low/ Medium/ High)	Yes
17.	On-boarding Date	Date of the onboarding of the account holder	Yes
18.	Last KYC Date	Date of the most recent KYC assessment of the customer	Yes
19.	Date of Incorporation	Date of incorporation of the customer	No
20.	Registered Address Line1	Address Line1 as part of Registered Address of Entity	Yes (Threshold)
21.	Registered Locality	Locality as part of Registered Address of Entity	Yes (Threshold)
22.	Registered Country	Country as part of Registered Address of Entity	Yes (Threshold)
23.	Registered Pin Code	<ul> <li>Pin Code as part of Registered Address of Entity</li> <li><u>Please Note:</u></li> <li>Portal:</li> <li>Indian Addresses: The Pin-code will be validated against metadata maintained by FIU and will be available as dropdown.</li> <li>Non-Indian Addresses: The Pin-code will be a free text field.</li> <li>Bulk files:</li> <li>Separate fields are provisioned for Indian and Non-Indian addresses.</li> </ul>	Yes (Threshold)
24.	Registered State	State as part of Registered Address of Entity <u>Please Note:</u>	Yes (Threshold)



#	Column Name	Description	Mandatory
		Portal: Indian Addresses: The State will be validated against metadata maintained by FIU and will be available as dropdown. Non-Indian Addresses: The State will be	
		a free text field. <b>Bulk files:</b>	
		Separate fields are provisioned for Indian and Non-Indian addresses.	
		District as part of Registered Address of Entity	
		<u>Please Note:</u> Portal:	
25.	Registered District	Indian Addresses: The district will be validated against metadata maintained by FIU and will be available as dropdown.	Yes (Threshold)
		Non-Indian Addresses: The district will be a free text field.	
		Bulk files:	
		Separate fields are provisioned for Indian and Non-Indian addresses.	
		City / Village / Town as part of Registered Address of Entity	
		Please Note:	
		Portal:	
26.	Registered City / Village / Town	Indian Addresses: The City / Village / Town will be validated against metadata maintained by FIU and will be available as dropdown.	Yes (Threshold)
		<b>Non-Indian Addresses:</b> The City / Village / Town will be a free text field	
		Bulk files:	



#	Column Name	Description	Mandatory
		Separate fields are provisioned for Indian and Non-Indian addresses.	
27.	FCRA Status	Whether the account held is registered with FCRA (Yes/ No/ Not Available)	Yes
28.	FCRA Registration Number	FCRA Registration number of the account	Yes, if FCRA status is 'Yes'
29.	FCRA Registration State	State of FCRA registration of the account	Yes, if FCRA status is 'Yes'
30.	Lines of Business	Customer's line of Business	Yes (Threshold)
31.	Declaration (If UBO is not available)	If UBO is available, KYC details should be provided and linked to the Account with Relationship Type as 'UBO' in Account Person Relation or Policy Person Relation If the UBO (Ultimate Beneficiary owners) is not available, a declaration must be provided.	Yes (Threshold), when applicable

## **Entity Identifiers**

32.	Company ID Type	Dropdown of the Company ID Type (CIN / FCRN / LLPIN / FLLPIN / SEBI ID)	Yes, If Company ID Number is entered
33.	Company ID Number	Unique ID Number assigned to the customer (CIN / FCRN / LLPIN / FLLPIN / SEBI ID)	One out of the 5 identifiers (Unique Identification number, GSTIN, PAN, TAN, No identifier available) is mandatory
34.	GSTIN	GST ID number of the entity	One out of the 5 identifiers (Unique Identification number, GSTIN, PAN, TAN, No identifier available) is mandatory
35.	PAN	PAN of the entity	One out of the 5 identifiers (Unique Identification number, GSTIN, PAN, TAN, No



#	Column Name	Description	Mandatory
			identifier available) is mandatory
			Declaration stating PAN does not exist
36.	Declaration (If PAN is not available)	Declaration to be provided by RE if PAN of the entity is not available	Yes, If PAN is not available
37.	PEKRN	PEKRN of the entity	No
38.	TAN	TAN of the entity	One out of the 5 identifiers (Unique Identification number, GSTIN, PAN, TAN, No identifier available) is mandatory
39.	No identifier available	No identifier available Flag to be checked if No identifier is available for the Entity	One out of the 5 identifiers (Unique Identification number, GSTIN, PAN, TAN, No identifier available) is mandatory Threshold Based
			mandatory
40.	IEC	Import export code of the account holder If IEC is not available, declaration should be provided that it is not available.	No
41.	Declaration (If IEC is not available)	Declaration to be provided by RE if IEC of the entity is not available	Yes, If IEC is not available
	Policy Profile	To be filled for every Policy held by the reported customer within the RE	
42.	Policy Type	Type of policy of all the policies held by the customer	Yes
43.	Policy Number	Policy Numbers of all the policies held by the customer	Yes
44.	Policy Status	Status of the policy (Active, Dormant,	Yes

Closed)



#	Column Name	Description	Mandatory
45.	Date of policy opening	Starting date of the policy	Yes
46.	Date of policy closing	Closing date of the policy	Yes, In case of closed accounts
47.	Branch code of policy	Branch ID where policy was started	Yes
48.	Mandate Account Number	Account number related to the policy, which pays the premium	Yes
49.	Mandate Account IFSC	Account IFSC of the account related to the policy, which pays the premium	Yes
50.	Mandate Account Holder Name	Account Name related to the policy, which pays the premium	Yes
51.	No Of Debits (In last 12 months)	Number of Debit transactions in the 12 months preceding the first reported transaction	Yes
52.	Total Debit Amount (In last 12 months)	Total amount of debit transactions in the 12 months preceding the first reported transaction	Yes
53.	No Of Credits (In last 12 months)	Number of credit transactions in the 12 months preceding the first reported transaction	Yes
54.	Total Credit Amount (In last 12 months)	Total amount of credit transactions in the 12 months preceding the first reported transaction	Yes
55.	No Of Cash Transaction (In last 12 months)	Number of cash transactions in the 12 months preceding the first reported transaction	Yes
56.	Total Cash Deposit (In last 12 months)	Total credit amount in the 12 months preceding the first reported transaction	Yes
57.	Total Cash Withdrawal (In last 12 months)	Total debit amount in cash in the 12 months preceding the first reported transaction	Yes
	Policy Person Relationship	The customers and non-customers should be linked to the policy	



#	Column Name	Description	Mandatory
58.	Policy Number	Policy Numbers of all the policies held by the customer	Yes
59.	Relationship Type	How the customer / non-customer is related to the mentioned policy number (Life Assured / Proposer / Beneficiary / Assignee)	Yes
60.	Individual / Non- Individual	Specify if the KYC of the linked person is individual or non-individual	Yes
61.	Unique Reference Number	Specify the UCIC of the KYC of the linked person	Yes, if the linked person is a customer
62.	Name of non- customer	Specify the name of the non-customer, the details need to be provided as simplified KYC	Yes, if the linked person is a non-customer

### 2.14.1.5 KYC Profile – Individual Non-Customers (KCS1)

This table provides the format for reporting the KYC profile of individuals who are not the customers of the RE.

#	Column Name	Description	Mandatory
1.	First Name	First name of the individual	Yes
2.	Middle Name	Middle name of the individual	No
3.	Last Name	Last name of the individual	No
4.	Declaration (If Last name is not available)	Declaration to be provided by RE if Last Name of the individual is not available	Yes, if Last name is not available
5.	Date of Birth	Date of Birth of the individual	No
6.	PAN	PAN of the account	No
7.	Declaration (If PAN is not available)	Declaration to be provided by RE if PAN of the individual is not available	Yes, If PAN is not available
8.	PEKRN	PAN Exempt Investor Category Number of the individual	No
9.	CKYC Number	CKYC Number of the Individual	No



#	Column Name	Description	Mandatory
			Declaration stating CKYC Number does not exist
10.	Declaration (If CKYC is not available)	Declaration to be provided by RE if CKYC Number of the individual is not available	Yes, If CKYC is not available
11.	Passport Number	Passport Number of the individual	No
12.	NREGA Card	NREGA Card number of the individual	No
13.	Voter ID	Voter ID number of the individual	No
14.	Drivers License Number	Driver's License ID of the individual	No
15.	NPR	National Population Registry of the individual	No
16.	Identity verified using Aadhaar ID	Identity verified using Aadhaar ID Flag	No
17.	DIN / DPIN	Director ID number in case the individual is a director	No
18.	Address Line1	Address Line1 as part of Individual's Address	No
19.	Locality	Locality as part of Individual's Address	No
20.	Country	Country as part of Individual's Address	No
21.	Pin Code	<ul> <li>Pin Code as part of Individual's Address</li> <li><u>Please Note:</u></li> <li>Portal:</li> <li>Indian Addresses: The Pin-code will be validated against metadata maintained by FIU and will be available as dropdown.</li> <li>Non-Indian Addresses: The Pin-code will be a free text field.</li> <li>Bulk files:</li> <li>Separate fields are provisioned for Indian and Non-Indian addresses.</li> </ul>	No
22.	State	State as part of Individual's Address	No



#	Column Name	Description	Mandatory
		Please Note:	
		Portal:	
		Indian Addresses: The State will be validated against metadata maintained by FIU and will be available as dropdown.	
		<b>Non-Indian Addresses:</b> The State will be a free text field and mandatory field will become non-mandatory.	
		Bulk files:	
		Separate fields are provisioned for Indian and Non-Indian addresses.	
		District as part of Individual's Address	
		Please Note:	
	District	Portal:	
23.		Indian Addresses: The district will be validated against metadata maintained by FIU and will be available as dropdown.	No
		Non-Indian Addresses: The district will be a free text field and mandatory field will become non-mandatory.	
		Bulk files:	
		Separate fields are provisioned for Indian and Non-Indian addresses.	
		City / Village / Town as part of Individual's Address	
		Please Note:	
		Portal:	
24.	City / Village / Town	Indian Addresses: The City / Village / Town will be validated against metadata maintained by FIU and will be available as dropdown.	No
		Non-Indian Addresses: The City / Village / Town will be a free text field and	



#	Column Name	Description	Mandatory
		mandatory field will become non- mandatory.	
		Bulk files:	
		Separate fields are provisioned for Indian and Non-Indian addresses.	
25.	Secondary Address Line1	Address Line1 as part of Secondary Address of Entity	No
26.	Locality	Locality as part of Secondary Address of Entity	No
27.	Country	Country as part of Secondary Address of Entity	No
		Pin Code as part of Secondary Address of Entity	
		Please Note:	
		Portal:	
28.	Pin Code	Indian Addresses: The Pin-code will be validated against metadata maintained by FIU and will be available as dropdown.	No
		Non-Indian Addresses: The Pin-code will be a free text field.	
		Bulk files:	
		Separate fields are provisioned for Indian and Non-Indian addresses.	
		State as part of Secondary Address of Entity	
		Please Note:	
		Portal:	
29.	State	Indian Addresses: The State will be validated against metadata maintained by FIU and will be available as dropdown.	No
		Non-Indian Addresses: The State will be a free text field.	



#	Column Name	Description	Mandatory
		Bulk files: Separate fields are provisioned for Indian and Non-Indian addresses.	
		District as part of Secondary Address of Entity	
		Please Note:	
		Portal:	
30.	District	Indian Addresses: The district will be validated against metadata maintained by FIU and will be available as dropdown.	No
		Non-Indian Addresses: The district will be a free text field.	
		Bulk files:	
		Separate fields are provisioned for Indian and Non-Indian addresses.	
		City / Village / Town as part of Individual's Address	
		Please Note:	
		Portal:	
31.	City / Village / Town	Indian Addresses: The City / Village / Town will be validated against metadata maintained by FIU and will be available as dropdown.	No
		<b>Non-Indian Addresses:</b> The City / Village / Town will be a free text field	
		Bulk files:	
		Separate fields are provisioned for Indian and Non-Indian addresses.	
32.	Mobile Number	Mobile number of the individual	No

2.14.1.6 KYC Profile – Non-Individual Non-Customers (KCS2)

This table provides the format for reporting the KYC profile of non-individuals who are not the customers of the RE.

Table 143: KYC profile - Non-Individual I	Non-Customers
---	---------------

#	Column Name	Description	Mandatory
1.	Full Name	Full legal name of the Entity	Yes
2.	Company ID Type	Dropdown of Company ID Type (CIN/ FCRN/ LLPIN/ FLLPIN)	Yes, If Company ID Number is entered
3.	Company ID Number	Unique Company Identification number of the entity	No
4.	GSTIN	GSTIN of the entity	No
5.	PAN	PAN of the account holder	No
6.	Declaration (If PAN is not available)	Declaration to be provided by RE if PAN of the Entity is not available	Yes, If PAN is not available
7.	PEKRN	PAN Exempt Investor Category Number of the Entity	No
8.	Registered Address Line1	Address Line1 as part of Registered Address of Entity	No
9.	Locality	Locality as part of Registered Address of Entity	No
10.	Country	Country as part of Registered Address of Entity	No
		Pin Code as part of Registered Address of Entity	
		Please Note:	
		Portal:	
11.	Pin Code	Indian Addresses: The Pin-code will be validated against metadata maintained by FIU and will be available as dropdown.	No
		Non-Indian Addresses: The Pin-code will be a free text field.	
		Bulk files:	
		Separate fields are provisioned for Indian and Non-Indian addresses.	
12.	State	State as part of Registered Address of Entity	No



#	Column Name	Description	Mandatory
		Please Note:	
		Portal:	
		Indian Addresses: The State will be validated against metadata maintained by FIU and will be available as dropdown.	
		Non-Indian Addresses: The State will be a free text field.	
		Bulk files:	
		Separate fields are provisioned for Indian and Non-Indian addresses.	
		District as part of Registered Address of Entity	
		Please Note:	
		Portal:	
13.	District	Indian Addresses: The district will be validated against metadata maintained by FIU and will be available as dropdown.	No
		Non-Indian Addresses: The district will be a free text field.	
		Bulk files:	
		Separate fields are provisioned for Indian and Non-Indian addresses.	
		City / Village / Town as part of Registered Address of Entity	
		Please Note:	
		Portal:	
14.	City / Village / Town	Indian Addresses: The City / Village / Town will be validated against metadata maintained by FIU and will be available as dropdown.	No
		Non-Indian Addresses: The City / Village / Town will be a free text field	



_



#	Column Name	Description	Mandatory
		Separate fields are provisioned for Indian and Non-Indian addresses.	
		District as part of Secondary Address of Entity	
		Please Note:	
		Portal:	
20.	District	Indian Addresses: The district will be validated against metadata maintained by FIU and will be available as dropdown.	No
		Non-Indian Addresses: The district will be a free text field.	
		Bulk files:	
		Separate fields are provisioned for Indian and Non-Indian addresses.	
		City / Village / Town as part of Entity Address	
		Please Note:	
		Portal:	
21.	City / Village / Town	Indian Addresses: The City / Village / Town will be validated against metadata maintained by FIU and will be available as dropdown.	No
		Non-Indian Addresses: The City / Village / Town will be a free text field	
		Bulk files:	
		Separate fields are provisioned for Indian and Non-Indian addresses.	
22.	Mobile Number	Mobile number of the account holder (Option available to add multiple values)	No



### 2.14.2 Transaction Formats

### 2.14.2.1 Cash at ATM (TC1)

This transaction format / template will be filled in the scenario the RE wishes to report a cash transaction conducted at an ATM/CDM.

#	Column Name	Description	Mandatory
1.	Relationship Flag	Flag Indicating the relationship the entity in the report maintains with the RE (Customer/Non-Customer)	Yes
2.	ATM ID/ CAM ID	ID of the ATM from which cash was withdrawn	No
3.	Transaction ID	Unique Transaction ID	Yes
4.	Switch provider Transaction ID (If applicable)	Unique Transaction ID	No
5.	Transaction Amount	Amount Deposited / Withdrawn	Yes
6.	Deposit/Withdrawal	Whether the reported transaction was a deposit or a withdrawal	Yes
7.	Transaction Date	Date of the transaction	Yes
8.	Transaction Time	Time of the transaction	No
9.	Account Number	Account Number(s) on which the reported transaction(s) took place	Yes, only for customers
10.	Card Number	Card number of the card used to conduct transaction	Yes, only for customers
11.	Card Type	Type of card used to conduct transaction (Credit/Debit/Forex/Gift/Prepaid)	No
12.	Card Issuing Bank	Issuing Bank of the card used to conduct transaction	Yes (Threshold), only for non- customers
13.	Card Issuing Country	Country in which the card was issued	Yes (Threshold), only for non- customers
14.	Transaction Status	Whether the transaction was successful	Yes

#### Table 144: Cash at ATM (TC1)



#	Column Name	Description	Mandatory
15.	Branch Code of Account	Branch code of the account	Yes, only for customers

### 2.14.2.2 Cash at Branch (TC2)

This transaction profile will be filled in the scenario the RE wishes to report a cash transaction conducted at a branch.

#	Column Name	Description	Mandatory
1.	Relationship Flag	Flag Indicating the relationship the entity in the report maintains with the RE (Customer/Non-Customer)	Yes
2.	Transaction ID	Unique Transaction ID (It is inferred same as Receipt No. in case of Insurance RE)	Yes
3.	Transaction Date	Date of the transaction	Yes
4.	Transaction Time	Time of the transaction	No
5.	Account Number	Account Number(s) on which the reported transaction(s) took place. (Policy No. will be use in the case of Insurance RE)	Yes, for customers
6.	Transaction Amount	Amount Withdrawn/Deposited	Yes
7.	Deposit/Withdrawal	<ul> <li>Whether the reported transaction was a deposit or a withdrawal.</li> <li>For Insurance RE- Deposit and Withdrawal can be inferred for the following:</li> <li>Deposit: Premium Payment, Repayment of Loan.</li> <li>Withdrawal: Disbursement of Loan / all Claims / Survival Benefits/Surrender.</li> </ul>	Yes
8.	Non-customer Reference Number	Identify the non-customer details	Yes, for Non- customers
9.	Instrument Type	What instrument Channel or Mode of Payment was used to conduct the transaction (Cash, DD, Cheque, Card)	Yes

#### Table 145: Cash at Branch (TC2)



#	Column Name	Description	Mandatory
10.	Instrument ID	ID of the instrument used to conduct the transaction	Yes, if the instrument type is Card
11.	Transaction Branch Code	ID of the branch where the transaction was conducted	Yes
12.	Third party PAN (Non-Customer)	PAN of the entity conducting the transaction in the case where the entity is not a customer of the RE	Yes, for Non- customers
13.	Declaration (If Third party PAN is not available)	Declaration to be provided by RE if Third party PAN is not available	Yes, If PAN is not available
14.	Branch Code of Account	Branch code of the account	Yes, for customers

### 2.14.2.3 NEFT/RTGS payment (TS1)

This transaction profile will be filled in the scenario the RE wishes to report a NEFT/RTGS payment

### Table 146: NEFT/RTGS Payment (TS1)

#	Column Name	Description	Mandatory
1.	Relationship Flag	Flag Indicating the position of the customer in the reported transaction (Sender/Receiver)	Yes
2.	Transaction Date	Date of the transaction	Yes
3.	Transaction Time	Time of the transaction	No
4.	Transaction ID	Unique Transaction ID	Yes
5.	Sender Name	Name of the entity sending the reported funds. Non mandatory in case the transaction type is incoming.	Yes, for Outgoing / Sender Flag
6.	Beneficiary Name	Name of the entity receiving the reported funds	Yes
7.	Sender IFSC	IFSC Code of the sender of the reported funds. Non mandatory in case the transaction type is incoming.	Yes, for Outgoing / Sender Flag
8.	Sender Account Number	Account number of the entity sending the reported funds. Non mandatory in case the transaction type is incoming.	Yes, for Outgoing / Sender Flag



#	Column Name	Description	Mandatory
9.	Beneficiary IFSC	IFSC code of the receiver of the reported funds	Yes
10.	Beneficiary Account Number	Account number of the entity receiving the reported funds	Yes
11.	Transaction Type	Whether transaction was an incoming or an outgoing transaction.	Debit / Credit Automatically populated based on Relationship Flag. Debit for Relationship Flag = Sender and Credit for Relationship Flag = Receiver
12.	Transaction Amount	Amount of the transaction	Yes
13.	Narration	Purpose of the transaction	No

# 2.14.2.4 IMPS payment (TS2)

This transaction profile will be filled in the scenario the RE wishes to report an IMPS payment.

#### Table 147: IMPS Payment (TS2)

#	Column Name	Description	Mandatory
1.	Relationship Flag	Flag Indicating the position of the customer in the reported transaction (Sender/Receiver)	Yes
2.	Transaction ID	Unique Transaction ID	Yes
3.	Transaction Date	Date of the transaction	Yes
4.	Transaction Time	Time of the transaction	No
5.	Sender Name	Name of the entity sending the reported funds	No



#	Column Name	Description	Mandatory
6.	Beneficiary Name	Name of the entity receiving the reported funds	No
7.	Sender Mobile Number	Mobile number of the sender of the reported funds	OUTGOING – Either Sender Mobile Number or Sender account number is mandatory INCOMING – Neither Mobile Number nor Account number are mandatory
8.	Beneficiary Mobile Number	Mobile number of the beneficiary of the reported funds	One of the two, Beneficiary Mobile Number or Beneficiary Account number is mandatory
9.	Sender Account Number	Account number of the sender of the reported funds	OUTGOING – Either Sender Mobile Number or Sender account number is mandatory INCOMING – Neither Mobile Number nor Account number are mandatory
10.	Sender IFSC	Account IFSC Code of the sender of the reported funds	No
11.	Beneficiary Account Number	Account Number of the receiver of the reported funds	One of the two, Beneficiary Mobile Number or Beneficiary Account number is mandatory



#	Column Name	Description	Mandatory
12.	Beneficiary IFSC	Account IFSC code of the receiver of the reported funds	No
13.	Transaction Type	Whether transaction was an incoming (Credit) or an outgoing (Debit) transaction	Debit / Credit Automatically populated based on Relationship Flag. Debit for Relationship Flag = Sender and Credit for Relationship Flag = Receiver
14.	Transaction Amount	Amount of the transaction	Yes
15.	Narration	Purpose of the transaction	No

## 2.14.2.5 UPI Payment (TS3)

This transaction profile will be filled in the scenario the RE wishes to report a UPI payment

#### Table 148: UPI payment (TS3)

#	Column Name	Description	Mandatory
1.	Relationship Flag	Flag Indicating the position of the customer in the reported transaction (Sender/Receiver)	Yes
2.	Transaction Date	Date of the transaction	Yes
3.	Transaction Time	Time of the transaction	No
4.	Transaction ID	Unique Transaction ID	Yes
5.	Sender Name	Name of the entity sending the reported funds	No
6.	Beneficiary Name	Name of the entity receiving the reported funds	No
7.	Sender VPA	Unique VPA of the sender of the reported funds. Non-mandatory in case of incoming transactions	Yes, for Outgoing / Sender



#	Column Name	Description	Mandatory
8.	Declaration stating Sender VPA is not available	Declaration stating Sender VPA is not available	Yes, for Incoming / Receiver
9.	Sender Account number	Account Number of the sender of the reported funds	No
10.	Sender IFSC	Account IFSC Code of the sender of the reported funds	No
11.	Sender Mobile Number	Mobile number of the sender of the reported funds	No
12.	Beneficiary VPA	Unique VPA of the beneficiary of the reported funds	One of the two, Either Beneficiary Account Number or Beneficiary VPA is mandatory
13.	Beneficiary Account number	Account Number of the receiver of the reported funds	One of the two, Either Beneficiary Account Number or Beneficiary VPA is mandatory
14.	Beneficiary IFSC	Account IFSC code of the receiver of the reported funds	No
15.	Beneficiary Account branch code	Branch Code of the Account Number of the receiver of the reported funds	No
16.	Beneficiary Mobile Number	Mobile number of the beneficiary of the reported funds	No
17.	Transaction Type	Whether transaction was a debit or a credit transaction	Debit / Credit Automatically populated based on

#	Column Name	Description	Mandatory
			Relationship Flag.
			Debit for Relationship Flag = Sender and Credit for Relationship Flag = Receiver
18.	Transaction Amount	Amount of the transaction	Yes
19.	Narration	Purpose of the transaction	No
20.	Merchant Category Code	Merchant Category Code	No
21.	Beneficiary Account Type	Beneficiary Account Type (Consumer Account/Merchant Account/Pool Account/Virtual Account)	No

# 2.14.2.6 Cross Border Wire Transfer (CB1)

This transaction profile will be filled in the scenario a bank wishes to report a cross-border wire transfer.


#	Column Name	Description	Mandatory
1.	Transaction Date	Date of the transaction	Yes
2.	Transaction Time	Time of the transaction	No
3.	Transaction ID	Unique Transaction ID	Yes
4.	Amount in Transaction Currency	Amount of the transaction in Foreign Currency	Yes
5.	Transaction currency	Foreign Currency Code	Yes
6.	Amount in INR	Amount of the transaction in Indian Rupee	Yes
7.	Sender Name	Name of the entity sending the reported funds	Yes



#	Column Name	Description	Mandatory
8.	Sender Account Number	Account number of the entity sending the reported funds	Yes, if the Sender Identifier Type is Account Number
9.	Sender Identifier Number	ID number of the entity sending the reported funds	Yes, if the Sender Identifier Type is Other ID
10.	Sender Identifier Type	Identity Type of the Sender (Account number/ Address / PAN / Passport/ Others)	Yes
11.	Sender's Other Identifier Type	If Sender Identifier Type is 'Others', provide the description of the identifier type	Yes, if the Sender Identifier Type is 'Others'
12.	Beneficiary Name	Name of the entity receiving the reported funds	Yes
13.	Beneficiary Account Number	Account number of the entity receiving the reported funds	Yes (Threshold)
14.	Beneficiary Identifier Type	Identity Type of the Beneficiary (Account number/ Address / PAN / Passport/Others)	Yes
15.	Beneficiary's Other Identifier Type	If Beneficiary Identifier Type is 'Others', provide the description of the identifier type	Yes, if the Beneficiary Identifier Type is 'Others'
16.	Beneficiary Identifier Number	ID number of the entity sending the reported funds	Yes, if the Beneficiary Identifier Type is PAN or Passport
17.	Sender Address 1	Sender Address 1 as part of address of the entity sending the reported funds.	Yes, if the Sender Identifier Type is Address
18.	Sender Address Locality	Sender Address Locality as part of address of the entity sending the reported funds	Yes, if the Sender Identifier Type is Address



#	Column Name	Description	Mandatory
19.	Sender Address Country	Sender Address Country as part of address of the entity sending the reported funds	Yes, if the Sender Identifier Type is Address
20.	Sender Address Pin Code	Sender Address Pin Code as part of address of the entity sending the reported funds. Please Note: Portal: Indian Addresses: The Pin-code will be validated against metadata maintained by FIU and will be available as dropdown. Non-Indian Addresses: The Pin-code will be a free text field and mandatory field will become non- mandatory. Bulk files: Separate fields are provisioned for Indian and Non-Indian addresses.	Yes, if the Sender Identifier Type is Address
21.	Sender Address State	Sender Address State as part of address of the entity sending the reported funds. Please Note: Portal: Indian Addresses: The State will be validated against metadata maintained by FIU and will be available as dropdown. Non-Indian Addresses: The State will be a free text field and mandatory field will become non- mandatory. Bulk files: Separate fields are provisioned for Indian and Non-Indian addresses.	Yes, if the Sender Identifier Type is Address
22.	Sender Address District	Sender Address District as part of address of the entity sending the reported funds. Please Note: Portal:	Yes, if the Sender Identifier Type is Address



#	Column Name	Description	Mandatory
		Indian Addresses: The district will be validated against metadata maintained by FIU and will be available as dropdown.	
		Non-Indian Addresses: The district will be a free text field and mandatory field will become non-mandatory.	
		Bulk files:	
		Separate fields are provisioned for Indian and Non-Indian addresses.	
		Sender Address City / Village / Town as part of address of the entity sending the reported funds.	
		Please Note:	
		Portal:	
23.	Sender Address City / Village / Town	Indian Addresses: The City / Village / Town will be validated against metadata maintained by FIU and will be available as dropdown.	Yes, if the Sender Identifier Type
		<b>Non-Indian Addresses:</b> The City / Village / Town will be a free text field and mandatory field will become non-mandatory.	is Address
		Bulk files:	
		Separate fields are provisioned for Indian and Non-Indian addresses.	
24.	Beneficiary Address 1	Beneficiary Address 1 as part of address of the entity receiving the reported funds.	Yes, if the Beneficiary Identifier Type is Address
25.	Beneficiary Address Locality	Beneficiary Address Locality as part of address of the entity receiving the reported funds	Yes, if the Beneficiary Identifier Type is Address
26.	Beneficiary Address Country	Beneficiary Address Country as part of address of the entity receiving the reported funds	Yes, if the Beneficiary Identifier Type is Address
27.	Beneficiary Address Pin Code	Beneficiary Address Pin Code as part of address of the entity receiving the reported funds.	Yes, if the Beneficiary



#	Column Name	Description	Mandatory
		Please Note:	Identifier Type
		Portal:	is Address
		Indian Addresses: The Pin-code will be validated against metadata maintained by FIU and will be available as dropdown.	
		Non-Indian Addresses: The Pin-code will be a free text field and mandatory field will become non-mandatory.	
		Bulk files:	
		Separate fields are provisioned for Indian and Non-Indian addresses.	
		Beneficiary Address State as part of address of the entity receiving the reported funds.	
		Please Note:	
	Beneficiary Address State	Portal:	
28.		Indian Addresses: The State will be validated against metadata maintained by FIU and will be available as dropdown.	Yes, if the Beneficiary Identifier Type
		<b>Non-Indian Addresses:</b> The State will be a free text field and mandatory field will become non-mandatory.	is Address
		Bulk files:	
		Separate fields are provisioned for Indian and Non-Indian addresses.	
		Beneficiary Address District as part of address of the entity receiving the reported funds.	
		Please Note:	
29.	Beneficiary Address District	Portal:	Yes, if the
		Indian Addresses: The district will be validated against metadata maintained by FIU and will be available as dropdown.	Beneficiary Identifier Type is Address
		Non-Indian Addresses: The district will be a free text field and mandatory field will become non-mandatory.	



#	Column Name	Description	Mandatory
		Bulk files: Separate fields are provisioned for Indian and Non-Indian addresses.	
		Beneficiary Address City / Village / Town as part of address of the entity receiving the reported funds.	
		Please Note:	
		Portal:	
30.	Beneficiary Address City / Village / Town	Indian Addresses: The City / Village / Town will be validated against metadata maintained by FIU and will be available as dropdown.	Yes, if the Beneficiary Identifier Type
		<b>Non-Indian Addresses:</b> The City / Village / Town will be a free text field and mandatory field will become non-mandatory.	is Address
		Bulk files:	
		Separate fields are provisioned for Indian and Non-Indian addresses.	
31.	OBO Name	Name of any involved third parties on behalf of whom the transfer is conducted.	No
51.		In CB1 bulk upload template, the field name in column header is 'Name'	NO
32.	Address Line 1	Address Line1 as part of Address of any involved OBO parties	No
33.	Country	Locality as part of Address of any involved OBO parties	No
34.	PIN Code	Country as part of Address of any involved OBO parties	No
		Pin Code as part of Address of any involved OBO parties	
		Please Note:	
35.	Locality	Portal:	No
		Indian Addresses: The Pin-code will be validated against metadata maintained by FIU and will be available as dropdown.	



#	Column Name	Description	Mandatory
		Non-Indian Addresses: The Pin-code will be a free text field.	
		Bulk files:	
		Separate fields are provisioned for Indian and Non-Indian addresses.	
		State as part of Address of any involved OBO parties	
		Please Note:	
		Portal:	
36.	State	Indian Addresses: The State will be validated against metadata maintained by FIU and will be available as dropdown.	No
		Non-Indian Addresses: The State will be a free text field and mandatory field will become non-mandatory.	
		Bulk files:	
		Separate fields are provisioned for Indian and Non-Indian addresses.	
		District as part of Address of any involved OBO parties	
		Please Note:	
		Portal:	
37.	District	<b>Indian Addresses:</b> The district will be validated against metadata maintained by FIU and will be available as dropdown.	No
		Non-Indian Addresses: The district will be a free text field and mandatory field will become non-mandatory.	
		Bulk files:	
		Separate fields are provisioned for Indian and Non-Indian addresses.	
38.	City / Village / Town	City / Village / Town as part of Address of any involved OBO parties	No



#	Column Name	Description	Mandatory
		Please Note:	
		Portal:	
		Indian Addresses: The City / Village / Town will be validated against metadata maintained by FIU and will be available as dropdown.	
		<b>Non-Indian Addresses:</b> The City / Village / Town will be a free text field and mandatory field will become non-mandatory.	
		Bulk files:	
		Separate fields are provisioned for Indian and Non-Indian addresses.	
		ID of any involved OBO parties.	
39.	OBO ID	In CB1 bulk upload template, the field name in column header is 'ID'	No
40.	Sender Bank BIC	BIC of the sender bank	BIC or Bank Name to be provided mandatorily for Sender bank
41.	Sender Bank Name	Name of the sender bank	BIC or Bank Name to be provided mandatorily for Sender bank
42.	Beneficiary Bank BIC	BIC of the beneficiary bank	BIC or Bank Name to be provided mandatorily for Beneficiary bank
43.	Beneficiary Bank Name	Name of the beneficiary bank	BIC or Bank Name to be provided mandatorily



#	Column Name	Description	Mandatory
			for Beneficiary bank
44.	Sender Correspondent Bank BIC	BIC of the sender correspondent bank, if applicable	No
45.	Sender Correspondent Bank Name	Name of the sender correspondent bank, if applicable	No
46.	Beneficiary Correspondent Bank BIC	BIC of the beneficiary correspondent bank, if applicable	No
47.	Beneficiary Correspondent Bank Name	Name of the beneficiary correspondent bank, if applicable	No
48.	Third Reimbursement Institute Bank BIC	BIC of the third reimbursement institute bank, if applicable	No
49.	Third Reimbursement Institute Bank Name	Name of the third reimbursement institute bank, if applicable	No
50.	Intermediary Institute Bank BIC	BIC of the intermediary institute bank, if applicable	No
51.	Intermediary Institute Bank Name	Name of the intermediary institute bank, if applicable	No
52.	Transaction origin Country	Country of origin of the reported transaction	Yes
53.	Transaction Destination Country	Destination country of the reported transaction	Yes
54.	Transaction institution	Name of the Financial institution conducting the reported transaction	Yes
55.	Purpose Code (RBI Code) *	Code depicting the purpose of the reported transaction	Yes
56.	Swift Message Code	Code of the SWIFT message (MT103, MT202, MT202 COV etc.)	No
57.	Swift Message Text	Text of the SWIFT message	No



### 2.14.2.7 Counterfeit Currency Transaction (CC1)

This transaction profile will be filled in the scenario the RE wishes to report a counterfeit currency transaction.

#	Column Name	Description	Mandatory
	Counterfeit Transaction Details	This is used to capture the details of counterfeit transaction.	
1.	Transaction ID	Unique Transaction ID	Yes
2.	Date of Detection	Date of the transaction	Yes
3.	Detected At	Location of detection of counterfeit instrument	Yes
4.	Branch or CAM ID	ID of the branch where the transaction was conducted	Yes
5.	Total Amount of Transaction	The total amount of the transaction involved in detection of counterfeit currency	Yes
6.	Tendering Person Name	Name of the entity depositing the counterfeit instrument	No
7.	Tendering Person PAN Number (Non- customer)	Number of counterfeit instruments detected	Yes
8.	Declaration (If Tendering Person PAN Number is not available)	Declaration (If Tendering Person PAN Number is not available)	Declaration to be provided by RE if PAN of the Tendering Person PAN is not available
9.	FICN / Fake Foreign Currency Face Value	The fake Indian currency note, or fake foreign currency note value. This amount should reconcile with the sum of fake currency values provided in counterfeit details.	Yes
10.	Narration	Free text narration summarising the report	Yes
11.	Account Number	Account Number(s) on which the reported transaction(s) took place	No

Table 150: Counterfeit Currency Transaction (CC1)



#	Column Name	Description	Mandatory
12.	Account Holder	Name of the account holder in whose account the counterfeit funds were being deposited	No
13.	Police Informed	Whether the police were informed of the detection of counterfeit Instrument (Yes/ No/ N.A.)	Yes
14.	FIR Details	If the police department has been informed and FIR has been registered, provide details of the FIR filed	No
	Counterfeit Instruments Details	This is used to enter the details of the counterfeit instruments involved in the transaction.	
15.	Transaction ID	Unique Transaction ID	Yes
16.	Instrument Type	What instrument was detected to be counterfeit. Acceptable Values are Cash Cheque, DD, Others	Yes
17.	Instrument Serial Numbers	Serial number(s) of the counterfeit instrument(s) detected	No
18.	Instrument Denomination	<ul> <li>What is the denomination of the counterfeit currency, in case the Counterfeit Instrument Type is Cash</li> <li>Multiple denominations are allowed. The sum of all such fake currency values should reconcile with the FICN / FCRN Face Value provided in transaction details.</li> </ul>	Yes, if Counterfeit Instrument Type is Cash
19.	Instrument Count	Number of counterfeit instruments detected	Yes
20.	Currency Code	The currency code of the counterfeit instrument, if the 'Counterfeit Instrument Type' is 'Cash'	No
21.	Other Instrument Type	The instrument type, if the 'Counterfeit Instrument Type' is 'Other'	No
22.	Amount	The total amount of the transaction involved in detection of counterfeit currency	Yes

# 2.14.2.8 Wallet Payment (TS6)

This transaction profile will be filled in the scenario the RE wishes to report a Wallet payment.

#	Column Name	Description	Mandatory
1.	Transaction Date	Date of the transaction	Yes
2.	Transaction Time	Time of the transaction	No
3.	Transaction ID	Unique Transaction ID	Yes
4.	Sender Name	Name of the entity sending the reported funds	Yes
5.	Sender Mobile Number	Mobile number of the entity sending the reported funds	Yes
6. Beneficiary Name		Name of the entity receiving the reported funds	Yes
7. Beneficiary Mobile Number		Mobile number of the entity receiving the reported funds	Yes
8. Transaction Amount		Amount of the transaction	Yes
9.	Narration	Purpose of the transaction	Yes

Table 151: Wallet Payment (TS6)

2.14.2.9 Non-Profit Organization Reporting Procedure

The following procedure is to be followed by banks to report NTRs on incoming transactions to Non-profit organizations.

- 1. Identify transaction mode before filing of report. Acceptable values are:
  - a. RTGS/NEFT
  - b. IMPS
  - c. UPI
  - d. Cash
  - e. MTSS
  - f. Cheque
  - g. DD
  - h. Cross Border Wire Transfer
  - i. Others
- 2. According to value entered in the above field the corresponding formats to be used for reporting.

Table 152: NTR reporting procedure

S. No	Mode of Transaction	Reporting Format to be Used
1	RTGS/NEFT	TS1
2	IMPS	TS2
3	UPI	TS3
4	Cash	TC2
5	MTSS	MT1



S. No	Mode of Transaction	Reporting Format to be Used
6	Cheque	GT1
7	DD	GT1
8	Cross Border Wire Transfer	CB1
9	Others	GT1

### 2.14.2.10 General Transaction Format (GT1)

This format will be used in scenarios where the above-mentioned reporting formats do not apply.

#	Column Name	Description	Mandatory
1.	Relationship Flag	Flag indicating the relationship that the entity in the report maintains with the RE(Customer/Non-Customer)	Yes
2.	Transaction Date	Date of the transaction	Yes
3.	Transaction Time	Time of the transaction	No
4.	Transaction ID	Unique Transaction ID	Yes
5.	Sender Name	Name of the entity sending the reported funds (Not Available Flag)	Yes (Threshold)
6.	Sender Account Number	Account number of the entity sending the reported funds (Not Available Flag)	Yes (Threshold)
7.	Sender Mobile Number	Mobile number of the sender of the reported funds	Yes (Threshold)
8.	Sender IFSC	IFSC Code/ branch ID of the sender of the reported funds (Not Available Flag)	Yes (Threshold)
9.	Beneficiary Name	Name of the entity receiving the reported funds (Not Available Flag)	Yes (Threshold)
10.	Beneficiary Mobile Number	Mobile number of the beneficiary of the reported funds	Yes (Threshold)
11.	Beneficiary Account Number	Account number of the entity receiving the reported funds (Not Available Flag)	Yes (Threshold)
12.	Beneficiary IFSC	IFSC code/ Branch ID of the receiver of the reported funds (Not Available Flag)	Yes (Threshold)
13.	Instrument Type	What instrument/ channel was used to conduct the transaction (Cash / Cheque / DD / POS /	Yes

Table 153: General	Transaction	reporting	format	(GT1)
TUDIC 100. OCHCIUI	nunsuction	reporting	jonnac	(011)



#	Column Name	Description	Mandatory
		Card/Internet Banking/Internal Transfer/Clearing Houser/E-Commerce)	
14.	Instrument ID Number	ID of the instrument used to conduct the reported transaction	Yes, if the instrument type is / Cheque / DD / POS / Card
15.	Instrument Issuer Institute Name	Name of the Institute which issued the Instrument used to conduct the reported transaction	Yes
16.	Purpose of Transaction	Purpose of the transaction	No
17.	Amount (INR)	Amount of the transaction in Indian Rupee	Yes
18.	Amount (FC)	Amount of the transaction in FC (if applicable)	No
19.	FC Code	FC Code (if applicable)	No
20.	Transaction Type	Indicates if the transaction is credit or debit.	No

# 2.14.2.11 Combined KYC and Transaction profile (MT1)

#### Table 154: MTSS reporting formats (MT1)

#	Column Name	Description	Mandatory
1.	UCIC	Customer ID to be provided if available	No
2.	Sender Name	Name of the entity sending the reported funds	Yes
3.	Sender Address Line1	Sender Address 1 of the entity sending the reported funds	Yes (Threshold)
4.	Sender Locality	Sender Address Locality of the entity sending the reported funds	Yes (Threshold)
5.	Sender Pin Code	Sender Address Pin Code of the entity sending the reported funds. <u>Please Note:</u> Portal:	Yes (Threshold)



#	Column Name	Description	Mandatory
		Indian Addresses: The Pin-code will be validated against metadata maintained by FIU and will be available as dropdown.	
		<b>Non-Indian Addresses:</b> The Pin-code will be a free text field and mandatory field will become non-mandatory.	
		Bulk files:	
		Separate fields are provisioned for Indian and Non-Indian addresses.	
		Sender Address State of the entity sending the reported funds.	
		Please Note:	
		Portal:	
6.	Sender State	Indian Addresses: The State will be validated against metadata maintained by FIU and will be available as dropdown.	Yes (Threshold)
		Non-Indian Addresses: The State will be a free text field and mandatory field will become non-mandatory.	
		Bulk files:	
		Separate fields are provisioned for Indian and Non-Indian addresses.	
		Sender Address District of the entity sending the reported funds.	
		Please Note:	
		Portal:	
7.	Sender District	Indian Addresses: The district will be validated against metadata maintained by FIU and will be available as dropdown.	Yes (Threshold)
		Non-Indian Addresses: The district will be a free text field and mandatory field will become non-mandatory.	
		Bulk files:	



#	Column Name	Description	Mandatory
		Separate fields are provisioned for Indian and Non-Indian addresses.	
8.	Sender City / Village / Town	Sender Address City / Village / Town of the entity sending the reported funds. <u>Please Note:</u> Portal: Indian Addresses: The City / Village / Town will be validated against metadata maintained by FIU and will be available as dropdown. Non-Indian Addresses: The City / Village / Town will be a free text field and mandatory field will become non- mandatory. Bulk files:	Yes (Threshold)
		Separate fields are provisioned for Indian and Non-Indian addresses.	
9.	Sender Country	Country of the sender of reported funds	Yes (Threshold)
10.	Sender Mobile Number	Mobile number of the sender of the reported funds	Yes (Threshold)
11.	Beneficiary Name	Name of the entity receiving the reported funds	Yes
12.	Beneficiary Address 1	Beneficiary Address 1 as part of address of the entity receiving the reported funds.	Yes (Threshold)
13.	Beneficiary Address Locality	Beneficiary Address Locality as part of address of the entity receiving the reported funds	Yes (Threshold)
14.	Beneficiary Address Pin Code	Beneficiary Address Pin Code as part of address of the entity receiving the reported funds. Please Note: Portal:	Yes (Threshold)



#	Column Name	Description	Mandatory
		Indian Addresses: The Pin-code will be validated against metadata maintained by FIU and will be available as dropdown.	
		Non-Indian Addresses: The Pin-code will be a free text field and mandatory field will become non-mandatory.	
		Bulk files:	
		Separate fields are provisioned for Indian and Non-Indian addresses.	
		Beneficiary Address State as part of address of the entity receiving the reported funds.	
		Please Note:	
		Portal:	
15.	Beneficiary Address State	Indian Addresses: The State will be validated against metadata maintained by FIU and will be available as dropdown.	Yes (Threshold)
		Non-Indian Addresses: The State will be a free text field and mandatory field will become non-mandatory.	
		Bulk files:	
		Separate fields are provisioned for Indian and Non-Indian addresses.	
		Beneficiary Address District as part of address of the entity receiving the reported funds.	
		Please Note:	
	Beneficiary	Portal:	
16.	Address District	Indian Addresses: The district will be validated against metadata maintained by FIU and will be available as dropdown.	Yes (Threshold)
		Non-Indian Addresses: The district will be a free text field and mandatory field will become non-mandatory.	
		Bulk files:	



#	Column Name	Description	Mandatory
		Separate fields are provisioned for Indian and Non-Indian addresses.	
		Beneficiary Address City / Village / Town as part of address of the entity receiving the reported funds. Please Note:	
		Portal:	
17.	Beneficiary Address City / Village / Town	Indian Addresses: The City / Village / Town will be validated against metadata maintained by FIU and will be available as dropdown.	Yes (Threshold)
		Non-Indian Addresses: The City / Village / Town will be a free text field and mandatory field will become non- mandatory.	
		Bulk files:	
		Separate fields are provisioned for Indian and Non-Indian addresses.	
18.	Beneficiary ID Type	ID used by the beneficiary of the reported funds	Yes (Threshold)
19.	Beneficiary ID Number	ID Number of the beneficiary of the reported funds	Yes (Threshold)
20.	Identity verified using Aadhaar ID	Identity verified using Aadhaar ID Flag	No
21.	Beneficiary Country	Country of the beneficiary of reported funds	No
22.	Beneficiary Mobile Number	Mobile number of the beneficiary of the reported funds	Yes (Threshold)
23.	Money Transfer Control Number	Unique Transaction ID	Yes



#	Column Name	Description	Mandatory
24.	Transaction Date	Date of the transaction	Yes
25.	Transaction Time	Time of the transaction	No
26.	Amount in Transaction Currency	Amount of the transaction	Yes
27.	Transaction currency Code	Foreign Currency Code	Yes
28.	Amount in INR	Amount of the transaction	Yes
29.	Sender Agent ID	Agent ID of the sender	Yes
30.	Sender Agent Country	Country of the sender's Agent	No
31.	Sender Agent Address Line1	Sender Address 1 of the Sender's Agent	Yes (Threshold)
32.	Sender Agent Locality	Sender Address Locality of the Sender's Agent	Yes (Threshold)
33.	Sender Agent Pin Code	Sender Address Pin Code of the Sender's Agent. Please Note: Portal: Indian Addresses: The Pin-code will be validated against metadata maintained by FIU and will be available as dropdown. Non-Indian Addresses: The Pin-code will be a free text field and mandatory field will become non-mandatory. Bulk files:	Yes (Threshold)
34.	Sender Agent State	Separate fields are provisioned for Indian and Non-Indian addresses. Sender Address State of the Sender's Agent.	Yes (Threshold)





#	Column Name	Description	Mandatory
		Please Note:	
		Portal:	
		Indian Addresses: The State will be validated against metadata maintained by FIU and will be available as dropdown.	
		<b>Non-Indian Addresses:</b> The State will be a free text field and mandatory field will become non-mandatory.	
		Bulk files:	
		Separate fields are provisioned for Indian and Non-Indian addresses.	
35.	Sender Agent District	Sender Address District of the Sender's Agent.	Yes (Threshold)
		Please Note:	
		Portal:	
		Indian Addresses: The district will be validated against metadata maintained by FIU and will be available as dropdown.	
		Non-Indian Addresses: The district will be a free text field and mandatory field will become non-mandatory.	
		Bulk files:	
		Separate fields are provisioned for Indian and Non-Indian addresses.	
36.	Sender Agent City / Village / Town	Sender Address City / Village / Town of the Sender's Agent.	Yes (Threshold)
		Please Note:	
		Portal:	
		Indian Addresses: The City / Village / Town will be validated against metadata maintained by FIU and will be available as dropdown.	
		Non-Indian Addresses: The City / Village / Town will be a free text field and	



#	Column Name	Description	Mandatory
		mandatory field will become non- mandatory.	
		Bulk files:	
		Separate fields are provisioned for Indian and Non-Indian addresses.	
37.	Pay-out Mode	What instrument/channel was used to conduct the transaction (Cash / Cheque / DD / Card / Transfer)	Yes
38.	Pay-out Account Number	Account Number of the account the final Pay-out was made to	Yes, If Pay-Out Mode is Transfer
39.	Pay-out IFSC	Account IFSC code of the account the final Pay-out was made to	Yes, If Pay-Out Mode is Transfer
40.	Pay-out Date	Date of the Final Pay-out	Yes
41.	Pay-out Address Line1	Address Line1 as part of the final pay-out Address	Yes
42.	Pay-out Locality	Locality as part of the final pay-out Address	Yes
43.	Pay-out Country	Country as part of the final pay-out Address	Yes
44.	Pay-out Pin Pay-out Pin Pay-out Pin Pay-out Pin Bulk files: Separate fields are provisioned for Indian and Non-Indian addresses. Piease Note: Portal: Portal: Indian Addresses: The Pin-code will be validated against metadata maintained by FIU and will be available as dropdown. Bulk files: Separate fields are provisioned for Indian and Non-Indian addresses.		Yes
45.	Pay-out State	State of the final pay-out Address	Yes





#	Column Name	Description	Mandatory
		Please Note:	
		Portal:	
		Indian Addresses: The State will be validated against metadata maintained by FIU and will be available as dropdown.	
		Non-Indian Addresses: The State will be a free text field and mandatory field will become non-mandatory.	
		Bulk files:	
		Separate fields are provisioned for Indian and Non-Indian addresses.	
		District of the final pay-out Address	
		Please Note:	
	Pay-out District	Portal:	
46.		Indian Addresses: The district will be validated against metadata maintained by FIU and will be available as dropdown.	Yes
40.		Non-Indian Addresses: The district will be a free text field and mandatory field will become non-mandatory.	
		Bulk files:	
		Separate fields are provisioned for Indian and Non-Indian addresses.	
		City / Village / Town of the final pay-out Address	
		Please Note:	
	Pay-out City / Village / Town	Portal:	
47.		Indian Addresses: The City / Village / Town will be validated against metadata maintained by FIU and will be available as dropdown.	Yes
		<b>Non-Indian Addresses:</b> The City / Village / Town will be a free text field and	



#	Column Name	Description	Mandatory
		mandatory field will become non- mandatory.	
		Bulk files:	
		Separate fields are provisioned for Indian and Non-Indian addresses.	
48.	Payee Agent Network	Agent who made the final pay-out	Yes
49.	Payee Agent ID	ID of the Agent who made the final pay- out	Yes
50.	Payee Agent Address Line1	Address Line1 of the Agent who made the final pay-out	Yes
51.	Payee Agent Locality	Locality of the Agent who made the final pay-out	Yes
52.	Payee Agent Country	Country of the Agent who made the final pay-out	Yes
	Payee Agent Pin Code	Pin Code of the Agent who made the final pay-out	
		Please Note:	
		Portal:	
53.		Indian Addresses: The Pin-code will be validated against metadata maintained by FIU and will be available as dropdown.	Yes
		Non-Indian Addresses: The Pin-code will be a free text field and mandatory field will become non-mandatory.	
		Bulk files:	
		Separate fields are provisioned for Indian and Non-Indian addresses.	
	Payee Agent	State of the Agent who made the final pay-out	
54.	State	Please Note:	Yes
		Portal:	



#	Column Name	Description	Mandatory
		<ul> <li>Indian Addresses: The State will be validated against metadata maintained by FIU and will be available as dropdown.</li> <li>Non-Indian Addresses: The State will be a free text field and mandatory field will become non-mandatory.</li> <li>Bulk files:</li> </ul>	
		Separate fields are provisioned for Indian and Non-Indian addresses.	
		District of the Agent who made the final pay-out	
		<u>Please Note:</u> Portal:	
55.	Payee Agent District	Indian Addresses: The district will be validated against metadata maintained by FIU and will be available as dropdown.	Yes
		<b>Non-Indian Addresses:</b> The district will be a free text field and mandatory field will become non-mandatory.	
		Bulk files:	
		Separate fields are provisioned for Indian and Non-Indian addresses.	
		City / Village / Town of the Agent who made the final pay-out	
		Please Note:	
		Portal:	
56.	Payee Agent City / Village / Town	Indian Addresses: The City / Village / Town will be validated against metadata maintained by FIU and will be available as dropdown.	Yes
		Non-Indian Addresses: The City / Village / Town will be a free text field and mandatory field will become non- mandatory.	
		Bulk files:	



#	Column Name	Description	Mandatory
		Separate fields are provisioned for Indian and Non-Indian addresses.	
57.	Transaction Purpose Code	Purpose of the transaction	Yes
58.	Transaction Purpose Code Description	Description of the purpose of the transaction	Yes

# 2.14.2.12 STR Transaction Format (TS4)

This format is to be used by insurance companies to report suspicious transactions.

#	Column Name	Description	Mandatory
1.	Relationship Flag	Flag Indicating the relationship the entity in the report maintains with the RE (Customer/Non-Customer)	Yes
2.	Date	Date of the transaction	Yes
3.	Time	Time of the transaction	No
4.	Transaction ID	Unique Transaction ID	Yes
5.	Customer Name	Name of the Customer	Yes
6.	Policy Number	Policy Number(s) on which the reported transaction(s) took place	Yes
7.	EIA Number	Electronic Insurance Number related to the transaction	No
8.	Transaction Amount	Amount of the transaction	Yes
9.	Transaction Type	Whether transaction was a debit or a credit transaction	Yes
10.	Mandate Account Number	Account number which is connected to the folio (Option available to add multiple values)	Yes

Table 155:	Transaction	Formats –	Insurance	(TS4)
10010 100.	nansaction	ronnaco	mounded	(131)



#	Column Name	Description	Mandatory
11.	Mandate Account IFSC	IFSC of the Account which is connected to the folio (Option available to add multiple values)	Yes
12.	Payment Mode	What instrument/ channel was used to conduct the transaction (Cash/ Cheque/DD/Card/POS/ NEFT/ RTGS/ UPI/ IMPS/ Wallet)	Yes
13.	Transaction Branch ID	ID of the branch at which transaction was conducted in the case where Payment Mode is <b>Cash</b>	Yes, if Payment Mode is cash
14.	Instrument ID	ID of the instrument used to conduct transaction in the case where payment mode is <b>Cash/Cheque/DD</b>	Yes, if Payment mode is cash/cheque/DD
15.	Issuing Bank Name	Name of the bank which issued the card used to conduct the reported transaction in the case where payment mode is <b>Card/POS</b>	No
16.	Issuing Bank Country	Country of the bank which issued the card used to conduct the reported transaction in the case where payment mode is <b>Card/POS</b>	No
17.	Card Number	Card number of the card used to conduct transaction in the case where payment mode is <b>Card/POS</b>	No
18.	IFSC	IFSC Number(s) on which the reported transaction(s) took place in case payment mode is <b>NEFT/RTGS</b>	No
19.	Account Number	Account Number(s) on which the reported transaction(s) took place in case payment mode is <b>NEFT/RTGS</b>	No
20.	VPA	Unique VPA of the entity conducting the reported transaction in case payment mode is UPI	No
21.	Mobile Number	Mobile number of the entity conducting the reported transaction in case payment mode is IMPS	No



#	Column Name	Description	Mandatory
22.	Wallet Name	Name of the wallet used for the transaction in case payment mode is <b>Wallet</b>	Yes (Threshold)
23.	Premium Type	Is the premium type Pay-in/ Pay-out	Yes
24.	Pay-in Type	Is the transaction regular or advance	Yes, if Premium Type is Pay-in
25.	Pay-out Type	Is the transaction upon maturity or pre-mature	Yes, if Premium Type is Pay-out

# 2.14.3 Grounds of Suspicion (GS1)

Initial Display will show the KYC Profile. All but the last field will be Auto Populated by the system and will be non-editable in the GoS format.

Table 156: Grounds of Suspicion - KYC (GS1)
---

#	Column Name	Description	Mandatory
1.	Name	Name of the entity to be reported	Auto Populated
2.	Address		Auto Populated
3.	PAN (mandatory) PAN to be provided or bank to attest 'not available'	PAN of the entity to be reported.	Auto Populated
4.	Unique ID (CKYC/GSTN/CIN)		Auto Populated
5.	Risk		Auto Populated
6.	Profession/ LOB		Auto Populated
7.	Income (per year)		Auto Populated
8.	Role (Main / associate)	If there are multiple entities mentioned in the STR the PO would identify the main person and the associated persons	To be filled by PO



The second part will display the transactions which were reported. These transactions will be Auto Populated by the system and will be non-editable in the GoS format.

Table 157:	Grounds	of Suspicion	- Transactions	(GS1)
------------	---------	--------------	----------------	-------

Type of Transaction	Total Debit	Total Credit	Transaction Count	Amount (in INR)
Cash				
Card				
IMPS				
UPI				
NEFT/RTGS				
CBWT				
General Transaction				

The third part will display the account/Policy profile of all reported accounts in the following format. These fields will be Auto Populated by the system based on the entered Account or Policy Number and will be non-editable in the GoS format.

Field		Description	Mandatory
Account num	ber	Reported account Number	Auto Populated
Total debit in last 12	Number of transactions	Number of Debit transactions in the 12 months preceding the first reported transaction	Auto Populated
months	Amount (in INR)	Total amount of debit transactions in the 12 months preceding the first reported transaction	Auto Populated
Total credit in last 12	Number of transactions	Number of credit transactions in the 12 months preceding the first reported transaction	Auto Populated
months	Amount (in INR)	Total amount of credit transactions in the 12 months preceding the first reported transaction	Auto Populated

Table 158: Grounds of Suspicion - Account Details (GS1)



Field		Description	Mandatory
Tatal as th	Number of transactions	Number of cash transactions in the 12 months preceding the first reported transaction	Auto Populated
Total cash transactions in last 12 months	Deposit Amount (in INR)	Total credit amount in the 12 months preceding the first reported transaction	Auto Populated
	Withdrawal Amount (in INR)	Total debit amount in cash in the 12 months preceding the first reported transaction	Auto Populated

Ground of Suspicion for Policy Profile:

### Table 159: Grounds of Suspicion - Policy Profile (GS1)

Field		Description	Mandatory
Policy numbe	r	Reported policy Number	Auto Populated
Total debit in last 12	Number of transactions	Number of Debit transactions in the 12 months preceding the first reported transaction	Auto Populated
months	Amount (in INR)	Total amount of debit transactions in the 12 months preceding the first reported transaction	Auto Populated
Total credit in last 12	Number of transactions	Number of credit transactions in the 12 months preceding the first reported transaction	Auto Populated
months	Amount (in INR)	Total amount of credit transactions in the 12 months preceding the first reported transaction	Auto Populated
Tatal as th	Number of transactions	Number of cash transactions in the 12 months preceding the first reported transaction	Auto Populated
Total cash transactions in last 12 months	Deposit Amount (in INR)	Total credit amount in the 12 months preceding the first reported transaction	Auto Populated
	Withdrawal Amount (in INR)	Total debit amount in cash in the 12 months preceding the first reported transaction	Auto Populated

#### RE will be required to mention the below details of the fund flow on the reported transactions

Table 160: Grounds of Suspicion - Fund Flow (GS1)

Field	Description	Mandatory
Source of Funds	Free text field detailing from whom did the concerned entity receive the funds which were reported	Yes
Destination of funds	Free text field detailing to whom did the concerned entity send the funds which were reported	Yes

## RE will then be required to add tags to the report depending on suspicions

#### Field Description Mandatory A choice will need to be made from the 4 main sources of suspicion Suspicion due to Proceeds of crime Yes --Unusual or complex transactions No economic rationale or bonafide purposes (Suspicion of) financing of terrorism A choice will need to be made from the 10 main sources Source of alert Yes of STR trigger A choice will need to be made from a list which will be available as a drop down based on source selected Red Flag Indicator Yes above, as per applicable RE category A choice will need to be made from a high-level Type of suspicion dictionary which will be provided, with an option to add a Yes new tag.

#### Table 161: Grounds of Suspicion - Tagging (GS1)

RE will then respond to queries that would be system generated based on the alerts selected above. RE will also add the detailed narration and if available, attachments.

#### Table 162: Grounds of Suspicion: Queries, Attachment and Narration (GS1)

Field	Description	Mandatory
Queries (One or more)	Based on the tags submitted under "Type of suspicion" by the RE, the system would prompt a set of relevant queries for the RE to answer.	No

Field	Description	Mandatory
	These queries would help the FIU understand the case better and support the respective LEA.	
Narration	RE will be required to enter a narration, explaining the RE's point of view, explaining the reasons leading to the suspicion on the entity. This free text will be limited to 20,000 characters and will be expected to have the details of the entity, his suspicious activities and any information which might be relevant to the report	Yes
Attachments	RE will have an option to attach any documents to the report which may help the FIU or the relevant LEA in processing the report. Up to 5 attachments will be allowed to be attached, size of each not exceeding 5MB	Yes

## 2.15 Reporting Formats for Real Estate

This section covers the reporting formats for Real Estate.

## 2.15.1 KYC Formats

This section covers the KYC formats, for both customers and non-customers, to be reported by Real Estate.

## 2.15.1.1 KYC Profile – Individuals (KC5)

This table provides the format for reporting the KYC profile of individual customers.

Table 163: KYC Profile – Individuals (KC5)

#	Column Name	Description	Mandatory
1.	Unique Client ID	Unique client id maintained by RE for the individual. This will be used to link the individual to the property	Yes
2.	Type of Individual	Indicates if the Individual is client / beneficial owner / Related to juridical person	Yes
3.	First name	First name of the client / beneficial owner	Yes
4.	Middle name	Middle name of the client / beneficial owner	No



#	Column Name	Description	Mandatory
5.	Last name	Last name of the client / beneficial owner	No, with declaration stating Last name does not exist
6.	Declaration (If Last name is not available)	Declaration to be provided by RE if Last Name of the client / beneficial owner is not available	Yes, if Last name is not available
7.	Gender	Gender of the client / beneficial owner	Yes
8.	Nationality	Nationality of the client / beneficial owner	Yes
9.	Name of Father	Client / beneficial owner's Father's Name	No
10.	Name of Mother	Client / beneficial owner's Mother's Name	No
11.	Spouse/Partner Name	Client / beneficial owner's Spouse's/Partner's Name	No
12.	Mobile Number	Mobile number of the client / beneficial owner	Yes (Threshold)
13.	Telephone Number	Landline Phone Number of the client / beneficial owner	No
14.	Email ID	E-Mail ID of the client / beneficial owner	No
15.	Date of Birth	Date of Birth of the client / beneficial owner	Yes
16.	Address Proof Type	<ul> <li>Provide the name of the document used to verify the permanent address:</li> <li>1. Telephone Bill</li> <li>2. Bank Account Statement</li> <li>3. Letter from Public Authority</li> <li>4. Electricity Bill</li> <li>5. Ration Card</li> <li>6. Letter from Employer</li> <li>7. Others</li> </ul>	Yes
17.	Other Address Proof Type	Provide the other address proof type, if 'Address Proof Type' is selected as 'Others'.	No
18.	Permanent Address 1	Address Line 1 as part of permanent address.	Yes
19.	Permanent Address Locality	Locality as part of permanent address	Yes
20.	Permanent Address Country	Country as part of permanent address	Yes



#	Column Name	Description	Mandatory
		Permanent Address Pin Code as part of permanent address.	
		Please Note:	
		Portal:	
21.	Permanent Address Pin Code	Indian Addresses: The Pin-code will be validated against metadata maintained by FIU and will be available as dropdown.	Yes
		Non-Indian Addresses: The Pin-code will be a free text field and mandatory field will become non-mandatory.	
		Bulk files:	
		Separate fields are provisioned for Indian and Non-Indian addresses.	
		Permanent Address State as part of permanent address.	
		Please Note:	
		Portal:	
22.	Permanent Address State	Indian Addresses: The State will be validated against metadata maintained by FIU and will be available as dropdown.	Yes
		Non-Indian Addresses: The State will be a free text field and mandatory field will become non-mandatory.	
		Bulk files:	
		Separate fields are provisioned for Indian and Non-Indian addresses.	
		Permanent Address District as part of permanent address.	
	Permanent Address	Please Note:	
23.	District	Portal:	Yes
		Indian Addresses: The district will be validated against metadata maintained by FIU and will be available as dropdown.	



#	Column Name	Description	Mandatory	
		<b>Non-Indian Addresses:</b> The district will be a free text field and mandatory field will become non-mandatory.		
		Bulk files:		
		Separate fields are provisioned for Indian and Non-Indian addresses.		
		Permanent Address City / Village / Town as part of permanent address.		
		Please Note:		
		Portal:		
24.	Permanent Address City / Village / Town	Indian Addresses: The City / Village / Town will be validated against metadata maintained by FIU and will be available as dropdown.	Yes	
	elty / village / rown	<b>Non-Indian Addresses:</b> The City / Village / Town will be a free text field and mandatory field will become non-mandatory.		
		Bulk files:		
		Separate fields are provisioned for Indian and Non-Indian addresses.		
25.	Identifier Type	<ul> <li>One out of the following should be provided:</li> <li>1. PAN</li> <li>2. Passport</li> <li>3. Voter's Identity Card</li> <li>4. Driving License</li> <li>5. Identity Card Issue by Employer</li> <li>6. Letter from Authorized Person</li> </ul>	Yes	
26.	Customer Risk Level	Risk level assigned to the individual as per last risk assessment (Low / High)	Yes	
Related Juridical Person – To be provided if the 'Type of Individual' is 'Related to juridical person'				
27.	Name	Name of the Juridical Person	No	
28.	Relationship Type	<ul> <li>One out of the following should be provided:</li> <li>1. Partner</li> <li>2. Trustee</li> <li>3. Settler</li> <li>4. Beneficiary</li> <li>5. Authorised Signatory</li> </ul>	No	



#	Column Name	Description	Mandatory
		<ol> <li>Founder</li> <li>Manager</li> <li>Director</li> <li>Author of Trust</li> <li>Senior Managing Officer</li> </ol>	
		Property Details	
29.	Property ID	The unique id of the property as registered with registrar	Yes
30.	Property Type	<ul> <li>The type of property:</li> <li>1. Land</li> <li>2. Residential</li> <li>3. Commercial</li> <li>4. Industrial</li> <li>5. Others</li> </ul>	Yes
31.	Other Property Types	Other property types if 'Property Type' is selected as 'Others'.	No
32.	Total consideration Value	The total consideration value of the property	No
33.	Source of Finance	<ul> <li>The source of finance of the transaction</li> <li>1. Mortgage</li> <li>2. Loan</li> <li>3. Self-financed</li> <li>4. Inheritance</li> <li>5. Transfer</li> <li>6. Others</li> </ul>	Yes
34.	Other Source of Finance	The other source of finance if 'Source of Finance' is selected as 'Others'.	No
35.	Sub-registrar Jurisdiction	Sub-registrar Jurisdiction	No
36.	Property Address 1	Address Line 1 as part of Property address.	Yes
37.	Property Address Locality	Locality as part of Property address	Yes
38.	Property Address Country	Country as part of Property address	Yes
39.	Property Address Pin Code	Pin Code as part of Property address. Please Note:	Yes



#	Column Name	Description	Mandatory
		Portal: Indian Addresses: The Pin-code will be validated	
		against metadata maintained by FIU and will be available as dropdown.	
		Non-Indian Addresses: The Pin-code will be a free text field and mandatory field will become non-mandatory.	
		Bulk files:	
		Separate fields are provisioned for Indian and Non-Indian addresses.	
		State as part of Property address.	
		Please Note:	
	Property Address State	Portal:	
40.		Indian Addresses: The State will be validated against metadata maintained by FIU and will be available as dropdown.	Yes
40.		Non-Indian Addresses: The State will be a free text field and mandatory field will become non-mandatory.	
		Bulk files:	
		Separate fields are provisioned for Indian and Non-Indian addresses.	
		District as part of Property address.	
		Please Note:	
		Portal:	
41.	Property Address District	Indian Addresses: The district will be validated against metadata maintained by FIU and will be available as dropdown.	Yes
		Non-Indian Addresses: The district will be a free text field and mandatory field will become non-mandatory.	
		Bulk files:	



#	Column Name	Description	Mandatory
		Separate fields are provisioned for Indian and Non-Indian addresses	
		City / Village / Town as part of Property address.	
		Please Note:	
		Portal:	
42	Property Address	Indian Addresses: The City / Village / Town will be validated against metadata maintained by FIU and will be available as dropdown.	Yes
42.	City / Village / Town	<b>Non-Indian Addresses:</b> The City / Village / Town will be a free text field and mandatory field will become non-mandatory.	
		Bulk files:	
		Separate fields are provisioned for Indian and Non-Indian addresses.	
Person to Property Relationship			
43.	43.Property IDThe unique id of the property as registered with registrar		Yes
44.	Unique Client ID	Unique client id maintained by RE for the individual or non-individual. This will be used to link the individual to the property	Yes
45.	Relationship Type	Relationship of the person with the property type. 1. Buyer 2. Seller 3. Transferor 4. Transferee 5. Beneficial Owner 6. Others	Yes
46.	Other Relationship Type	Other relationship type if 'Relationship Type' is selected as 'Others'	No

# 2.15.1.2 KYC Profile – Non-Individual (KC6)

This table provides the format for reporting the KYC profile of non-individual customers.

#### Table 164: KYC Profile – Non-Individual (KC6)

#	Column Name	Description	Mandatory
1.	Unique Client ID	Unique client id maintained by RE for the individual. This will be used to link the individual to the property	Yes
2.	Name	Name of the Non-Individual	Yes
3.	Principal place of business	Principal place of business of the Non-Individual	Yes
4.	Mobile Number	Mobile number of the Non-Individual	Yes (Threshold)
5.	Telephone Number	Landline Phone Number of the Non-Individual	No
6.	Fax Number	Fax Number of the Non-Individual	No
7.	Email ID	E-Mail ID of the client / beneficial owner	No
8.	Address Proof Type	<ul> <li>Provide the name of the document used to verify the permanent address:</li> <li>1. Telephone Bill</li> <li>2. Bank Account Statement</li> <li>3. Letter from Public Authority</li> <li>4. Electricity Bill</li> <li>5. Ration Card</li> <li>6. Letter from Employer</li> <li>7. Others</li> </ul>	Yes
9.	Other Address Proof Type	Provide the other address proof type, if 'Address Proof Type' is selected as 'Others'.	No
10.	Mailing Address 1	Address Line 1 as part of mailing address.	Yes
11.	Mailing Address Locality	Locality as part of mailing address	Yes
12.	Mailing Address Country	Country as part of mailing address	Yes
		Pin Code as part of mailing address.	
		Please Note:	
13.	Mailing Address Pin Code	Portal:	Yes
		Indian Addresses: The Pin-code will be validated against metadata maintained by FIU and will be available as dropdown.	



#	Column Name	Description	Mandatory
		Non-Indian Addresses: The Pin-code will be a free text field and mandatory field will become non-mandatory.	
		Bulk files:	
		Separate fields are provisioned for Indian and Non-Indian addresses	
		State as part of mailing address.	
		Please Note:	
		Portal:	
14	Mailing Address	Indian Addresses: The State will be validated against metadata maintained by FIU and will be available as dropdown.	Yes
14.	State	Non-Indian Addresses: The State will be a free text field and mandatory field will become non-mandatory.	
		Bulk files:	
		Separate fields are provisioned for Indian and Non-Indian addresses.	
		District as part of mailing address.	
		Portal:	
	Mailing Address District	Indian Addresses: The district will be validated against metadata maintained by FIU and will be available as dropdown.	
15.		Non-Indian Addresses: The district will be a free text field and mandatory field will become non-mandatory.	Yes
		Bulk files:	
		Separate fields are provisioned for Indian and Non-Indian addresses	
		City / Village / Town as part of mailing address.	
16.	Mailing Address City / Village / Town	Please Note:	Yes
		Portal:	



#	Column Name	Description	Mandatory
		<ul> <li>Indian Addresses: The City / Village / Town will be validated against metadata maintained by FIU and will be available as dropdown.</li> <li>Non-Indian Addresses: The City / Village / Town will be a free text field and mandatory field will become non-mandatory.</li> <li>Bulk files:</li> <li>Separate fields are provisioned for Indian and Non-Indian addresses.</li> </ul>	
17.	Valid Documents	<ul> <li>Name of one of the valid documents should be provided:</li> <li>1. Certificate of incorporation and memorandum &amp; articles of association</li> <li>2. Resolution of Board of Directors</li> <li>3. Power of Attorney</li> <li>4. PAN allotment letter</li> <li>5. Telephone bill</li> <li>6. Registration Certificate</li> <li>7. Partnership Deed</li> <li>8. Other Valid Document</li> <li>9. Resolution of managing body</li> </ul>	Yes
18.	Customer Risk Level	Risk level assigned to the individual as per last risk assessment (Low / High)	Yes
19.	Main Entity in STR	If this Non-individual is the main entity in the suspicious transaction report, then provide value as 'Yes'. This field is not applicable for CTR and CCR.	No
		Property Details	
20.	Property ID	The unique id of the property as registered with registrar	Yes
21.	Property Type	<ul> <li>The type of property:</li> <li>1. Land</li> <li>2. Residential</li> <li>3. Commercial</li> <li>4. Industrial</li> <li>5. Others</li> </ul>	Yes
22.	Other Property Types	Other property types if 'Property Type' is selected as 'Others'.	No



#	Column Name	Description	Mandatory
23.	Total consideration Value	The total consideration value of the property	No
24.	Source of Finance	<ul> <li>The source of finance of the transaction</li> <li>1. Mortgage</li> <li>2. Loan</li> <li>3. Self-financed</li> <li>4. Inheritance</li> <li>5. Transfer</li> <li>6. Others</li> </ul>	Yes
25.	Other Source of Finance	The other source of finance if 'Source of Finance' is selected as 'Others'.	No
26.	Sub-registrar Jurisdiction	Sub-registrar Jurisdiction	No
27.	Property Address 1	Address Line 1 as part of Property address.	Yes
28.	Property Address Locality	Locality as part of Property address	Yes
29.	Property Address Country	Country as part of Property address	Yes
	Property Address Pin Code	Pin Code as part of Property address.	
		Please Note:	
		Portal:	
20		Indian Addresses: The Pin-code will be validated against metadata maintained by FIU and will be available as dropdown.	Yes
30.		<b>Non-Indian Addresses:</b> The Pin-code will be a free text field and mandatory field will become non-mandatory.	
		Bulk files:	
		Separate fields are provisioned for Indian and Non-Indian addresses	
		State as part of Property address.	
	Property Address	Portal:	
31.	State	Indian Addresses: The State will be validated against metadata maintained by FIU and will be available as dropdown.	Yes



#	Column Name	Description	Mandatory		
		<b>Non-Indian Addresses:</b> The State will be a free text field and mandatory field will become non-mandatory.			
		Bulk files:			
		Separate fields are provisioned for Indian and Non-Indian addresses.			
		District as part of Property address.			
		Portal:			
	Due a cuto a deducere	Indian Addresses: The district will be validated against metadata maintained by FIU and will be available as dropdown.			
32.	Property Address District	Non-Indian Addresses: The district will be a free text field and mandatory field will become non-mandatory.	Yes		
		Bulk files:			
		Separate fields are provisioned for Indian and Non-Indian addresses			
		City / Village / Town as part of Property address.			
	Property Address City / Village / Town	Please Note:			
		Portal:			
		Indian Addresses: The City / Village / Town will be validated against metadata maintained by FIU and will be available as dropdown.	Yes		
33.		<b>Non-Indian Addresses:</b> The City / Village / Town will be a free text field and mandatory field will become non-mandatory.			
		Bulk files:			
		Separate fields are provisioned for Indian and Non-Indian addresses.			
	Person to Property Relationship				
34.	Property ID	The unique id of the property as registered with registrar	Yes		



#	Column Name	Description	Mandatory
35.	Unique Client ID	Unique client id maintained by RE for the individual or non-individual. This will be used to link the individual to the property	Yes
36.	Relationship Type	Relationship of the person with the property type. 1. Buyer 2. Seller 3. Transferor 4. Transferee 5. Beneficial Owner 6. Others	Yes
37.	Other Relationship Type	Other relationship type if 'Relationship Type' is selected as 'Others'	No

## 2.15.1.3 KYC Profile – Individual Non-Customers (KCS3)

This table provides the format for reporting the KYC profile of individuals who are not the customers of the RE.

Table 165:	KYC Profile -	- Individual	Non-customers	(KCS1)

#	Column Name	Description	Mandatory
1.	First Name	First name of the individual	Yes
2.	Middle Name	Middle name of the individual	No
3.	Last Name	Last name of the individual	No
4.	Declaration (If Last name is not available)	Declaration to be provided by RE if Last Name of the individual is not available	Yes, if Last name is not available
5.	Date of Birth	Date of Birth of the individual	No
6.	PAN	PAN of the account	No
7.	Declaration (If PAN is not available)	Declaration to be provided by RE if PAN of the individual is not available	Yes, If PAN is not available
8.	PEKRN	PAN Exempt Investor Category Number of the individual	No
			No
9.	CKYC Number	CKYC Number of the Individual	Declaration stating CKYC Number does not exist



#	Column Name	Column Name Description	
10.	Declaration (If CKYC	Declaration to be provided by RE if CKYC	Yes, If CKYC is not
10.	is not available)	Number of the individual is not available	available
11.	Passport Number	Passport Number of the individual	No
12.	NREGA Card	NREGA Card number of the individual	No
13.	Voter ID	Voter ID number of the individual	No
14.	Drivers License Number	Driver's License ID of the individual	No
15.	NPR	National Population Registry of the individual	No
16.	Identity verified using Aadhaar ID	Identity verified using Aadhaar ID Flag	No
17.	DIN / DPIN	Director ID number in case the individual is a director	No
18.	Address Line1	Address Line1 as part of Individual's Address	No
19.	Locality	Locality as part of Individual's Address	No
20.	Country	Country as part of Individual's Address	No
		Pin Code as part of Individual's Address	
		Please Note:	
		Portal:	
21.	Pin Code	Indian Addresses: The Pin-code will be validated against metadata maintained by FIU and will be available as dropdown.	No
		Non-Indian Addresses: The Pin-code will be a free text field.	
		Bulk files:	
		Separate fields are provisioned for Indian and Non-Indian addresses.	
	Ctata	State as part of Individual's Address	N -
22.	State	Please Note:	No



#	Column Name	Description	Mandatory
		Portal: Indian Addresses: The State will be validated against metadata maintained by FIU and will be available as dropdown. Non-Indian Addresses: The State will be a free text field and mandatory field will become non-mandatory. Bulk files:	
		Separate fields are provisioned for Indian and Non-Indian addresses.	
		District as part of Individual's Address	
		Please Note:	
		Portal:	
23.	District	Indian Addresses: The district will be validated against metadata maintained by FIU and will be available as dropdown.	No
		Non-Indian Addresses: The district will be a free text field and mandatory field will become non-mandatory.	
		Bulk files:	
		Separate fields are provisioned for Indian and Non-Indian addresses.	
		City / Village / Town as part of Individual's Address	
		Please Note:	
		Portal:	
24.	City / Village / Town	Indian Addresses: The City / Village / Town will be validated against metadata maintained by FIU and will be available as dropdown.	No
		Non-Indian Addresses: The City / Village / Town will be a free text field and	



#	Column Name	Description	Mandatory
		mandatory field will become non- mandatory.	
		Bulk files:	
		Separate fields are provisioned for Indian and Non-Indian addresses.	
25.	Secondary Address Line1	Address Line1 as part of Secondary Address of Entity	No
26.	Locality	Locality as part of Secondary Address of Entity	No
27.	Country	Country as part of Secondary Address of Entity	No
		Pin Code as part of Secondary Address of Entity	
		Please Note:	
		Portal:	
28.	Pin Code	Indian Addresses: The Pin-code will be validated against metadata maintained by FIU and will be available as dropdown.	No
		Non-Indian Addresses: The Pin-code will be a free text field.	
		Bulk files:	
		Separate fields are provisioned for Indian and Non-Indian addresses.	
		State as part of Secondary Address of Entity	
		Please Note:	
		Portal:	
29.	State	Indian Addresses: The State will be validated against metadata maintained by FIU and will be available as dropdown.	No
		Non-Indian Addresses: The State will be a free text field.	



#	Column Name	Description	Mandatory
		Bulk files: Separate fields are provisioned for Indian and Non-Indian addresses.	
		District as part of Secondary Address of Entity	
		Please Note:	
		Portal:	
30.	District	Indian Addresses: The district will be validated against metadata maintained by FIU and will be available as dropdown.	No
		<b>Non-Indian Addresses:</b> The district will be a free text field.	
		Bulk files:	
		Separate fields are provisioned for Indian and Non-Indian addresses.	
		City / Village / Town as part of Individual's Address	
		Please Note:	
		Portal:	
31.	City / Village / Town	Indian Addresses: The City / Village / Town will be validated against metadata maintained by FIU and will be available as dropdown.	No
		<b>Non-Indian Addresses:</b> The City / Village / Town will be a free text field	
		Bulk files:	
		Separate fields are provisioned for Indian and Non-Indian addresses.	
32.	Mobile Number	Mobile number of the individual	No

## 2.15.1.4 KYC Profile – Non-Individual Non-Customers (KCS4)

This table provides the format for reporting the KYC profile of non-individuals who are not the customers of the RE.

#	Column Name	Description	Mandatory
1.	Full Name	Full legal name of the Entity	Yes
2.	Company ID Type	Dropdown of Company ID Type (CIN/ FCRN/ LLPIN/ FLLPIN)	Yes, If Company ID Number is entered
3.	Company ID Number	Unique Company Identification number of the entity	No
4.	GSTIN	GSTIN of the entity	No
5.	PAN	PAN of the account holder	No
6.	Declaration (If PAN is not available)	Declaration to be provided by RE if PAN of the Entity is not available	Yes, If PAN is not available
7.	PEKRN	PAN Exempt Investor Category Number of the Entity	No
8.	Registered Address Line1	Address Line1 as part of Registered Address of Entity	No
9.	Locality	Locality as part of Registered Address of Entity	No
10.	Country	Country as part of Registered Address of Entity	No
		Pin Code as part of Registered Address of Entity	
		Please Note:	
		Portal:	
11.	Pin Code	Indian Addresses: The Pin-code will be validated against metadata maintained by FIU and will be available as dropdown.	No
		<b>Non-Indian Addresses:</b> The Pin-code will be a free text field.	
		Bulk files:	

#### Table 166: KYC profile - Non-Individual Non-Customers (KCS2)



#	Column Name	Description	Mandatory
		Separate fields are provisioned for Indian and Non-Indian addresses.	
		State as part of Registered Address of Entity	
		Please Note:	
		Portal:	
12.	State	Indian Addresses: The State will be validated against metadata maintained by FIU and will be available as dropdown.	No
		Non-Indian Addresses: The State will be a free text field.	
		Bulk files:	
		Separate fields are provisioned for Indian and Non-Indian addresses.	
		District as part of Registered Address of Entity	
	District	Please Note:	
		Portal:	
13.		Indian Addresses: The district will be validated against metadata maintained by FIU and will be available as dropdown.	No
		Non-Indian Addresses: The district will be a free text field.	
		Bulk files:	
		Separate fields are provisioned for Indian and Non-Indian addresses.	
	City / Village / Town	City / Village / Town as part of Registered Address of Entity	
14.		Please Note:	No
		Portal:	
		Indian Addresses: The City / Village / Town will be validated against metadata	



#	Column Name	Description	Mandatory
		maintained by FIU and will be available as dropdown.	
		<b>Non-Indian Addresses:</b> The City / Village / Town will be a free text field	
		Bulk files:	
		Separate fields are provisioned for Indian and Non-Indian addresses.	
15.	Secondary Address Line1	Address Line1 as part of Secondary Address of Entity	No
16.	Locality	Locality as part of Secondary Address of Entity	No
17.	Country	Country as part of Secondary Address of Entity	No
		Pin Code as part of Secondary Address of Entity	
		Please Note:	
		Portal:	
18.	Pin Code	Indian Addresses: The Pin-code will be validated against metadata maintained by FIU and will be available as dropdown.	No
		Non-Indian Addresses: The Pin-code will be a free text field.	
		Bulk files:	
		Separate fields are provisioned for Indian and Non-Indian addresses.	
		State as part of Secondary Address of Entity	
		Please Note:	
19.	State	Portal:	No
		Indian Addresses: The State will be validated against metadata maintained by FIU and will be available as dropdown.	



#	Column Name	Description	Mandatory
		Non-Indian Addresses: The State will be a free text field.	
		Bulk files:	
		Separate fields are provisioned for Indian and Non-Indian addresses.	
		District as part of Secondary Address of Entity	
		Please Note:	
		Portal:	
20.	District	Indian Addresses: The district will be validated against metadata maintained by FIU and will be available as dropdown.	No
		Non-Indian Addresses: The district will be a free text field.	
		Bulk files:	
		Separate fields are provisioned for Indian and Non-Indian addresses.	
		City / Village / Town as part of Entity Address	
		Please Note:	
		Portal:	
21.	City / Village / Town	Indian Addresses: The City / Village / Town will be validated against metadata maintained by FIU and will be available as dropdown.	No
		Non-Indian Addresses: The City / Village / Town will be a free text field	
		Bulk files:	
		Separate fields are provisioned for Indian and Non-Indian addresses.	
22.	Mobile Number	Mobile number of the account holder (Option available to add multiple values)	No



#### 2.15.2 Transaction Formats

#### 2.15.2.1 Suspicious Real Estate Transaction (TS13)

This table provides the format for reporting the suspicious transaction.

#### Mandatory # Column Name Description Date Date of the transaction Yes 1. Time Time of the transaction No 2. Transaction ID Unique Transaction ID Yes 3. Amount of the transaction Transaction Amount Yes 4. Whether transaction was a debit or a credit Yes Transaction Type 5. transaction What instrument/ channel was used to conduct the transaction (Cash/Cheque/DD/Card Payment Mode Yes 6. Payment/POS/ NEFT/ RTGS/ UPI/ IMPS/ Wallet) ID of the branch at which transaction was Transaction Branch Yes, if Payment Mode is conducted in the case where Payment Mode is 7. ID cash Cash ID of the instrument used to conduct transaction in Yes, if Payment mode is Instrument ID 8. the case where payment mode is Cash/Cheque/DD cash/cheque/DD Name of the bank which issued the card used to conduct the reported transaction in the case Issuing Bank Name No 9. where payment mode is Card Payment/POS Country of the bank which issued the card used to **Issuing Bank** conduct the reported transaction in the case No 10. Country where payment mode is Card Payment/POS Card number of the card used to conduct Card Number transaction in the case where payment mode is No 11. Card Payment/POS IFSC Number(s) on which the reported IFSC transaction(s) took place in case payment mode is No 12. NEFT/RTGS/Cheque/DD

#### Table 167: Suspicious Real Estate Transaction (TS13)



#	Column Name	Description	Mandatory
13.	Account Number	Account Number(s) on which the reported transaction(s) took place in case payment mode is <b>NEFT/RTGS/Cheque/DD</b>	No
14.	VPA	Unique VPA of the entity conducting the reported transaction in case payment mode is <b>UPI</b>	No
15.	Mobile Number	Mobile number of the entity conducting the reported transaction in case payment mode is <b>IMPS</b>	No
16.	Wallet Name	Name of the wallet used for the transaction in case payment mode is <b>Wallet</b>	Yes (Threshold)

## 2.15.2.2 Real Estate Cash Transaction (TC4)

This table provides the format for reporting the cash transactions.

Table 167: Red	al Estate Cash	Transaction	(TC4)

#	Column Name	Description	Mandatory
1.	Date	Date of the transaction	Yes
2.	Time	Time of the transaction	No
3.	Transaction ID	Unique Transaction ID	Yes
4.	Transaction Amount	Amount of the transaction	Yes
5.	Transaction Type	Whether transaction was a debit or a credit transaction	Yes
6.	Transaction Branch ID	ID of the branch at which transaction was conducted	No

## 2.15.2.3 Real Estate Counterfeit Transaction (CC2)

This transaction profile will be filled in the scenario the RE wishes to report a counterfeit currency transaction.

#### Table 168: Real Estate Counterfeit Transaction (CC2)

#	Column Name	Description	Mandatory
1.	Transaction ID	Unique Transaction ID	Yes



#	Column Name	Description	Mandatory
2.	Date of Detection	Date of the transaction	Yes
3.	Branch ID ID of the branch where the transaction was conducted		Yes
4.	Total Amount of Transaction	The total amount of the transaction involved in detection of counterfeit currency	Yes
5.	Tendering Person Name	Name of the entity depositing the counterfeit instrument	No
6.	FICN / Fake Foreign Currency Face Value	The fake Indian currency note, or fake foreign currency note value. This amount should reconcile with the sum of fake currency values provided in counterfeit details.	Yes
7.	Narration	Free text narration summarising the report	Yes
8.	Police Informed	Whether the police were informed of the detection of counterfeit Instrument (Yes/ No/ N.A.)	Yes
9.	FIR Details	If the police department has been informed and FIR has been registered, provide details of the FIR filed	No
		Counterfeit Instrument	
10.	Transaction ID	Unique Transaction ID	Yes
11.	Instrument Type	What instrument was detected to be counterfeit. Acceptable Values are Cash Cheque, DD, Others	Yes
12.	Instrument Serial Numbers	Serial number(s) of the counterfeit instrument(s) detected	No
13.	Instrument Denomination	What is the denomination of the counterfeit currency, in case the Counterfeit Instrument Type is Cash Multiple denominations are allowed. The sum of all such fake currency values should reconcile with the FICN / FCRN Face Value provided in transaction details.	Yes, if Counterfeit Instrument Type is Cash
14.	Instrument Count	Number of counterfeit instruments detected	Yes
15.	Currency Code	The currency code of the counterfeit instrument, if the 'Counterfeit Instrument Type' is 'Cash'	No



#	Column Name	Description	Mandatory
16.	Other Instrument Type	The instrument type, if the 'Counterfeit Instrument Type' is 'Other'	No
17.	Amount	The total amount of the transaction involved in detection of counterfeit currency	Yes

## 2.15.3 Grounds of Suspicion (GS1)

Initial Display will show the KYC Profile. All but the last field will be Auto Populated by the system and will be non-editable in the GoS format.

#	Column Name	Description	Mandatory
1.	Name	Name of the entity to be reported	Auto Populated
2.	Address		Auto Populated
3.	PAN (mandatory) PAN to be provided or bank to attest 'not available'	PAN of the entity to be reported.	Auto Populated
4.	Unique ID (CKYC/GSTN/CIN)		Auto Populated
5.	Risk		Auto Populated
6.	Profession/ LOB		Auto Populated
7.	Income (per year)		Auto Populated
8.	Role (Main / associate)	If there are multiple entities mentioned in the STR the PO would identify the main person and the associated persons	To be filled by PO

Table 169: Grounds of	Suspicion - KYC (GS1)
-----------------------	-----------------------

The second part will display the transactions which were reported. These transactions will be Auto Populated by the system and will be non-editable in the GoS format.

Table 170: Grounds of Suspicion - Transactions (GS1)

Type of Transaction	Total Debit	Total Credit	Transaction Count	Amount (in INR)
Suspicious Transaction				

The third part will display the account/Policy/Property profile of all reported accounts in the following format. These fields will be Auto Populated by the system based on the entered Account or Policy Number or Property and will be non-editable in the GoS format.

Ground of Suspicion for Property Profile:

#### Table 171: Property Profile

Column Name	Description	Mandatory
Property ID	The unique id of the property as registered with registrar	Auto Populated
Property Type	<ul> <li>The type of property:</li> <li>1. Land</li> <li>2. Residential</li> <li>3. Commercial</li> <li>4. Industrial</li> <li>5. Others</li> </ul>	Auto Populated
Other Property Types	Other property types if 'Property Type' is selected as 'Others'.	Auto Populated
Total consideration Value	The total consideration value of the property	Auto Populated
Source of Finance	<ul> <li>The source of finance of the transaction</li> <li>1. Mortgage</li> <li>2. Loan</li> <li>3. Self-financed</li> <li>4. Inheritance</li> <li>5. Transfer</li> <li>6. Others</li> </ul>	Auto Populated
Sub-registrar Jurisdiction	Sub-registrar Jurisdiction	Auto Populated

RE will be required to mention the below details of the fund flow on the reported transactions

Table 172: Grounds of Suspicion - Fund Flow (GS1)

Field	Description	Mandatory



Source of Funds	Free text field detailing from whom did the concerned entity receive the funds which were reported	Yes
Destination of funds	Free text field detailing to whom did the concerned entity send the funds which were reported	Yes

## RE will then be required to add tags to the report depending on suspicions.

### Table 173: Grounds of Suspicion - Tagging (GS1)

Field	Description	Mandatory
Suspicion due to	<ul> <li>A choice will need to be made from the 4 main sources of suspicion</li> <li>Proceeds of crime</li> <li>Unusual or complex transactions</li> <li>No economic rationale or bonafide purposes</li> <li>(Suspicion of) financing of terrorism</li> </ul>	Yes
Source of alert	A choice will need to be made from the 10 main sources of STR trigger	Yes
Red Flag Indicator	A choice will need to be made from a list which will be available as a drop down based on source selected above, as per applicable RE category	Yes
Type of suspicion	A choice will need to be made from a high-level dictionary which will be provided, with an option to add a new tag.	Yes

RE will then respond to queries that would be system generated based on the alerts selected above. RE will also add the detailed narration and if available, attachments.

Field	Field Description	
Queries (One or more)	Based on the tags submitted under "Type of suspicion" by the RE, the system would prompt a set of relevant queries for the RE to answer. These queries would help the FIU understand the case better and support the respective LEA.	No
NarrationRE will be required to enter a narration, explaining the RE's point of view, explaining the reasons leading to the suspicion on the entity. This free text will be limited to		Yes

## Table 174: Grounds of Suspicion: Queries, Attachment and Narration (GS1)



Field	Description	Mandatory
	20,000 characters and will be expected to have the details of the entity, his suspicious activities and any information which might be relevant to the report	
Attachments	RE will have an option to attach any documents to the report which may help the FIU or the relevant LEA in processing the report.	Yes
	Up to 5 attachments will be allowed to be attached, size of each not exceeding 5MB	

2.16 Reporting Formats for Dealer in Precious Metals and Stones

This section covers the reporting formats for Dealer in Precious Metals and Stones.

2.16.1 KYC Formats

This section covers the KYC formats, to be reported by Dealer in Precious Metals and Stones.

2.16.1.1 KYC Profile – Individual Non-Customers (KCS1)

This table provides the format for reporting the KYC profile of individuals who are not the customers of the RE.

#	Column Name	Description	Mandatory
1.	First Name	First name of the individual	Yes
2.	Middle Name	Middle name of the individual	No
3.	Last Name	Last name of the individual	No
4.	Declaration (If Last name is not available)	Declaration to be provided by RE if Last Name of the individual is not available	Yes, if Last name is not available
5.	Date of Birth	Date of Birth of the individual	No
6.	PAN	PAN of the account	No
7.	Declaration (If PAN is not available)	Declaration to be provided by RE if PAN of the individual is not available	Yes, If PAN is not available
8.	PEKRN	PAN Exempt Investor Category Number of the individual	No
9.	CKYC Number	CKYC Number of the Individual	No

Table 175: KYC Profile - Individual Non-customers (	(KCS1)	)



#	Column Name	Description	Mandatory
			Declaration stating CKYC Number does not exist
10.	Declaration (If CKYC is not available)	Declaration to be provided by RE if CKYC Number of the individual is not available	Yes, If CKYC is not available
11.	Passport Number	Passport Number of the individual	No
12.	NREGA Card	NREGA Card number of the individual	No
13.	Voter ID	Voter ID number of the individual	No
14.	Drivers License Number	Driver's License ID of the individual	No
15.	NPR	National Population Registry of the individual	No
16.	Identity verified using Aadhaar ID	Identity verified using Aadhaar ID Flag	No
17.	DIN / DPIN	Director ID number in case the individual is a director	No
18.	Address Line1	Address Line1 as part of Individual's Address	No
19.	Locality	Locality as part of Individual's Address	No
20.	Country	Country as part of Individual's Address	No
21.	Pin Code	<ul> <li>Pin Code as part of Individual's Address</li> <li><u>Please Note:</u></li> <li>Portal:</li> <li>Indian Addresses: The Pin-code will be validated against metadata maintained by FIU and will be available as dropdown.</li> <li>Non-Indian Addresses: The Pin-code will be a free text field.</li> <li>Bulk files:</li> <li>Separate fields are provisioned for Indian and Non-Indian addresses.</li> </ul>	No
22.	State	State as part of Individual's Address	No



#	Column Name	Description	Mandatory
		Please Note:	
		Portal:	
		Indian Addresses: The State will be validated against metadata maintained by FIU and will be available as dropdown.	
		<b>Non-Indian Addresses:</b> The State will be a free text field and mandatory field will become non-mandatory.	
		Bulk files:	
		Separate fields are provisioned for Indian and Non-Indian addresses.	
		District as part of Individual's Address	
		Please Note:	
		Portal:	
23.	District	Indian Addresses: The district will be validated against metadata maintained by FIU and will be available as dropdown.	No
		Non-Indian Addresses: The district will be a free text field and mandatory field will become non-mandatory.	
		Bulk files:	
		Separate fields are provisioned for Indian and Non-Indian addresses.	
		City / Village / Town as part of Individual's Address	
		Please Note:	
		Portal:	
24.	City / Village / Town	Indian Addresses: The City / Village / Town will be validated against metadata maintained by FIU and will be available as dropdown.	No
		Non-Indian Addresses: The City / Village / Town will be a free text field and	



#	Column Name	Description	Mandatory
		mandatory field will become non- mandatory.	
		Bulk files:	
		Separate fields are provisioned for Indian and Non-Indian addresses.	
25.	Mobile Number	Mobile number of the individual	No
26.	Secondary Address Line1	Address Line1 as part of Secondary Address of Individual	No
27.	Locality	Locality as part of Secondary Address of Individual	No
28.	Country	Country as part of Secondary Address of Individual	No
29.	Pin Code	<ul> <li>Pin Code as part of Secondary Address of Individual</li> <li>Please Note:</li> <li>Portal:</li> <li>Indian Addresses: The Pin-code will be validated against metadata maintained by FIU and will be available as dropdown.</li> <li>Non-Indian Addresses: The Pin-code will be a free text field.</li> <li>Bulk files:</li> <li>Separate fields are provisioned for Indian and Non-Indian addresses.</li> </ul>	No
30.	State	State as part of Secondary Address of Individual <u>Please Note:</u> Portal: Indian Addresses: The State will be validated against metadata maintained by FIU and will be available as dropdown.	No



#	Column Name	Description	Mandatory
		Non-Indian Addresses: The State will be a free text field.	
		Bulk files:	
		Separate fields are provisioned for Indian and Non-Indian addresses.	
		District as part of Secondary Address of Individual	
		Please Note:	
		Portal:	
31.	District	Indian Addresses: The district will be validated against metadata maintained by FIU and will be available as dropdown.	No
		Non-Indian Addresses: The district will be a free text field.	
		Bulk files:	
		Separate fields are provisioned for Indian and Non-Indian addresses.	
		City / Village / Town as part of Secondary Address of Individual	
		Please Note:	
		Portal:	
32.	City / Village / Town	Indian Addresses: The City / Village / Town will be validated against metadata maintained by FIU and will be available as dropdown.	No
		<b>Non-Indian Addresses:</b> The City / Village / Town will be a free text field	
		Bulk files:	
		Separate fields are provisioned for Indian and Non-Indian addresses.	

## 2.16.1.2 KYC Profile – Non-Individual Non-Customers (KCS2)

This table provides the format for reporting the KYC profile of non-individuals who are not the customers of the RE.

#	Column Name	Description	Mandatory
1.	Full Name	Full legal name of the Entity	Yes
2.	Company ID Type	Dropdown of Company ID Type (CIN/ FCRN/ LLPIN/ FLLPIN)	No (Yes, If Company ID Number is entered)
3.	Company ID Number	Unique Company Identification number of the entity	No
4.	GSTIN	GSTIN of the entity	No
5.	PAN	PAN of the account holder	No
6.	Declaration (If PAN is not available)	Declaration to be provided by RE if PAN of the Entity is not available	Yes, If PAN is not available
7.	PEKRN	PAN Exempt Investor Category Number of the Entity	No
8.	Registered Address Line1	Address Line1 as part of Registered Address of Entity	No
9.	Locality	Locality as part of Registered Address of Entity	No
10.	Country	Country as part of Registered Address of Entity	No
		Pin Code as part of Registered Address of Entity	
		Please Note:	
		Portal:	
11.	Pin Code	Indian Addresses: The Pin-code will be validated against metadata maintained by FIU and will be available as dropdown.	No
		Non-Indian Addresses: The Pin-code will be a free text field.	

Table 176: KYC profile - Non-Individual Non-Customers (KCS2)



#	Column Name	Description	Mandatory
		Bulk files: Separate fields are provisioned for Indian and Non-Indian addresses.	
		State as part of Registered Address of Entity	
		Please Note:	
		Portal:	
12.	State	Indian Addresses: The State will be validated against metadata maintained by FIU and will be available as dropdown.	No
		Non-Indian Addresses: The State will be a free text field.	
		Bulk files:	
		Separate fields are provisioned for Indian and Non-Indian addresses.	
		District as part of Registered Address of Entity	
		Please Note:	
		Portal:	
13.	District	Indian Addresses: The district will be validated against metadata maintained by FIU and will be available as dropdown.	No
		Non-Indian Addresses: The district will be a free text field.	
		Bulk files:	
		Separate fields are provisioned for Indian and Non-Indian addresses.	
		City / Village / Town as part of Registered Address of Entity	
14.	City / Village / Town	Please Note:	No
		Portal:	



#	Column Name	Description	Mandatory
		Indian Addresses: The City / Village / Town will be validated against metadata maintained by FIU and will be available as dropdown.	
		Non-Indian Addresses: The City / Village / Town will be a free text field	
		Bulk files:	
		Separate fields are provisioned for Indian and Non-Indian addresses.	
15.	Secondary Address Line1	Address Line1 as part of Secondary Address of Entity	No
16.	Locality	Locality as part of Secondary Address of Entity	No
17.	Country	Country as part of Secondary Address of Entity	No
		Pin Code as part of Secondary Address of Entity <u>Please Note:</u>	
		Portal:	
18.	Pin Code	Indian Addresses: The Pin-code will be validated against metadata maintained by FIU and will be available as dropdown.	No
		Non-Indian Addresses: The Pin-code will be a free text field.	
		Bulk files:	
		Separate fields are provisioned for Indian and Non-Indian addresses.	
		State as part of Secondary Address of Entity	
19.	State	Please Note:	No
		Portal:	
		Indian Addresses: The State will be validated against metadata maintained	



#	Column Name	Description	Mandatory
		by FIU and will be available as dropdown.	
		Non-Indian Addresses: The State will be a free text field.	
		Bulk files:	
		Separate fields are provisioned for Indian and Non-Indian addresses.	
		District as part of Secondary Address of Entity	
		Please Note:	
		Portal:	
20.	District	Indian Addresses: The district will be validated against metadata maintained by FIU and will be available as dropdown.	No
		Non-Indian Addresses: The district will be a free text field.	
		Bulk files:	
		Separate fields are provisioned for Indian and Non-Indian addresses.	
		City / Village / Town as part of Secondary Address of Entity	
		Please Note:	
		Portal:	
21.	City / Village / Town	Indian Addresses: The City / Village / Town will be validated against metadata maintained by FIU and will be available as dropdown.	No
		<b>Non-Indian Addresses:</b> The City / Village / Town will be a free text field	
		Bulk files:	
		Separate fields are provisioned for Indian and Non-Indian addresses.	

#	Column Name	Description	Mandatory
22.	Mobile Number	Mobile number of the account holder (Option available to add multiple values)	No

### 2.16.2 Transaction Formats

## 2.16.2.1 Suspicious Dealer in Precious Metals and Stones Transaction (TS15)

This table provides the format for reporting the suspicious transaction.

### Table 177: Suspicious Dealer in Precious Metals and Stones Transaction (TS15)

#	Column Name	Description	Mandatory
1.	Transaction ID	Unique transaction record number	Yes
2.	Transaction Date	Date of the transaction	Yes
3.	Customer Name	Name of the main customer	Yes
4.	Transaction Amount	Amount of the transaction	Yes
5.	Transaction Type	<ul> <li>Whether the transaction is debit or credit. Valid values are</li> <li>Purchase</li> <li>Sale</li> </ul>	Yes
6.	Transaction Mode	The mode of transaction. Valid values are: Cash Cheque DD Bank Transfer UPI Wallet Card	Yes
7.	Instrument ID / Account Number	Mandatory if the mode of transaction is cheque / DD / Bank Transfer / UPI / Wallet / Card	No
8.	IFSC	Mandatory if the mode of transaction is Bank Transfer	No
9.	RE Branch ID	Branch code where the transaction is conducted	Yes



#	Column Name	Description	Mandatory
10.	Precious Metal / Stone Type	Precious Metal / Stone Type related to the transaction	Yes
11.	Narration	Provide narration of transaction	No

## 2.16.3 Grounds of Suspicion (GS1)

Initial Display will show the KYC Profile. All but the last field will be Auto Populated by the system and will be non-editable in the GoS format.

#	Column Name	Description	Mandatory
1.	Name	Name of the entity to be reported	Auto Populated
2.	Address		Auto Populated
3.	PAN (mandatory) PAN to be provided or bank to attest 'not available'	PAN of the entity to be reported.	Auto Populated
4.	Unique ID (CKYC/GSTN/CIN)		Auto Populated
5.	Risk		Auto Populated
6.	Profession/ LOB		Auto Populated
7.	Income (per year)		Auto Populated
8.	Role (Main / associate)	If there are multiple entities mentioned in the STR the PO would identify the main person and the associated persons	To be filled by PO

Table 178: Grounds of Suspicion - KYC (GS1)

The second part will display the transactions which were reported. These transactions will be Auto Populated by the system and will be non-editable in the GoS format.

Table 179: Grounds of Suspicion - Transactions (GS1)

Type of Transaction	Total Debit	Total Credit	Transaction Count	Amount (in INR)
Suspicious Transaction				

The third part will display the account/Policy/Property profile of all reported accounts in the following format. These fields will be Auto Populated by the system based on the entered Account or Policy Number or Property and will be non-editable in the GoS format.

This Section is not applicable for Dealer in Precious Metals and Stones.

RE will be required to mention the below details of the fund flow on the reported transactions

### Table 180: Grounds of Suspicion - Fund Flow (GS1)

Field	Description	Mandatory
Source of Funds	Free text field detailing from whom did the concerned entity receive the funds which were reported	Yes
Destination of funds	Free text field detailing to whom did the concerned entity send the funds which were reported	Yes

## RE will then be required to add tags to the report depending on suspicions

### Table 181: Grounds of Suspicion - Tagging (GS1)

Field	Description	Mandatory
A choice will need to be made from the 4 main sources of suspicion         Suspicion due to       - Proceeds of crime         - Unusual or complex transactions         - No economic rationale or bonafide purposes         - (Suspicion of) financing of terrorism		Yes
Source of alert	A choice will need to be made from the 10 main sources of STR trigger	Yes
Red Flag Indicator	A choice will need to be made from a list which will be available as a drop down based on source selected above, as per applicable RE category	Yes
Type of suspicion	A choice will need to be made from a high-level dictionary which will be provided, with an option to add a new tag.	

RE will then respond to queries that would be system generated based on the alerts selected above. RE will also add the detailed narration and if available, attachments.

Field	Description	Mandatory
Queries (One or more)	Based on the tags submitted under "Type of suspicion" by the RE, the system would prompt a set of relevant queries for the RE to answer. These queries would help the FIU understand the case better and support the respective LEA.	No
Narration	RE will be required to enter a narration, explaining the RE's point of view, explaining the reasons leading to the suspicion on the entity. This free text will be limited to 20,000 characters and will be expected to have the details of the entity, his suspicious activities and any information which might be relevant to the report	Yes
Attachments	RE will have an option to attach any documents to the report which may help the FIU or the relevant LEA in processing the report. Up to 5 attachments will be allowed to be attached, size of each not exceeding 5MB	Yes

2.17 Reporting Formats for Virtual Digital Assets Service Provider

This section covers the reporting formats for Virtual Digital Assets Service Provider.

# 2.17.1 KYC Formats

This section covers the KYC formats, for both customers and non-customers, to be reported by Virtual Digital Assets Service Provider.

2.17.1.1 KYC Profile – Individuals (KC7)

This table provides the format for reporting the KYC profile of individual customers.

#	Column Name	Description	Mandatory
1.	Unique ID	Unique Customer Identification Code	Yes
2.	First name	First name of the client / beneficial owner	Yes
3.	Middle name	Middle name of the client / beneficial owner	No

Table 183: KYC Profile – Individuals (KC7)



#	Column Name	Description	Mandatory
4.	Last name	Last name of the client / beneficial owner	No, with declaration stating Last name does not exist
5.	Declaration (If Last name is not available)	Declaration to be provided by RE if Last Name of the client / beneficial owner is not available	Yes, if Last name is not available
6.	Gender	Gender of the client / beneficial owner	No
7.	Nationality	Nationality of the client / beneficial owner	Yes
8.	Name of Father	Client / beneficial owner's Father's Name	No
9.	Name of Mother	Client / beneficial owner's Mother's Name	No
10.	Spouse/Partner Name	Client / beneficial owner's Spouse's/Partner's Name	No
11.	Mobile Number	Mobile number of the client / beneficial owner	Yes (Threshold)
12.	Telephone Number	Landline Phone Number of the client / beneficial owner	No
13.	Email ID	E-Mail ID of the client / beneficial owner	No
14.	Date of Birth	Date of Birth of the client / beneficial owner	Yes
15.	Permanent Address 1	Address Line 1 as part of permanent address.	Yes
16.	Permanent Address Locality	Locality as part of permanent address	Yes
17.	Permanent Address Country	Country as part of permanent address	Yes
18.	Permanent Address Pin Code	Pin Code as part of permanent address.	Yes
19.	Permanent Address State	State as part of permanent address.	Yes
20.	Permanent Address District	District as part of permanent address.	Yes
21.	Permanent Address City / Village / Town	City / Village / Town as part of permanent address.	Yes
22.	PAN	PAN of the account holder	Yes (Threshold)



#	Column Name	Description	Mandatory
23.	Declaration (If PAN is not available)	Declaration to be provided by RE if PAN of the account Holder is not available	Yes, If PAN is not available
24.	Other Identifier Type	<ul> <li>One out of the following should be provided:</li> <li>1. CKCYC</li> <li>2. Passport</li> <li>3. Voter's Identity Card</li> <li>4. Driving License</li> <li>5. Identity Card Issue by Employer</li> <li>6. Letter from Authorised Person</li> </ul>	Yes, If PAN is not available
25.	Customer Risk Level	Risk level assigned to the individual as per last risk assessment (Low / Medium/ High)	Yes

Account Details

To be filled for every account held by the reported customer within the RE

26.	Account Type	The type of the account needs to be selected	Yes
27.	Account Number	Account numbers of the account held by the customer.	Yes
28.	Account Status	Status of the account (Active/ Dormant/ Closed/Inactive/Blocked/Frozen)	Yes
29.	Reason for Account Freeze	Specify the reason of Account Freeze	Yes, if Account Status=Frozen
30.	Date of Account Opening	Date of the opening of the account	Yes
31.	Date of Account Closing	Date of closing of the account	Yes, In case of Closed accounts
32.	Branch Code of Account	ID of the branch on which the account was opened	Yes
33.	No Of Debits (In last 12 months)	Number of Debit transactions in the 12 months preceding the first reported transaction	Yes
34.	Total Debit Amount (In last 12 months)	Total amount of debit transactions in the 12 months preceding the first reported transaction	Yes
35.	No Of Credits (In last 12 months)	Number of credit transactions in the 12 months preceding the first reported transaction	Yes
36.	Total Credit Amount (In last 12 months)	Total amount of credit transactions in the 12 months preceding the first reported transaction	Yes



#	Column Name	Description	Mandatory
37.	No Of Cash Transaction (In last 12 months)	Number of cash transactions in the 12 months preceding the first reported transaction	Yes
38.	Total Cash Deposit (In last 12 months)	Total credit amount in the 12 months preceding the first reported transaction	Yes
39.	Total Cash Withdrawal (In last 12 months)	Total debit amount in cash in the 12 months preceding the first reported transaction	Yes
40.	Reason for Account Freeze	Reason to entered if Account Status is 'Frozen'	Yes, If Account Status = Frozen

Account Person	The customers and non-customers should be
Relation	linked to the account

41.	Account Number	Will be dropdown of the already entered Account Number in the Account Details	Yes
42.	Relationship Type	How the customer / non-customer is related to the mentioned account number (Primary Account Holder, Secondary Account Holder, Authorised Signatory, Beneficiary, Nominee, Guarantor)	Yes
43.	Individual / Non- Individual	Specify if the KYC of the linked person is individual or non-individual	Yes
44.	Unique Reference Number	Specify the UCIC/ Unique ID of the KYC of the linked person	Yes, if the linked person is a customer
45.	Name of non- customer	Specify the name of the non-customer, the details need to be provided as simplified KYC	Yes, if the linked person is a non-customer

# 2.17.1.2 KYC Profile – Non-Individual (KC8)

This table provides the format for reporting the KYC profile of non-individual customers.

### Table 184: KYC Profile – Non-Individual (KC8)

#	Column Name	Description	Mandatory
1.	Unique ID	Unique Customer Identification Code	Yes
2.	Name	Name of the Non-Individual	Yes



#	Column Name	Description	Mandatory
3.	Principal place of business	Principal place of business of the Non- Individual	No
4.	Mobile Number	Mobile number of the Non-Individual	Yes (Threshold)
5.	Telephone Number	Landline Phone Number of the Non- Individual	No
6.	Fax Number	Fax Number of the Non-Individual	No
7.	Email ID	E-Mail ID of the client / beneficial owner	No
8.	Address 1	Address Line 1 as part of address.	Yes
9.	Address Locality	Locality as part of address	Yes
10.	Address Country	Country as part of address	Yes
11.	Address Pin Code	Pin Code as part of address.	Yes
12.	Address State	State as part of address.	Yes
13.	Address District	District as part of address.	Yes
14.	Address City / Village / Town	City / Village / Town as part of address.	Yes
15.	Valid Documents	<ul> <li>Name of one of the valid documents should be provided:</li> <li>1. Certificate of incorporation and memorandum &amp; articles of association</li> <li>2. Resolution of Board of Directors</li> <li>3. Power of Attorney</li> <li>4. PAN allotment letter</li> <li>5. Telephone bill</li> <li>6. Registration Certificate</li> <li>7. Partnership Deed</li> <li>8. Other Valid Document</li> <li>9. Resolution of managing body</li> </ul>	Yes
16.	Name of Other Valid Document	Name of Other Valid Document	Yes, if Valid Documents = 'Other Valid Document'
17.	Customer Risk Level	Risk level assigned to the individual as per last risk assessment (Low / Medium/ High)	Yes
18.	Company ID Type	Dropdown of the Company ID Type (CIN / FCRN / LLPIN / FLLPIN / SEBI ID)	Yes, If Company ID Number is entered



#	Column Name	Description	Mandatory
19.	Company ID Number	Unique ID Number assigned to the customer (CIN / FCRN / LLPIN / FLLPIN / SEBI ID)	One out of the 5 identifiers (Unique Identification number, GSTIN, PAN, TAN, No identifier available) is mandatory
20.	GSTIN	GST ID number of the entity	One out of the 5 identifiers (Unique Identification number, GSTIN, PAN, TAN, No identifier available) is mandatory
21.	PAN	PAN of the entity	One out of the 5 identifiers (Unique Identification number, GSTIN, PAN, TAN, No identifier available) is mandatory Declaration stating PAN
		Declaration to be provided by RE if PAN of	does not exist
22.	Declaration (If PAN is not available)	Declaration to be provided by RE if PAN of the entity is not available	Yes, If PAN is not available
23.	PEKRN	PEKRN of the entity	No
24.	TAN	TAN of the entity	One out of the 5 identifiers (Unique Identification number, GSTIN, PAN, TAN, No identifier available) is mandatory
25.	No identifier available	No identifier available Flag to be checked if No identifier is available for the Entity	One out of the 5 identifiers (Unique Identification number, GSTIN, PAN, TAN, No identifier available) is mandatory Threshold Based mandatory



#	Column Name	Description	Mandatory
	Account Details	To be filled for every account held by the reported customer within the RE	
26.	Account Type	The type of the account needs to be selected	Yes
27.	Account Number	Account numbers of the account held by the customer.	Yes
28.	Account Status	Status of the account (Active/ Dormant/ Closed/Inactive/Blocked/Frozen)	Yes
29.	Reason for Account Freeze	Specify the reason of Account Freeze	Yes, if Account Status=Frozen
30.	Date of Account Opening	Date of the opening of the account	Yes
31.	Date of Account Closing	Date of closing of the account	Yes, In case of Closed accounts
32.	Branch Code of Account	ID of the branch on which the account was opened	Yes
33.	No Of Debits (In last 12 months)	Number of Debit transactions in the 12 months preceding the first reported transaction	Yes
34.	Total Debit Amount (In last 12 months)	Total amount of debit transactions in the 12 months preceding the first reported transaction	Yes
35.	No Of Credits (In last 12 months)	Number of credit transactions in the 12 months preceding the first reported transaction	Yes
36.	Total Credit Amount (In last 12 months)	Total amount of credit transactions in the 12 months preceding the first reported transaction	Yes
37.	No Of Cash Transaction (In last 12 months)	Number of cash transactions in the 12 months preceding the first reported transaction	Yes
38.	Total Cash Deposit (In last 12 months)	Total credit amount in the 12 months preceding the first reported transaction	Yes
39.	Total Cash Withdrawal (In last 12 months)	Total debit amount in cash in the 12 months preceding the first reported transaction	Yes



#	Column Name	Description	Mandatory
10	Reason for Account	Reason to entered if Account Status is	Yes, If Account Status =
40.	Freeze	'Frozen'	Frozen

# Account Person Relation The customers and non-customers should be linked to the account

41.	Account Number	Will be dropdown of the already entered Account Number in the Account Details	Yes
42.	Relationship Type	How the customer / non-customer is related to the mentioned account number (Primary Account Holder, Secondary Account Holder, Authorised Signatory, Beneficiary, Nominee, Guarantor)	Yes
43.	Individual / Non- Individual	Specify if the KYC of the linked person is individual or non-individual	Yes
44.	Unique Reference Number	Specify the UCIC/ Unique ID of the KYC of the linked person	Yes, if the linked person is a customer
45.	Name of non-customer	Specify the name of the non-customer, the details need to be provided as simplified KYC	Yes, if the linked person is a non-customer

## 2.17.1.3 KYC Profile – Individual Non-Customers (KCS1)

This table provides the format for reporting the KYC profile of individuals who are not the customers of the RE.

#	Column Name	Description	Mandatory
1.	First Name	First name of the individual	Yes
2.	Middle Name	Middle name of the individual	No
3.	Last Name	Last name of the individual	No
4.	Declaration (If Last name is not available)	Declaration to be provided by RE if Last Name of the individual is not available	Yes, if Last name is not available
5.	Date of Birth	Date of Birth of the individual	No

### Table 185: KYC Profile - Individual Non-customers (KCS1)



#	Column Name	Description	Mandatory
6.	PAN	PAN of the account	No
7.	Declaration (If PAN is not available)	Declaration to be provided by RE if PAN of the individual is not available	Yes, If PAN is not available
8.	PEKRN	PAN Exempt Investor Category Number of the individual	No
9.	CKYC Number	CKYC Number of the Individual	No Declaration stating CKYC Number does not exist
10.	Declaration (If CKYC is not available)	Declaration to be provided by RE if CKYC Number of the individual is not available	Yes, If CKYC is not available
11.	Passport Number	Passport Number of the individual	No
12.	NREGA Card	NREGA Card number of the individual	No
13.	Voter ID	Voter ID number of the individual	No
14.	Drivers License Number	Driver's License ID of the individual	No
15.	NPR	National Population Registry of the individual	No
16.	Identity verified using Aadhaar ID	Identity verified using Aadhaar ID Flag	No
17.	DIN / DPIN	Director ID number in case the individual is a director	No
18.	Address Line1	Address Line1 as part of Individual's Address	No
19.	Locality	Locality as part of Individual's Address	No
20.	Country	Country as part of Individual's Address	No
21.	Pin Code	Pin Code as part of Individual's Address Please Note: Portal: Indian Addresses: The Pin-code will be	No
		validated against metadata maintained	



#	Column Name	Description	Mandatory
		by FIU and will be available as dropdown.	
		Non-Indian Addresses: The Pin-code will be a free text field.	
		Bulk files:	
		Separate fields are provisioned for Indian and Non-Indian addresses.	
		State as part of Individual's Address	
		Please Note:	
		Portal:	
22.	State	Indian Addresses: The State will be validated against metadata maintained by FIU and will be available as dropdown.	No
		Non-Indian Addresses: The State will be a free text field and mandatory field will become non-mandatory.	
		Bulk files:	
		Separate fields are provisioned for Indian and Non-Indian addresses.	
		District as part of Individual's Address	
		Please Note:	
		Portal:	
23.	District	Indian Addresses: The district will be validated against metadata maintained by FIU and will be available as dropdown.	No
		Non-Indian Addresses: The district will be a free text field and mandatory field will become non-mandatory.	
		Bulk files:	
		Separate fields are provisioned for Indian and Non-Indian addresses.	



#	Column Name	Description	Mandatory
		City / Village / Town as part of Individual's Address <u>Please Note:</u> Portal: Indian Addresses: The City / Village /	
24.	City / Village / Town	Town will be validated against metadata maintained by FIU and will be available as dropdown.	No
		Non-Indian Addresses: The City / Village / Town will be a free text field and mandatory field will become non- mandatory.	
		Bulk files:	No
		Separate fields are provisioned for Indian and Non-Indian addresses.	
25.	Secondary Address Line1	Address Line1 as part of Secondary Address of Entity	No
26.	Locality	Locality as part of Secondary Address of Entity	No
27.	Country	Country as part of Secondary Address of Entity	No
		Pin Code as part of Secondary Address of Entity	
		Please Note:	
		Portal:	No
28.	Pin Code	Indian Addresses: The Pin-code will be validated against metadata maintained by FIU and will be available as dropdown.	No
		Non-Indian Addresses: The Pin-code will be a free text field.	
		Bulk files:	
		Separate fields are provisioned for Indian and Non-Indian addresses.	



#	Column Name	Description	Mandatory
		State as part of Secondary Address of Entity Please Note:	
		Portal:	
29.	State	Indian Addresses: The State will be validated against metadata maintained by FIU and will be available as dropdown.	No
		Non-Indian Addresses: The State will be a free text field.	
		Bulk files:	
		Separate fields are provisioned for Indian and Non-Indian addresses.	
		District as part of Secondary Address of Entity	
		Please Note:	
		Portal:	
30.	District	Indian Addresses: The district will be validated against metadata maintained by FIU and will be available as dropdown.	No
		Non-Indian Addresses: The district will be a free text field.	
		Bulk files:	
		Separate fields are provisioned for Indian and Non-Indian addresses.	
		City / Village / Town as part of Individual's Address	
		Please Note:	
31.	City / Village / Town	Portal:	No
		Indian Addresses: The City / Village / Town will be validated against metadata maintained by FIU and will be available as dropdown.	



#	Column Name	Description	Mandatory
		Non-Indian Addresses: The City / Village / Town will be a free text field	
		Bulk files:	
		Separate fields are provisioned for Indian and Non-Indian addresses.	
32.	Mobile Number	Mobile number of the individual	No

## 2.17.1.4 KYC Profile – Non-Individual Non-Customers (KCS2)

This table provides the format for reporting the KYC profile of non-individuals who are not the customers of the RE.

#	Column Name	Description	Mandatory
1.	Full Name	Full legal name of the Entity	Yes
2.	Company ID Type	Dropdown of Company ID Type (CIN/ FCRN/ LLPIN/ FLLPIN)	Yes, If Company ID Number is entered
3.	Company ID Number	Unique Company Identification number of the entity	No
4.	GSTIN	GSTIN of the entity	No
5.	PAN	PAN of the account holder	No
6.	Declaration (If PAN is not available)	Declaration to be provided by RE if PAN of the Entity is not available	Yes, If PAN is not available
7.	PEKRN	PAN Exempt Investor Category Number of the Entity	No
8.	Registered Address Line1	Address Line1 as part of Registered Address of Entity	No
9.	Locality	Locality as part of Registered Address of Entity	No
10.	Country	Country as part of Registered Address of Entity	No
11.	Pin Code	Pin Code as part of Registered Address of Entity	No

### Table 186: KYC profile - Non-Individual Non-Customers (KCS2)



#	Column Name	Description	Mandatory
		Please Note:	
		Portal:	
		Indian Addresses: The Pin-code will be validated against metadata maintained by FIU and will be available as dropdown.	
		Non-Indian Addresses: The Pin-code will be a free text field.	
		Bulk files:	
		Separate fields are provisioned for Indian and Non-Indian addresses.	
		State as part of Registered Address of Entity	
		Please Note:	
		Portal:	
12.	State	Indian Addresses: The State will be validated against metadata maintained by FIU and will be available as dropdown.	No
		Non-Indian Addresses: The State will be a free text field.	
		Bulk files:	
		Separate fields are provisioned for Indian and Non-Indian addresses.	
		District as part of Registered Address of Entity	
		Please Note:	
		Portal:	
13.	District	Indian Addresses: The district will be validated against metadata maintained by FIU and will be available as dropdown.	No
		Non-Indian Addresses: The district will be a free text field.	



#	Column Name	Description	Mandatory
		Bulk files:	
		Separate fields are provisioned for Indian and Non-Indian addresses.	
		City / Village / Town as part of Registered Address of Entity	
		Please Note:	
		Portal:	
14.	City / Village / Town	Indian Addresses: The City / Village / Town will be validated against metadata maintained by FIU and will be available as dropdown.	No
		Non-Indian Addresses: The City / Village / Town will be a free text field	
		Bulk files:	
		Separate fields are provisioned for Indian and Non-Indian addresses.	
15.	Secondary Address Line1	Address Line1 as part of Secondary Address of Entity	No
16.	Locality	Locality as part of Secondary Address of Entity	No
17.	Country	Country as part of Secondary Address of Entity	No
		Pin Code as part of Secondary Address of Entity	
		Please Note:	
		Portal:	
18.	Pin Code	Indian Addresses: The Pin-code will be validated against metadata maintained by FIU and will be available as dropdown.	No
		Non-Indian Addresses: The Pin-code will be a free text field.	
		Bulk files:	



#	Column Name	Description	Mandatory
		Separate fields are provisioned for Indian and Non-Indian addresses.	
		State as part of Secondary Address of Entity	
		Please Note:	No
		Portal:	
19.	State	Indian Addresses: The State will be validated against metadata maintained by FIU and will be available as dropdown.	No
		Non-Indian Addresses: The State will be a free text field.	
		Bulk files:	
		Separate fields are provisioned for Indian and Non-Indian addresses.	
		District as part of Secondary Address of Entity	
		Please Note:	
		Portal:	
20.	District	Indian Addresses: The district will be validated against metadata maintained by FIU and will be available as dropdown.	No
		Non-Indian Addresses: The district will be a free text field.	
		Bulk files:	
		Separate fields are provisioned for Indian and Non-Indian addresses.	
		City / Village / Town as part of Entity Address	
21.	City / Village / Town	Please Note:	No
		Portal:	
		Indian Addresses: The City / Village / Town will be validated against metadata	



#	Column Name	Description	Mandatory
		maintained by FIU and will be available as dropdown.	
		<b>Non-Indian Addresses:</b> The City / Village / Town will be a free text field	
		Bulk files:	
		Separate fields are provisioned for Indian and Non-Indian addresses.	
22.	Mobile Number	Mobile number of the account holder (Option available to add multiple values)	No

# 2.17.2 Transaction Formats

# 2.17.2.1 Suspicious Virtual Digital Assets Service Provider Transaction (TS14)

This table provides the format for reporting the suspicious transaction.

Table 187: Suspicious Virtual Digital Assets Service Provider Transaction (TS	14)
---	-----

#	Column Name	Description	Mandatory
1.	Relationship Flag	Sender/Receiver	Yes
2.	Date	Date of the transaction	Yes
3.	Time	Time of the transaction	No
4.	Transaction ID	Unique Transaction ID	Yes
5.	Transaction Amount	Amount of the transaction	Yes
6.	Transaction Type	<ul> <li>Type of the transaction</li> <li>Exchange with fiat currency – purchase</li> <li>Exchange with fiat currency – sale</li> <li>Exchange between Virtual Asset</li> <li>Transfer of asset</li> <li>Safekeeping of asset</li> <li>Participation / Provision of services</li> </ul>	Yes
7.	Digital Asset Type	Type of the Digital Asset	Yes
8.	Digital Asset Quantity	Quantity of the Digital Asset	Yes



#	Column Name	Description	Mandatory
9.	Digital Asset Transaction Rate in Fiat Currency	Transaction Rate of Digital Asset in Fiat Currency	Yes
10.	Fiat Currency	Type of the Fiat Currency	Yes
11.	Transaction value in Fiat Currency	Transaction value in Fiat Currency	<ul> <li>Yes, if Transaction Type is</li> <li>Exchange with fiat currency – purchase</li> <li>Exchange with fiat currency – sale Yes, if Transaction Type is</li> <li>Transfer of asset</li> <li>Safekeeping of asset</li> <li>Participation / Provision of services</li> </ul>
12.	Counterparty Exchange Name	Counterparty Exchange Name	<ul> <li>Yes, if Transaction Type is</li> <li>Exchange between Virtual Asset</li> </ul>
13.	Counterparty Name	Name of the Counterparty	<ul> <li>Yes, if Transaction Type is</li> <li>Exchange between Virtual Asset</li> <li>Transfer of asset</li> </ul>
14.	Counterparty Virtual Asset Quantity	Counterparty Virtual Asset Quantity	<ul> <li>Yes, if Transaction Type</li> <li>is</li> <li>Exchange between</li> <li>Virtual Asset</li> <li>Transfer of asset</li> </ul>
15.	Counterparty Virtual Asset Type/Name	Type of the Digital Asset	<ul> <li>Yes, if Transaction Type</li> <li>is</li> <li>Exchange between</li> <li>Virtual Asset</li> <li>Transfer of asset</li> </ul>

#	Column Name	Description	Mandatory
16.	Customer Name	Customer Name	Yes
17.	Customer Wallet Address	Customer Public Wallet Address	No
18.	Counterparty Public Wallet Address	Counterparty Public Wallet Address	No
19.	Related Bank Account Number	Related Bank Account Number associated with the transaction	No
20.	Related Bank Account IFSC Code	Related Bank Account IFSC associated with the transaction	Yes, if the Related Bank Account Number is provided

# 2.17.3 Grounds of Suspicion (GS1)

Initial Display will show the KYC Profile. All but the last field will be Auto Populated by the system and will be non-editable in the GoS format.

#	Column Name	Description	Mandatory
1.	Name	Name of the entity to be reported	Auto Populated
2.	Address		Auto Populated
3.	PAN (mandatory) PAN to be provided or bank to attest 'not available'	PAN of the entity to be reported.	Auto Populated
4.	Unique ID (CKYC/GSTN/CIN)		Auto Populated
5.	Risk		Auto Populated
6.	Profession/ LOB		Auto Populated
7.	Income (per year)		Auto Populated

## Table 188: Grounds of Suspicion - KYC (GS1)



#	Column Name	Description	Mandatory
8.	Role (Main / associate)	If there are multiple entities mentioned in the STR the PO would identify the main person and the associated persons	To be filled by PO

The second part will display the transactions which were reported. These transactions will be Auto Populated by the system and will be non-editable in the GoS format.

Table 189: Grounds of Suspicion - Transactions (GS1)

Type of Transaction	Total Debit	Total Credit	Transaction Count	Amount (in INR)
Suspicious Transaction				

The third part will display the Account Details of all reported accounts in the following format. These fields will be Auto Populated by the system based on the details entered in Account Details and will be non-editable in the GoS format.

Field		Description	Mandatory
Account num	ber	Reported account Number	Auto Populated
Total debit in last 12 months	Number of transactions	Number of Debit transactions in the 12 months preceding the first reported transaction	Auto Populated
	Amount (in INR)	Total amount of debit transactions in the 12 months preceding the first reported transaction	Auto Populated
Total credit in last 12	Number of transactions	Number of credit transactions in the 12 months preceding the first reported transaction	Auto Populated
months	Amount (in INR)	Total amount of credit transactions in the 12 months preceding the first reported transaction	Auto Populated
Total cash transactions	Number of transactions	Number of cash transactions in the 12 months preceding the first reported transaction	Auto Populated

Table 190: Grounds of Suspicion - Account Details (GS1)



Field		Description	Mandatory
in last 12 months	Deposit Amount (in INR)	Total credit amount in the 12 months preceding the first reported transaction	Auto Populated
	Withdrawal Amount (in INR)	Total debit amount in cash in the 12 months preceding the first reported transaction	Auto Populated

## RE will be required to mention the below details of the fund flow on the reported transactions

### Table 191: Grounds of Suspicion - Fund Flow (GS1)

Field	Description	Mandatory
Source of Funds	Free text field detailing from whom did the concerned entity receive the funds which were reported	Yes
Destination of funds	Free text field detailing to whom did the concerned entity send the funds which were reported	Yes

RE will then be required to add tags to the report depending on suspicions

### Table 192: Grounds of Suspicion - Tagging (GS1)

Field	Description	Mandatory
Suspicion due to	<ul> <li>A choice will need to be made from the 4 main sources of suspicion</li> <li>Proceeds of crime</li> <li>Unusual or complex transactions</li> <li>No economic rationale or bonafide purposes</li> <li>(Suspicion of) financing of terrorism</li> </ul>	Yes
Source of alert	A choice will need to be made from the 10 main sources of STR trigger	Yes
Red Flag Indicator	A choice will need to be made from a list which will be available as a drop down based on source selected above, as per applicable RE category	Yes
Type of suspicion	A choice will need to be made from a high-level dictionary which will be provided, with an option to add a new tag.	Yes

RE will then respond to queries that would be system generated based on the alerts selected above. RE will also add the detailed narration and if available, attachments.

Field	Description	Mandatory
Queries (One or more)	Based on the tags submitted under "Type of suspicion" by the RE, the system would prompt a set of relevant queries for the RE to answer. These queries would help the FIU understand the case better and support the respective LEA.	No
Narration	RE will be required to enter a narration, explaining the RE's point of view, explaining the reasons leading to the suspicion on the entity. This free text will be limited to 20,000 characters and will be expected to have the details of the entity, his suspicious activities and any information which might be relevant to the report	Yes
Attachments	RE will have an option to attach any documents to the report which may help the FIU or the relevant LEA in processing the report. Up to 5 attachments will be allowed to be attached, size of each not exceeding 5MB	Yes

Table 193: Grounds o	f Suspicion: Queries, Attachment	and Narration	(GS1)
1 abic 155. 010 ana 5 0	gaspicion. Queries, rittueinnent	and nanacion	001/